

62<sup>ND</sup> ANNUAL REPORT 2021 - 2022



"Individual Commitment to a Group Effort... that is what makes a Team Work, a Company Work."

- Vince Lombardi



# FINANCIAL SUMMARY 10 Years' Performance

₹ In lakhs

#### **CAPITAL ACCOUNT**

Particulars	2012-13	2013-14	2014-15	2015-16	2016-17	2017-18	2018-19	2019-20	2020-21	2021-22
Share Capital	418	418	418	1,253	1,253	1,253	1,253	1,253	2,505	2,505
Reserves	7,145	8,171	9,672	10,958	12,802	13,709	15,207	14,968	16,559	18,872
Borrowings	52	-	-	211	-	244	439	4,456	1,360	311
Gross Block	2,294	2,387	2,295	3,361	3,364	2,640	6,036	9,510	9,737	9,784
Net Block	1,308	1,233	982	1,850	1,759	2,262	5,502	8,404	7,142	6,152


#### **REVENUE ACCOUNT**

Particulars	2012-13	2013-14	2014-15	2015-16	2016-17	2017-18	2018-19	2019-20	2020-21	2021-22
Total Revenue	24,490	27,055	28,874	32,973	22,454	24,863	32,537	31,117	44,250	49,184
Earnings Before Interest, Tax, Depreciataion and Amortization	1,939	2,733	3,518	4,024	2,960	2,529	3,423	2,698	5,512	5,204
Profit before Tax	1,768	2,548	3,186	3,794	2,759	2,342	3,240	1,916	3,855	3,912
Profit After Tax	1,253	1,759	2,199	2,580	2,005	1,651	2,337	1,431	2,844	3,056
Earnings Per Share (₹)	15.01	21.06	26.00	10.3	8.00	6.59	9.33	5.71	5.67	6.10
Dividend Per Share (₹)	6.00	7.75	7.00	2.50	2.50	2.75	2.75	2.75	1.50	1.75


#### Notes:

- 1) EPS & DPS reported w.e.f. FY 2015-16 is after giving effect to Bonus Issue of Shares in the ratio of 2:1 i.e. 2 Bonus Shares for each Equity Share held.
- 2) EPS & DPS reported w.e.f. FY 2020-21 is after giving effect to Bonus Issue of Shares in the ratio of 1:1 i.e. 1 Bonus Shares for each Equity Share held.
- 3) Figures for the FY 2016-17 and onwards are reported as per Ind AS requirements.
- 4) The Board of Directors of the Company has recommended a final dividend of ₹ 1.75/- per equity share of face value of ₹ 5 /- each (35%), subject to shareholders' approval at the 62<sup>nd</sup> Annual General Meeting.


**Total Revenue** ₹ in Lakhs



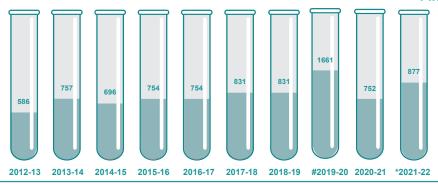
**EBITDA** ₹ in Lakhs



₹ in Lakhs **Reserves** 



**Outflow of Dividend** ₹ in Lakhs



Note - Figures for the FY 2016-17 and onwards are reported as per Ind AS requirements. # This includes Final dividend of F.Y. 2018-19 of ₹ 831 lakhs and Interim dividend of F.Y. 2019-20 of ₹ 831 lakhs. \*The Board of Directors of the Company has recommended a final dividend of ₹ 1.75/- per equity share of face value of ₹ 5 /- each (35%), subject to shareholders' approval at the 62<sup>nd</sup> Annual General Meeting.



# **CONTENTS**

Particulars	Page Nos.
Chairman's Message to the Shareholders	3
Vice Chairman's Message to the Shareholders	4
List of Board of Directors	5
List of Senior Management and Key Managerial Personnel	7
Corporate Information	8
Notice	9
Directors' Report	22
Management Discussion and Analysis	40
Corporate Governance Report	44
Certificate on Corporate Governance	63
Independent Auditor's Report	64
Balance Sheet as on March 31, 2022	74
Statement of Profit and Loss for the year ended on March 31, 2022	75
Cash Flow Statement	76
Notes to Financial Statements	79

# **CHAIRMAN'S SPEECH**

Dear Shareholders,

Our Operational Revenue for the financial year 2021-2022 amounted to Rs. 48,665 lakhs as against Rs. 43,196 lakhs for the previous year, an increase of 12.66 %

Our Profit Before Tax has gone up from Rs. 3,855 lakhs to Rs. 3,912 lakhs for this year.

For the year under review, the Company has recommended a Final Dividend of Rs. 1.75 per share i.e.@ 35% (Rs. 1.50/per share i.e. @ 30% for the previous year) on Equity Shares of face value of Rs. 5/- each of the Company subject to the approval of the shareholders at the Annual General Meeting. The total dividend outgo shall be Rs. 876.96 lakhs as compared to same amount of Rs. 751.68 lakhs during the previous year.

We are happy to share that 11 new products are under development which are Aripiprazole, Fexofenadine Hcl, Vildagliptin, Sulfadiazine, Phenylephrine HCL, Sitagliptin, Sulfasalazine, Clotrimazole Theophylline, Caffine, Doxofylline.

#### Global Bulk Drug market:

Three segments - Branded Prescription drugs, Over-the-Counter (OTC) drugs and Generic Prescription drugs account for a majority of global bulk drug consumption.

The total global bulk drug consumption is expected to reach USD 215 billion by 2023 at a CAGR 6.5% during the forecast period out of which 80% is used for Branded Prescription drugs, 10% for OTC drugs and 10% for Generic Prescription drugs.

#### **Indian Bulk Drug market:**

India is expected to be the 3<sup>rd</sup> largest global markets for Bulk Drugs with a 7.5% increase in market share. There are 1150 bulk drug units producing about 350 important Bulk Drugs. The market analyst forecast the API markets in India to grow at a CAGR of 11% over the period of 2021-2025.

## MAJOR EVENT SINCE THE CLOSE OF THE YEAR

I am glad to point out that the Company has successfully overcome lean patch with the end of the year on 31st March, 2022.

#### Manufacturing

Anuh Pharma Ltd. is well positioned to service its existing and potential markets through its manufacturing operations at Tarapur in Maharashtra.

The Company enjoys cGMP approvals and all the facilities are built and operated according to cGMP (current Good Manufacturing Practices).

The Company is approved by European Directorate for the Quality of Medicines and HealthCare (EDQM) for the products Erythromycin Base, Erythromycin Ethyl Succinate, & Pyrazinamide. The Company has also got approval from WHO PQ Geneva authorities for Pyrazinamide and Sulfadoxine. The Company is also approved by (Comisión Federal para la Protección contra Riesgos Sanitarios) COFEPRIS, Mexico for Erythromycin Stearate, Erythromycin Estolate, Erythromycin Ethyl Succinate. The company has received The United States Food and Drug Administration (USFDA) and CEP for Ambroxol Hydrochloride during 2019-2020.

The Company has also received plant approvals from several MNCs.

#### **Research & Development**

During the month of April 2012 the Company had acquired an existing Research & Development Laboratory in Mahape, Navi Mumbai from a Spanish Company. This Research & Development Laboratory has three sections, i.e. Analytical Development Lab, Chemical Synthesis Lab and a Pilot Plant. Each section is equipped with latest and sophisticated equipments and machineries.

This has helped us in intensifying our Research & Development activity with a view to enlarge our bulk drugs portfolio.

Before I conclude, I would like to record my gratitude to my colleagues on the Board, for their contribution and support during the year. I also wish to acknowledge the support given by the M/s. Sevantilal Kantilal & Co – our Guardian Company.

I would also like to thank all our Shareholders, Auditors and our Banker, HDFC Bank Ltd., for their patronage and support.

Thank you

Jasvantlal G. Shah Chairman

# Vice Chairman's Message to the Shareholders



Mr. Bipin N. Shah

**Vice Chairman** 

Dear Shareholders,

It gives me great pleasure to address you all as we collectively continue to navigate through the challenges posed by the pandemic. I express our gratitude to all those with all your support.

Our Company has been bestowed with the responsibility of providing quality bulk drugs to formulation companies. Despite a challenging economy, during the financial year 2022, the Company recorded satisfactory performance by achieving Revenue and EBITDA

We have successfully performed throughout the year and provided timely service to all our esteemed clients.

As we reel under the effects of the COVID, we still continue to face similar challenges. With tremendous support from staff and workers, we are confident that we will keep the wheels of production rolling.

It is my great pleasure to present to you our Company's 62<sup>nd</sup> Annual Report in a nutshell.

Our Operational Revenue for the financial year 2021-2022 amounted to Rs. 48,665 lakhs as against Rs. 43,196 lakhs for the previous year, an increase of 12.66 %.

Our Profit Before Tax has gone up from Rs. 3,855 lakhs to Rs. 3,912 lakhs for this year.

Our profit before tax as compared to last year has increased by 1.48 % from Rs. 3,855 lakhs to Rs. 3,912 lakhs and profit after tax has increased by 7.47 % from Rs. 2,844 lakhs to Rs. 3,056 lakhs.

We could achieve above good results in spite of huge depreciation of Rs. 1,196 lakhs for the financial year 2021-2022.

#### **EXPANSION PROJECT:**

Our "New Expansion project" is fully operational and due to this increased capacity, we hope to continuously achieve higher topline and bottom-line.

We continue to allocate total resources towards building the API and Bulk Drugs segment. Our R&D facility at Navi Mumbai works relentlessly on the development of newer and better pharmaceutical raw materials.

#### TRANSFORMATION:

In order to generate long term sustainable value for shareholders, businesses need to continuously involve and transform themselves to build a strong foundation for future growth.

At Anuh Pharma, we have decided on a transformational journey to ensure that the Company is aligned in tune with the times.

With warm regards,

Mr. Bipin N. Shah Vice Chairman Anuh Pharma Ltd.

# **Board of Directors**



Mr. Jasvantlal G. Shah Chairman



Mr. Bipin N. Shah Vice Chairman



Mr. Lalitkumar P. Shah Director



Mr. Bharat N. Shah Director



Mr. Arun L. Todarwal
Director



Dr. (Ms.) Mita C. Dixit
Director

# **Board of Directors**



Mr. Harmanbhai T. Patel
Director



Mr. Sandeep M. Joshi Director



Mr. Samir J. Shah Director



Mr. Ketan L. Shah Director



Mr. Ritesh B. Shah Joint Managing Director



Mr. Vivek B. Shah Joint Managing Director

# **Senior Management & Key Managerial Personnel**



Mr. Rajendrakumar C. Kotadia Vice President - Marketing



**Dr. Rajiv P. Sutar** Vice President - Technical



Mr. Darshan D. Rampariya Chief Financial Officer



Mr. Sanjay V. Barhate Vice President - Quality



**Mr. Tejas S. Patel** General Manager - QA



Mr. Gaurav S. Shah Head Anti Malarials



**Mr. Surendra U. Rai** Assistant General Manager - QC



**Mr. Ketan N. Shah** Senior Marketing Executive



**Mr. Bharat Gangani** Company Secretary



**Mr. Kaushal H. Shroff** Senior Marketing Executive



Mr. Nilesh S. Mohare Assistant General Manager - QA



**Mr. Monil R. Shah**Marketing & Business
Development Executive



Mr. Bhavesh S. Mudaliar Assistant General Manager - Production



Mr. Babu K. Moghaveera Assistant General Manager - Technical



### ANUH PHARMA LTD.

CIN: L24230MH1960PLC011586

## Sixty-Second Annual Report of the Board of Directors with the Audited Statement of Accounts for the year ended March 31, 2022

**Board of Directors** : Mr. Jasvantlal Shah Chairman - Independent Director (DIN: 00372600)

> Mr. Bipin Shah Vice Chairman (DIN: 00083244) Mr. Ritesh Shah Joint Managing Director (DIN: 02496729) Mr. Vivek Shah Joint Managing Director (DIN: 02878724) Mr. Lalitkumar Shah Director (DIN: 00396345) Mr. Bharat Shah Director (DIN: 00083354) Mr. Arun Todarwal Independent Director (DIN: 00020916) Mr. Sandeep Joshi Independent Director (DIN: 00516409) Mr. Harmanbhai Patel Independent Director (DIN: 07342390) Dr. (Ms.) Mita Dixit Independent Director (DIN: 08198165) Mr. Samir Shah Director (DIN: 00157396) Mr. Ketan Shah Director (DIN: 00083326)

**Chief Financial Officer** : Mr. Darshan Rampariya

Company Secretary & Compliance : Mr. Bharat Gangani

Officer

**Auditors** : M/s. Jayantilal Thakkar & Co.

Chartered Accountants,

(Firm Registration No. 104133W)

**Bankers** : HDFC Bank Ltd.

: Bigshare Services Private Limited **Registrars and Transfer Agents** 

Office No S6-2, 6th Floor, Pinnacle Business Park, Next to Ahura Centre, Mahakali Caves Road,

Andheri (East) Mumbai - 400093

Tel: +91-22-62638200; Fax: +91-22-62638299 Email: investor@bigshareonline.com Web: www.bigshareonline.com

**Registered Office** : 3-A, Shivsagar Estate,

> North Wing, Dr. Annie Besant Road, Worli, Mumbai - 400018 Tel: +91-22-6622 7575 Fax: +91-22-6622 7600 Email: anuh@sk1932.com Web: www.anuhpharma.com

: E-17/3, 17/4 & E-18 **Factory** 

MIDC, Tarapur, Boisar, Dist. Palghar - 401506 Tel: +91-7410055574/75

R & D Division : A-514, TTC Industrial Area,

MIDC, Mahape, Navi Mumbai - 400701 Tel: +91-22-4119 3333 Fax: +91-22-4119 3300

Email: research@anuhpharma.com

Web: www.aplrnd.com

# **NOTICE**

SIXTY-SECOND (62<sup>ND</sup>) ANNUAL GENERAL MEETING of the Members of ANUH PHARMA LIMITED ("the Company") will be held on Friday, 5<sup>th</sup> August, 2022 at 4.30 PM through Video Conferencing ("VC") / Other Audio Visual Means ("OAVM") to transact the following business:

#### **ORDINARY BUSINESS:**

- To receive, consider and adopt the Audited Financial Statements of the Company for the Financial Year ended March 31, 2022, including Audited Balance Sheet as on March 31, 2022 and the Statement of Profit & Loss for the year ended on that date together with the Reports of the Board of Directors and Auditors thereon for the said year.
- 2. To declare a Final Dividend of Rs. 1.75/- per Equity Share of the Company for the Financial Year 2021-22.
- 3. To appoint a Director in place of Mr. Bharat N. Shah (DIN: 00083354) who retires by rotation and, being eligible offers himself for re-appointment.
- 4. To re-appoint the Statutory Auditors of the Company for the second term

To consider and if thought fit, to pass, with or without modification(s), the following resolution as an **Ordinary Resolution**:

"RESOLVED THAT pursuant to the provisions of sections 139, 142 and other applicable provisions, if any, of the Companies Act, 2013 read with the Companies (Audit and Auditors) Rules, 2014 (including any statutory modification(s) or re-enactment(s) thereof, for the time being in force), based on recommendation of Audit Committee and the Board, M/s Jayantilal Thakkar & Co., Chartered Accountants (Firm Registration Number: 104133W) be and is hereby re-appointed as the statutory auditors of the Company for the second term, to hold office for a period of five consecutive years commencing from the conclusion of the 62<sup>nd</sup> Annual General Meeting till the conclusion of the 67<sup>th</sup> Annual General Meeting i.e. from F.Y. 2022-23 to F.Y. 2026-27 at the ensuring Annual General Meeting, on such remuneration that may be determined by the Board of Directors of the Company in consultation with the auditors.

**RESOLVED FURTHER THAT** Mr. Bipin Shah, Vice Chairman (DIN: 00083244), Mr. Ritesh Shah (DIN: 02496729), Mr. Vivek Shah (DIN: 02878724), Joint Managing Directors, Mr. Bharat Shah (DIN: 00083354), Mr. Ketan Shah (DIN: 00083326) Directors or Company Secretary of the Company be and is hereby severally authorized to take all such necessary steps and actions and authorized to do all the necessary formalities and to sign and submit the necessary papers and forms with required authorities including E-Form with Registrar of Companies to give effect to this resolution."

#### **SPECIAL BUSINESS:**

5. Ratification of remuneration of Ankit Kishor Chande, as Cost Auditor for the financial year 2022-23

To consider and, if thought fit, to pass, with or without modification(s), the following resolution as an **Ordinary Resolution**:

"RESOLVED THAT pursuant to the provisions of Section 148 and other applicable provisions, if any, of the Companies Act, 2013 read with the Companies (Audit and Auditors) Rules, 2014 (including any statutory modification(s) or re-enactment(s) thereof, for the time being in force), the remuneration of Rs. 1,20,000/- plus applicable tax and reimbursement of the out of pocket expenses, if any, payable to Mr. Ankit Kishor Chande, Cost Accountant, (Certificate of Practice No. 34051) being a Cost Auditor, to conduct the audit of the Cost Accounting records related to Bulk Drugs of the Company for the Financial Year 2022-23, be and is hereby ratified.

**RESOLVED FURTHER THAT** Mr. Bipin Shah, Vice Chairman (DIN: 00083244), Mr. Ritesh Shah (DIN: 02496729), Mr. Vivek Shah (DIN: 02878724), Joint Managing Directors, Mr. Bharat Shah (DIN: 00083354), Mr. Ketan Shah (DIN: 00083326) Directors and the Company Secretary of the Company be and is hereby severally authorized to take all such necessary steps and actions and authorized to do all the necessary formalities and to sign and submit the necessary papers and forms with required authorities including E-Form with Registrar of Companies to give effect to this resolution."



6. To consider and approve requests received for Reclassification from Mrs. Riddhi Kalapi Shah, Mrs. Bijal Kaushal Shroff, Mrs. Amisha Dipen Kocha & Mrs. Urmila Kirtilal Shah to be reclassified from the Promoter group category to the Public category of shareholders of the Company

To consider and, if thought fit, to pass, with or without modification(s), the following resolution as an **Ordinary Resolution**:

"RESOLVED THAT in accordance with the provisions of Regulation 31A(3)(a)(iii) of the Securities and Exchange Board of India (Listing Obligations and Disclosure Requirements) Regulations, 2015, as amended, and subject to necessary approvals from the Stock Exchange (or such other authorities as may be empowered in this regard, if any) where the equity shares of the Company are listed, namely, BSE Limited and / or such other approval, if any, as may be required in this regard, approval of the Members of the Company be and is hereby accorded to re-classify Mrs. Riddhi Kalapi Shah, Mrs. Bijal Kaushal Shroff, Mrs. Amisha Dipen Kocha and Mrs. Urmila Kirtilal Shah, members of Promoter and Promoter Group of the Company from the 'Promoter and Promoter Group' category to the 'Public' category in accordance with Regulation 31A of the Securities and Exchange Board of India (Listing Obligations and Disclosure Requirements) Regulations, 2015.

**RESOLVED FURTHER THAT** on approval of the Stock Exchange (or such other authorities as may be empowered in this regard, if any), the Company shall effect such reclassification in the Statement of Shareholding Pattern from immediate succeeding quarter under Regulation 31 of the Securities and Exchange Board of India (Listing Obligations and Disclosure Requirements) Regulations, 2015 as amended and they shall ensure necessary compliance under the Securities and Exchange Board of India (Substantial Acquisition of Shares and Takeovers) Regulations, 2011, or other Securities and Exchange Board of India Regulations, as may be applicable;

**RESOLVED FURTHER THAT** for the purpose of giving effect to the said resolution, Mr. Bipin N. Shah, Vice Chairman or Mr. Ritesh B. Shah, or Mr. Vivek B. Shah, Joint Managing Directors, Mr. Bharat N. Shah or Mr. Ketan L. Shah, Director or Company Secretary of the Company be and are hereby authorised severally to take all such actions and to do all such acts, deeds, matters and things as it may in its absolute discretion deem necessary, proper or desirable and to settle any questions or difficulties or doubt that may arise in this regard.

For and on behalf of the Board of Directors

Sd/-**Bharat Gangani** Company Secretary & Compliance Officer

#### **Registered Office:**

CIN: L24230MH1960PLC011586 3-A, Shiv Sagar Estate, North Wing, Dr. Annie Besant Road, Worli, Mumbai - 400 018 Tel: +91-22 6622 7575; Fax: +91-22 6622 7600

Email: anuh@sk1932.com; Web: www.anuhpharma.com;

Place: Mumbai Date: May 14, 2022

#### **NOTES:**

- The Register of Members and Share Transfer Book of the Company shall remain closed on Friday, August 05, 2022 for the purpose of payment of Final Dividend and 62<sup>nd</sup> Annual General Meeting of the Company.
- 2. In view of the continuing COVID-19 pandemic and restrictions imposed on the movement of people, the Ministry of Corporate Affairs (MCA) vide its Circular dated May 05, 2022, January 13, 2021, May 05 2020 read with Circulars dated April 08, 2020 and April 13, 2020 (collectively referred to as MCA Circulars) and Securities and Exchange Board of India (SEBI) vide its Circular No. SEBI/HO/CFD/CMD2/CIR/P/2021/11 dated January 15, 2021 regarding relaxation from compliance with certain provisions of the SEBI (Listing Obligations and Disclosure Requirements) Regulations, 2015 due to the CoVID-19 pandemic and SEBI/HO/CFD/CMD1/CIR/P/2020/79 dated May 12, 2020 have permitted the holding of

the Annual General Meeting (AGM) through Video Conference/ Other Audio Visual Means, without the physical presence of the Members at a common venue.

- 3. The venue of the AGM shall be deemed to be the registered office of the Company at 3A, Shivsagar Estate, North Wing, Dr. Annie Besant Road, Worli, Mumbai 400018.
- 4. Pursuant to the provisions of the Companies Act, 2013 and SEBI (Listing Obligations and Disclosure Requirements) Regulations, 2015 read with the Circulars issued by MCA and SEBI, 62<sup>nd</sup> AGM of the Company shall be conducted through VC/OAVM. **Central Depository Services (India) Limited (CDSL)** will be providing facility for remote e-voting, participation in the AGM through VC / OAVM and e-voting during the AGM.
- 5. As the AGM shall be conducted through VC/ OAVM, the facility for appointment of Proxy by the Members is not available and hence, Proxy Form, Attendance Slip and Route Map are not annexed to this Notice.
- Shareholders attending the AGM through VC/OAVM shall be reckoned for the purpose of quorum for the AGM as per Section 103 of the Companies Act, 2013 (Act)
- 7. Corporate members intending to authorize their representatives to participate and vote at the meeting are requested to mail to <a href="mailto:aplscs@sk1932.com">aplscs@sk1932.com</a> or <a href="mailto:aplscs@sk1932.com">anuh@sk1932.com</a>, a scanned copy (PDF format) of the Board Resolution authorizing their representatives to attend and vote at the AGM.
- 8. Shareholder holding shares in physical mode and who have not updated their email addresses with the Company are requested to update their email addresses by writing to the Company's Registrar and Share Transfer Agent, Bigshare Services Private Limited (Bigshare) at <a href="mailto:investor@bigshareonline.com">investor@bigshareonline.com</a>. Members are requested to submit request letter mentioning the Folio No. and Name of Shareholder along with scanned copy of the Share Certificate (front and back) and self-attested copy of PAN card for updation of email address. Members holding shares in dematerialized mode are requested to register / update their email addresses with their Depository Participants.
- 9. The Shareholders who have not registered their email ID with the Company can access the Annual Report on the website of the Company <u>www.anuhpharma.com</u> and website of the stock exchange i.e. BSE Limited <u>www.bseindia.com</u>. Shareholder who would like to obtain pdf copy on their email ID may write an email to <u>anuh@sk1932.com/aplscs@sk1932.com</u>. Pursuant to the Circulars mentioned above, the Company has not printed the Annual Reports and hence no hard copies of the Annual Report will be provided.
- 10. Members may note that the Income-tax Act, 1961, ("the IT Act") as amended by the Finance Act, 2020, mandates that dividends paid or distributed by a company after April 01, 2020 shall be taxable in the hands of members. The Company shall therefore be required to deduct tax at source ("TDS") at the time of making the payment of final dividend. In order to enable us to determine the appropriate TDS rate as applicable, members are requested to submit relevant documents, as specified in the below paragraphs, in accordance with the provisions of the IT Act.

For Resident shareholders, taxes shall be deducted at source under section 194 of the Act, as follows:

Valid PAN of shareholder available with the Company	10% or as notified by the Government of India
Shareholders without PAN/invalid PAN with the Company*	20% or as notified by the Government of India
Shareholder who has not filed returns of tax for FY 19 and 20	
before the due date and aggregate of tax deducted at source	
is Rs. 50,000 or more in each of these two years	

- \* Individual shareholder need to ensure that his/her PAN is linked with Aadhar number, on or before June 30, 2021; else his/her PAN is invalid.
- \*\* TDS rate is applicable for dividend paid on or after July 1, 2021.

However, no tax shall be deducted on the dividend payable to a resident individual shareholder if the total dividend to be received by them during the financial year 2021-22 does not exceed Rs. 5,000/- and also in cases where shareholder

provides form 15G (applicable to any person other than HUF or a Company or a firm)/form 15H (applicable to an individual who is 60 years and older) subject to conditions specified in the Act. Shareholders may also submit any other document as prescribed under the Act to claim a lower/nil withholding tax. PAN is mandatory for shareholders providing form 15G/form 15H or any other documents as mentioned above. The formats of form 15G/form 15H are also available on the website of our registrar and transfer agent (RTA) Bigshare Services Private Limited at <a href="https://www.bigshareonline.com">www.bigshareonline.com</a>.

For non-resident shareholders, taxes are required to be withheld in accordance with the provisions of Section 195 and other applicable sections of the IT Act, at the rates in force. The withholding tax shall be at the rate of 20% (plus applicable surcharge and cess) or as notified by the Government of India on the amount of dividend payable. However, as per Section 90 of the IT Act, non-resident shareholders have the option to be governed by the provisions of the Double Tax Avoidance Agreement ("DTAA"), read with Multilateral Instrument ("MLI") between India and the country of tax residence of the member, if they are more beneficial to them. For this purpose, i.e. to avail the benefits under the DTAA read with MLI, non-resident shareholders will have to provide the following:

- (i) Copy of the PAN card allotted by the Indian income tax authorities duly attested by the member or details as prescribed under rule 37BC of Income-tax Rules, 1962
- (ii) Copy of Tax Residency Certificate for fiscal 2022 obtained from the revenue authorities of the country of tax residence, duly attested by member
- (iii) Self-declaration in Form 10F
- (iv) Self-declaration by the member of having no permanent establishment in India in accordance with the applicable tax treaty
- (v) Self-declaration of beneficial ownership by the non-resident shareholder
- (vi) Any other documents as prescribed under the IT Act for lower withholding of taxes if applicable, duly attested by the member.

In case of Foreign Institutional Investors / Foreign Portfolio Investors, tax will be deducted under Section 196D of the IT Act @ 20% (plus applicable surcharge and cess) or the rate provided in relevant DTAA, read with MLI, whichever is more beneficial, subject to the submission of the above documents on or before August 04, 2022. Members are requested to visit <a href="www.anuhpharma.com">www.anuhpharma.com</a> for more instructions and information on this subject. No communication would be accepted from members after August 04, 2022 regarding tax withholding matters. Shareholders may write to <a href="maintenance-investor@bigshareonline.com">investor@bigshareonline.com</a> for any clarifications on this subject.

The aforementioned documents are required to be sent to the Bigshare:

M/s Bigshare Services Pvt. Ltd. Unit: Anuh Pharma Ltd. Office No S6-2, 6 <sup>th</sup> Floor, Pinnacle Business Park, Next to Ahura Centre, Mahakali Caves Road, Andheri (East) Mumbai – 400093 Tel : +91-22-62638200; Fax: +91-22-62638299
Email: investor@bigshareonline.com

#### 11. PROCEDURE FOR REMOTE E-VOTING AND E-VOTING DURING THE AGM:

(i) In compliance with the provisions of Section 108 of the Companies Act, 2013 read with Rule 20 of the Companies (Management and Administration) Rules, 2014 (as amended) and Regulation 44 of SEBI (Listing Obligations & Disclosure Requirements) Regulations 2015 (as amended), and MCA Circulars dated April 08, 2020, April 13, 2020, May 05, 2020 and January 13, 2021, May 05, 2022, the Company is pleased to provide facility of remote e-voting to its Members in respect of the business to be transacted at the AGM. The Company has engaged the services of

Central Depository Services (India) Limited (CDSL) to provide the system of remote e-voting as well as the e-voting system on the date of the AGM.

- (ii) The Members can join the EGM/AGM in the VC/OAVM mode 15 minutes before and after the scheduled time of the commencement of the Meeting by following the procedure mentioned in the Notice. The Shareholder may note that the facility of participation at the AGM through VC/OAVM will be made available to at least 1000 members on first come first served basis. This will not include large Shareholders (Shareholders holding 2% or more shareholding), Promoters, Institutional Investors, Directors, Key Managerial Personnel, the Chairpersons of the Audit Committee, Nomination and Remuneration Committee and Stakeholders Relationship Committee, Auditors etc. who are allowed to attend the AGM without restriction on account of first come first served basis.
- (iii) The attendance of the Members attending the AGM through VC/OAVM will be counted for the purpose of ascertaining the quorum under Section 103 of the Companies Act, 2013.
- (iv) The shareholder who is a Member as on the cut-off date shall only be entitled for availing the Remote e-voting facility or vote, as the case may be, in the Annual General Meeting.
- (v) The shareholder who is not a Member as on the cutoff date should treat this Notice for information purposes only.
- (vi) The procedure for e-Voting on the day of the AGM is same as the instructions mentioned above for Remote e-voting

#### 12. THE DETAILED INTRUCTIONS FOR SHAREHOLDERS FOR REMOTE E-VOTING ARE AS UNDER:

- **Step 1:** Access through Depositories CDSL/NSDL e-Voting system in case of individual shareholders holding shares in demat mode.
- **Step 2:** Access through CDSL e-Voting system in case of shareholders holding shares in physical mode and non-individual shareholders in demat mode.
- (i) The voting period begins on Tuesday, August 02, 2022 at 09.00 AM IST and ends on Thursday, August 04, 2022 at 05.00 PM IST. During this period shareholders' of the Company, holding shares either in physical form or in dematerialized form, as on the cut-off date of Friday, July 29, 2022 may cast their vote electronically. The e-voting module shall be disabled by CDSL for voting thereafter.
- (ii) Shareholders who have already voted prior to the meeting date would not be entitled to vote at the meeting venue.
- (iii) Pursuant to SEBI Circular No. **SEBI/HO/CFD/CMD/CIR/P/2020/242 dated 09.12.2020**, under Regulation 44 of Securities and Exchange Board of India (Listing Obligations and Disclosure Requirements) Regulations, 2015, listed entities are required to provide remote e-voting facility to its shareholders, in respect of all shareholders' resolutions. However, it has been observed that the participation by the public non-institutional shareholder's/retail shareholders is at a negligible level.

Currently, there are multiple e-voting service providers (ESPs) providing e-voting facility to listed entities in India. This necessitates registration on various ESPs and maintenance of multiple user IDs and passwords by the shareholders.

In order to increase the efficiency of the voting process, pursuant to a public consultation, it has been decided to enable e-voting to all the demat account holders, by way of a single login credential, through their demat accounts/ websites of Depositories/ Depository Participants. Demat account holders would be able to cast their vote without having to register again with the ESPs, thereby, not only facilitating seamless authentication but also enhancing ease and convenience of participating in e-voting process.

(iv) In terms of **abovesaid circular** on e-Voting facility provided by Listed Companies, Individual shareholders holding securities in demat mode are allowed to vote through their demat account maintained with Depositories and Depository Participants. Shareholders are advised to update their mobile number and email ld in their demat accounts in order to access e-Voting facility.



Pursuant to abovesaid SEBI Circular, Login method for e-Voting and joining virtual meetings for Individual shareholders holding securities in Demat mode is given below:

Type of shareholders	Login Method
Individual Shareholders holding securities in Demat mode with CDSL Depository	1) Users of who have opted for CDSL's Easi / Easiest facility, can login through their existing user id and password. Option will be made available to reach e-Voting page without any further authentication. The URLs for users to login to Easi / Easiest are <a href="https://web.cdslindia.com/myeasi/home/login">https://web.cdslindia.com/myeasi/home/login</a> or <a href="https://web.cdslindia.com/myeasi/home/login">www.cdslindia.com</a> and click on Login icon and select New System Myeasi.
	After successful login the Easi / Easiest user will be able to see the e-Voting option for eligible companies where the evoting is in progress as per the information provided by company. On clicking the e-voting option, the user will be able to see e-Voting page of the e-Voting service provider for casting your vote during the remote e-Voting period or joining virtual meeting & voting during the meeting. Additionally, there is also links provided to access the system of all e-Voting Service Providers i.e. CDSL/NSDL/KARVY/LINKINTIME, so that the user can visit the e-Voting service providers' website directly.
	If the user is not registered for Easi/Easiest, option to register is available at <a href="https://web.cdslindia.com/myeasi./Registration/EasiRegistration">https://web.cdslindia.com/myeasi./Registration/EasiRegistration</a>
	4) Alternatively, the user can directly access e-Voting page by providing Demat Account Number and PAN No. from an e-voting link available on <a href="www.cdslindia.com">www.cdslindia.com</a> home page or click on <a href="https://evoting.cdslindia.com/Evoting/EvotingLogin">https://evoting.cdslindia.com/Evoting/EvotingLogin</a> . The system will authenticate the user by sending OTP on registered Mobile & Email as recorded in the Demat Account. After successful authentication, user will be able to see the e-Voting option where the evoting is in progress and also able to directly access the system of all e-Voting Service Providers.
Individual Shareholders holding securities in demat mode with NSDL	1) If you are already registered for NSDL IDeAS facility, please visit the e-Services website of NSDL. Open web browser by typing the following URL: <a href="https://eservices.nsdl.com">https://eservices.nsdl.com</a> either on a Personal Computer or on a mobile. Once the home page of e-Services is launched, click on the "Beneficial Owner" icon under "Login" which is available under 'IDeAS' section. A new screen will open. You will have to enter your User ID and Password. After successful authentication, you will be able to see e-Voting services. Click on "Access to e-Voting" under e-Voting services and you will be able to see e-Voting page. Click on company name or e-Voting service provider name and you will be re-directed to e-Voting service provider website for casting your vote during the remote e-Voting period or joining virtual meeting & voting during the meeting.
	<ol> <li>If the user is not registered for IDeAS e-Services, option to register is available at <a href="https://eservices.nsdl.com">https://eservices.nsdl.com</a>. Select "Register Online for IDeAS "Portal or click at <a href="https://eservices.nsdl.com/SecureWeb/IdeasDirectReg.jsp">https://eservices.nsdl.com/SecureWeb/IdeasDirectReg.jsp</a></li> </ol>
	3) Visit the e-Voting website of NSDL. Open web browser by typing the following URL: <a href="https://www.evoting.nsdl.com/">https://www.evoting.nsdl.com/</a> either on a Personal Computer or on a mobile. Once the home page of e-Voting system is launched, click on the icon "Login" which is available under 'Shareholder/Member' section. A new screen will open. You will have to enter your User ID (i.e. your sixteen digit demat account number hold with NSDL), Password/OTP and a Verification Code as shown on the screen. After successful authentication, you will be redirected to NSDL Depository site wherein you can see e-Voting page. Click on company name or e-Voting service provider name and you will be redirected to e-Voting service provider website for casting your vote during the remote e-Voting period or joining virtual meeting & voting during the meeting

Type of shareholders	Login Method
Individual Shareholders (holding securities in demat mode) login through their Depository Participants	You can also login using the login credentials of your demat account through your Depository Participant registered with NSDL/CDSL for e-Voting facility. After successful login, you will be able to see e-Voting option. Once you click on e-Voting option, you will be redirected to NSDL/CDSL Depository site after successful authentication, wherein you can see e-Voting feature. Click on company name or e-Voting service provider name and you will be redirected to e-Voting service provider's website for casting your vote during the remote e-Voting period or joining virtual meeting & voting during the meeting.

Important note: Members who are unable to retrieve User ID/ Password are advised to use Forget User ID and Forget Password option available at abovementioned website.

Helpdesk for Individual Shareholders holding securities in demat mode for any technical issues related to login through Depository i.e. CDSL and NSDL

Login type	Helpdesk details
Individual Shareholders holding	Members facing any technical issue in login can contact CDSL helpdesk by sending a
securities in Demat mode with	request at helpdesk.evoting@cdslindia.com or contact at toll free no. 1800225533.
CDSL	
Individual Shareholders holding	Members facing any technical issue in login can contact NSDL helpdesk by sending a
securities in Demat mode with	request at evoting@nsdl.co.in or call at toll free no.: 1800 1020 990 and 1800 22 44 30
NSDL	

- (v) Login method for e-Voting and joining virtual meeting for shareholders other than individual shareholders & physical shareholders.
  - 1) The shareholders should log on to the e-voting website www.evotingindia.com.
  - 2) Click on "Shareholders" module.
  - 3) Now enter your User ID
    - a. For CDSL: 16 digits beneficiary ID,
    - b. For NSDL: 8 Character DP ID followed by 8 Digits Client ID,
    - c. Shareholders holding shares in Physical Form should enter Folio Number registered with the Company.
  - 4) Next enter the Image Verification as displayed and Click on Login.
  - 5) If you are holding shares in demat form and had logged on to <a href="https://www.evotingindia.com">www.evotingindia.com</a> and voted on an earlier e-voting of any company, then your existing password is to be used.
  - 6) If you are a first-time user follow the steps given below:

	For Shareholders holding shares in Demat Form other than individual and Physical Form
PAN	Enter your 10-digit alpha-numeric *PAN issued by Income Tax Department (Applicable for both demat shareholders as well as physical shareholders)
	Shareholders who have not updated their PAN with the Company/Depository Participant are requested to use the sequence number sent by Company/RTA or contact Company/RTA.
Dividend Bank Details <b>OR</b> Date of Birth (DOB)	Enter the Dividend Bank Details or Date of Birth (in dd/mm/yyyy format) as recorded in your demat account or in the company records in order to login.
	If both the details are not recorded with the depository or company, please enter the member id / folio number in the Dividend Bank details field.



- (vi) After entering these details appropriately, click on "SUBMIT" tab.
- (vii) Shareholders holding shares in physical form will then directly reach the Company selection screen. However, shareholders holding shares in demat form will now reach 'Password Creation' menu wherein they are required to mandatorily enter their login password in the new password field. Kindly note that this password is to be also used by the demat holders for voting for resolutions of any other company on which they are eligible to vote, provided that company opts for e-voting through CDSL platform. It is strongly recommended not to share your password with any other person and take utmost care to keep your password confidential.
- (viii) For shareholders holding shares in physical form, the details can be used only for e-voting on the resolutions contained in this Notice.
- (ix) Click on the EVSN for the relevant Anuh Pharma Ltd. on which you choose to vote.
- (x) On the voting page, you will see "RESOLUTION DESCRIPTION" and against the same the option "YES/NO" for voting. Select the option YES or NO as desired. The option YES implies that you assent to the Resolution and option NO implies that you dissent to the Resolution.
- (xi) Click on the "RESOLUTIONS FILE LINK" if you wish to view the entire Resolution details.
- (xii) After selecting the resolution, you have decided to vote on, click on "SUBMIT". A confirmation box will be displayed. If you wish to confirm your vote, click on "OK", else to change your vote, click on "CANCEL" and accordingly modify your vote.
- (xiii) Once you "CONFIRM" your vote on the resolution, you will not be allowed to modify your vote.
- (xiv) You can also take a print of the votes cast by clicking on "Click here to print" option on the Voting page.
- (xv) If a demat account holder has forgotten the login password then Enter the User ID and the image verification code and click on Forgot Password & enter the details as prompted by the system.
- (xvi) There is also an optional provision to upload BR/POA if any uploaded, which will be made available to scrutinizer for verification.

#### (xvii) Facility for Non - Individual Shareholders and Custodians -Remote Voting Only.

- Non-Individual shareholders (i.e. other than Individuals, HUF, NRI etc.) and Custodians are required to log on to **www.evotingindia.com** and register themselves in the "Corporates" module.
- A scanned copy of the Registration Form bearing the stamp and sign of the entity should be emailed to helpdesk.evoting@cdslindia.com.
- After receiving the login details a Compliance User should be created using the admin login and password. The Compliance User would be able to link the account(s) for which they wish to vote on.
- The list of accounts linked in the login should be mailed to <a href="maileo-helpdesk.evoting@cdslindia.com">helpdesk.evoting@cdslindia.com</a> and on approval of the accounts they would be able to cast their vote.
- It is Mandatory that, a scanned copy of the Board Resolution and Power of Attorney (POA) which they have issued in favor of the Custodian, if any, should be uploaded in PDF format in the system for the scrutinizer to verify the same.
- Alternatively, Non Individual shareholders are required to send the relevant Board Resolution/ Authority letter
  etc. together with attested specimen signature of the duly authorized signatory who are authorized to vote, to
  the Scrutinizer and to the Company at the email address viz; <a href="mailto:anuh@sk1932.com/aplcs@sk1932.com">anuh@sk1932.com/aplcs@sk1932.com</a>, if they
  have voted from individual tab & not uploaded same in the CDSL e-voting system for the scrutinizer to verify the
  same.

- (xviii) If you have any queries or issues regarding attending AGM & e-Voting from the CDSL e-Voting System, you can write an email to <a href="mailto:helpdesk.evoting@cdslindia.com">helpdesk.evoting@cdslindia.com</a> or contact at toll free no. 1800225533.
- (xix) All grievances connected with the facility for voting by electronic means may be addressed to Mr. Rakesh Dalvi, Manager, (CDSL,) Central Depository Services (India) Limited, A Wing, 25<sup>th</sup> Floor, Marathon Futurex, Mafatlal Mill Compounds, N M Joshi Marg, Lower Parel (East), Mumbai 400013 or send an email to <a href="helpdesk.evoting@cdslindia.com">helpdesk.evoting@cdslindia.com</a> or call on 022-23058542/43.

# PROCESS FOR THOSE SHAREHOLDERS WHOSE EMAIL/MOBILE NO. ARE NOT REGISTERED WITH THE COMPANY/DEPOSITORIES.

- a. For Physical shareholders- please provide necessary details like Folio No., Name of shareholder, scanned copy of the share certificate (front and back), PAN (self attested scanned copy of PAN card), AADHAR (self attested scanned copy of Aadhar Card) by email to **Company/RTA email id**.
- b. For Demat shareholders Please update your email id & mobile no. with your respective **Depository Participant** (**DP**)
- c. For Individual Demat shareholders Please update your email id & mobile no. with your respective Depository Participant (DP) which is mandatory while e-Voting & joining virtual meetings through Depository.

# INSTRUCTIONS FOR SHAREHOLDERS ATTENDING THE AGM THROUGH VC/OAVM & E-VOTING DURING MEETING ARE AS UNDER:

- (i) The procedure for attending meeting & e-Voting on the day of the AGM is same as the instructions mentioned above for Remote e-voting.
- (ii) The link for VC/OAVM to attend meeting will be available where the EVSN of Company will be displayed after successful login as per the instructions mentioned above for Remote e-voting.
- (iii) Shareholders who have voted through Remote e-Voting will be eligible to attend the meeting. However, they will not be eligible to vote at the AGM.
- (iv) Shareholders are encouraged to join the Meeting through Laptops / IPads for better experience.
- (v) Further shareholders will be required to allow Camera and use Internet with a good speed to avoid any disturbance during the meeting.
- (vi) Please note that Participants Connecting from Mobile Devices or Tablets or through Laptop connecting via Mobile Hotspot may experience Audio/Video loss due to Fluctuation in their respective network. It is therefore recommended to use Stable Wi-Fi or LAN Connection to mitigate any kind of aforesaid glitches.
- (vii) Shareholders who would like to express their views/ask questions during the meeting may register themselves as a speaker by sending their request in advance at least on or before Friday, 29th July, 2022 mentioning their name, demat account number/folio number, email id, mobile number at <a href="mailto:anuh@sk1932.com/aplcs@sk1932.com">anuh@sk1932.com/aplcs@sk1932.com</a>. The shareholders who do not wish to speak during the AGM but have queries may send their queries in advance on or before Friday, 29th July, 2022 mentioning their name, demat account number/folio number, email id, mobile number at <a href="mailto:anuh@sk1932.com/aplcs@sk1932.com">anuh@sk1932.com/aplcs@sk1932.com</a>. These queries will be replied to by the company suitably by email.
- (viii) Those shareholders who have registered themselves as a speaker will only be allowed to express their views/ask questions during the meeting.
- (ix) Only those shareholders, who are present in the AGM through VC/OAVM facility and have not casted their vote on the Resolutions through remote e-Voting and are otherwise not barred from doing so, shall be eligible to vote through e-Voting system available during the EGM/AGM.
- (x) If any Votes are cast by the shareholders through the e-voting available during the AGM and if the same shareholders have not participated in the meeting through VC/OAVM facility, then the votes cast by such shareholders shall be



considered invalid as the facility of e-voting during the meeting is available only to the shareholders attending the meeting.

- 12. The Board of Directors of the Company has appointed, Mr. Sanjay Doshi, Practicing Company Secretary (FCS 4171, CP 7595) as the Scrutinizer for conducting the process of remote e-voting and e-voting during AGM in a fair and transparent manner.
- 13. The Scrutinizer shall submit his / her report, to the Chairman or any person authorized by him, on the voting in favor or against, if any, within forty-eight hours from the conclusion of the Meeting.
- 14. The results declared along with the consolidated Scrutinizer's Report and the recorded transcript of the meeting shall be placed on the website of the Company <a href="https://www.anuhpharma.com">www.anuhpharma.com</a>. The results shall simultaneously be communicated to the Stock Exchange.
- 15. Members holding shares in dematerialized form are requested to intimate all changes pertaining to their bank details such as bank account number, name of the bank and branch details, MICR code and IFSC code, mandates, nominations, power of attorney, change of address, change of name, e-mail address, contact numbers, etc., to their depository participant (DP). Changes intimated to the DP will then be automatically reflected in the Company's records which will help the Company and the Company's Registrars and Transfer Agents, Bigshare Services Private Limited (Bigshare) to provide efficient and better services. Members holding shares in physical form are requested to intimate such changes to Bigshare at the below new address:

D D 1/0 1 /// 1D !!		
By Post / Courier / Hand Delivery	M/s Bigshare Services Pvt. Ltd.	
	Unit: Anuh Pharma Ltd.	
	Office No S6-2, 6th Floor, Pinnacle Business Park,	
	Next to Ahura Centre, Mahakali Caves Road,	
	Andheri (East) Mumbai – 400093	
	Tel: +91-22-62638200; Fax: +91-22-62638299	
	Email: investor@bigshareonline.com	

- 16. The Securities and Exchange Board of India ("SEBI") has mandated the submission of Permanent Account Number ("PAN") by every participant in securities market. Members holding shares in electronic form are, therefore, requested to submit their copies of PAN to their depository participants with whom they are maintaining their demat accounts. Members holding shares in physical form can submit their PAN details to Bigshare.
- 17. Members holding shares in physical form are requested to consider converting their holdings to dematerialized form to eliminate all risks associated with physical shares and for ease of portfolio management. Members can contact the Company or Bigshare for assistance in this regard.
- 18. Pursuant to the provisions of Regulation 40 of the SEBI (Listing Obligations and Disclosure Requirements) Regulations, 2015, securities can be transferred only in dematerialised form w.e.f. 1st April 2019. Members are requested to convert their physical holdings into demat form to avoid any possibility of loss, mutilation etc., of physical share certificates. Any shareholder who is desirous of dematerializing their securities may write to Bigshare at investor@bigshareonline.com.
- 19. Members of the Company are requested to note that as per the provisions of Section 124 of the Companies Act, 2013, dividends not encashed/claimed by the Member of the Company, within a period of Seven (7) years from the date of declaration of dividend, shall be transferred by the Company to the Investor Education and Protection Fund (IEPF).
- 20. The details of Dividends paid by the Company and the corresponding due dates for transfer of such unclaimed/unencashed dividend to the aforementioned Fund constituted by the Central Government are furnished hereunder:

Sr. Nos.	Dividend Year	Type of Dividend	Dividend declared on	Tentative Date of Dividend amount to be transferred to IEPF
1.	2014-2015	Final	24/07/2015	29/08/2022
2.	2015-2016	Interim	11/03/2016	16/04/2023
3.	2015-2016	Final	23/09/2016	28/10/2023

Sr. Nos.	Dividend Year	Type of Dividend	Dividend declared on	Tentative Date of Dividend amount to be transferred to IEPF
4.	2016-2017	Final	22/09/2017	27/10/2024
5.	2017-2018	Final	03/08/2018	08/09/2025
6.	2018-2019	Final	22/08/2019	27/09/2026
7.	2019-2020	Interim	21/02/2020	27/03/2027
8.	2020-2021	Final	19/08/2021	25/09/2028

Members who have not encashed/claimed the dividend warrant(s) so far in respect of the above financial years, are therefore, requested to make their claims to Bigshare well in advance of the above tentative due dates.

21. The Ministry of Corporate Affairs has notified provisions relating to unpaid / unclaimed dividend under Sections 124 and 125 of Companies Act, 2013 and Investor Education and Protection Fund (Accounting, Audit, Transfer and Refund) Rules, 2016. As per these Rules, dividends which are not encashed / claimed by the shareholder for a period of seven consecutive years shall be transferred an IEPF suspense account (in the name of the Company) within 30 days of such shares becoming due for transfer to the Fund. Hence, the Company urges all the shareholders to encash / claim their respective dividend during the prescribed period. The details of the unpaid / unclaimed amounts lying with the Company are available on the website of the Company www.anuhpharma.com.

The Members/claimants whose shares and/ or unclaimed dividend have been transferred to the Fund, may claim the shares or apply for refund by making an application to IEPF Authority in Form IEPF 5 (available on www.iepf. gov.in) along with requisite fees as decided by the Authority from time to time. The member/claimant can file only one consolidated claim in a financial year as per IEPF Rules. The Company and IEPF Authority shall deal with the application in the manner provided in IEPF Rules.

- 22. Information pursuant to Regulation 36(3) of the SEBI (Listing Obligations and Disclosure Requirements) Regulations, 2015 read with Secretarial Standards on General Meeting issued by the Institute of Company Secretaries of India with respect to the Director seeking variation in remuneration / re-appointment at the ensuing Annual General Meeting is annexed to this Notice. The Directors have furnished the requisite declarations for their re-appointment.
- 23. In terms of Section 102 of the Companies Act, 2013 and Secretarial Standard on General Meeting (SS-2), an explanatory statement setting out the material facts concerning Special Business to be transacted at the Meeting is annexed and forms part of this Notice.

STATEMENT ANNEXED TO THE NOTICE AND SETTING OUT THE MATERIAL FACTS CONCERNING EACH ITEM OF SPECIAL BUSINESS PURSUANT TO SECTION 102 OF THE COMPANIES ACT, 2013 AND SECRETARIAL STANDARD 2:

#### Item No. 5

The Board, on the recommendation of the Audit Committee, has approved the appointment and remuneration of Mr. Ankit Kishor Chande, Cost Accountant, (Certificate of Practice No. 34051) as Cost Auditor to conduct the audit of the cost records of the Company for the financial year 2022-23.

In accordance with the provisions of Section 148 of the Companies Act, 2013 read with the Companies (Audit and Auditors) Rules, 2014, the remuneration payable to the Cost Auditors Rs. 1,20,000/- (Rupees One Lakh Twenty Thousand only) has to be ratified by the shareholders of the Company.

Accordingly, consent of the Members is sought for passing an Ordinary Resolution as set out in Item No. 5 of the Notice for ratification of the remuneration payable to the Cost Auditor(s) for the financial year 2022-23.

The Board of Directors recommend the resolution set forth in Item No. 5 for the approval of the Members as an Ordinary Resolution.

None of the Directors and Key Managerial personnel or their relatives is interested in the above resolution.



#### Item No. 6

Regulation 31A of the Securities and Exchange Board of India (Listing Obligations and Disclosure Requirements) Regulations, 2015, as amended, provides a regulatory mechanism for re-classification of promoters as public shareholders subject to fulfillment of conditions as provided therein.

In this regard, the Company has received applications from Mrs. Riddhi Kalapi Shah, Mrs. Bijal Kaushal Shroff, Mrs. Amisha Dipen Kocha & Mrs. Urmila Kirtilal Shah, persons from Promoter and Promoter Group of the Company, requesting the Company to re-classify them from 'Promoter and Promoter Group' category to 'Public' category in accordance with Regulation 31A of the Securities and Exchange Board of India (Listing Obligations and Disclosure Requirements) Regulations, 2015.

The above said persons have been a part of the promoter group having no participation in the day to day management of the Company.

As on March 31, 2022, Mrs. Riddhi Kalapi Shah held 125092 Equity Shares aggregating to 0.25 % of Paid-up Share Capital of the Company, Mrs. Bijal Kaushal Shroff held 110564 Equity Shares aggregating to 0.22% of Paid-up Share Capital of the Company, Mrs. Amisha Dipen Kocha held 72360 Equity Shares aggregating to 0.14% of Paid-up Share Capital of the Company & Mrs. Urmila Kirtilal Shah held 16400 Equity Shares aggregating to 0.03% of Paid-up Share Capital of the Company. They have in their request letters informed the Company that owing to the following reasons, they have decided that it would be prudent for them to seek re-classification:

#### The above said persons vide their request letters have also informed the Company that they:

- i. satisfy all conditions specified in Regulation 31A(3) (b) of Securities and Exchange Board of India (Listing Obligations and Disclosure Requirements) Regulations, 2015; and
- ii. undertake to comply with the requirements specified in Regulation 31A(4) of Securities and Exchange Board of India (Listing Obligations and Disclosure Requirements) Regulations, 2015 at all times.

In view of the above and on the basis of the rationale and the confirmations received from the above said person, the Board analyzed the said request made by the persons from Promoter and Promoter Group of the Company and in consideration with the proper compliance of Regulation 31A of Securities and Exchange Board of India (Listing Obligations and Disclosure Requirements) Regulations, 2015, the Board of Directors of the Company at its meeting held on Saturday, 14<sup>th</sup> May, 2022, have considered the applications received by the Company for re-classification from Promoter category to Public category, subject to approval by the Members, Stock Exchange wherein the equity shares of the Company are listed, namely, BSE Limited or any other regulatory body as may be required.

As required under Regulation 31A(8)(b) of Securities and Exchange Board of India (Listing Obligations and Disclosure Requirements) Regulations, 2015, the Company has intimated the Stock Exchange of receipt of application of Mrs. Riddhi Kalapi Shah, Mrs. Bijal Kaushal Shroff, Mrs. Amisha Dipen Kocha & Mrs. Urmila Kirtilal Shah for re-classification from the 'Promoter and Promoter Group' category to 'Public' category on Friday, 13<sup>th</sup> May, 2022 and accordingly the extract of the minutes of the meeting of the Board of Directors of the Company approving the re-classification was submitted to the Stock Exchange on Saturday, 14<sup>th</sup> May, 2022.

Further, as per Rule 19A of the Securities Contracts (Regulation) Rules, 1957, the public shareholding as on date of the Notice fulfills the minimum public shareholding requirement of at least 25% shareholding and the proposed re-classification is not intended to increase the Public Shareholding to achieve compliance with the minimum public shareholding requirement.

Except Mr. Bharat N. Shah, None of the Directors, Key Managerial Personnel of the Company or their relatives is, in any way, concerned or interested in the resolution set out in Item No. [6] of the Notice.

The Board recommends the Ordinary Resolution as set out in Item No. 6 of the Notice for approval of the Members.

For and on behalf of the Board of Director

Sd/-**Bharat Gangani** Company Secretary

Place: Mumbai Date: May 14, 2022

#### ANNEXURE TO THE NOTICE

Details of Directors seeking variation in remuneration / appointment / re-appointment at the forthcoming Sixty-Second Annual General Meeting {in pursuance of Regulation 36 (3) of the Listing Regulations, 2015 and Secretarial Standard - 2}.

#### I. Mr. Bharat N. Shah

Name of the Director	Mr. Bharat N. Shah			
Designation	Non-Executive Director			
Director Identification Number	00083354			
Age	76 years			
Nationality	Indian			
Date of first appointment on the Board	29-10-1980			
Qualifications	Bachelor of Commerce			
Expertise in functional area	He has more than 47 years' experience in managing pharmaceutical business and industry.			
Number of Equity Shares held in the Company	1819824			
Directorships and Committee Membership of other Board as on 31.03.2022#	1 (One) Directorship & NIL			
Number of Board Meetings attended during the year	6 (Six)			
Relationship with other Directors, Manager and KMP	Mr. Bharat Shah is the brother of Mr. Bipin Shah (Vice Chairman).			
Remuneration Last Drawn	₹ 2,10,000/- p.a.			
Remuneration sought to be paid	₹ 25,000/- per Board Meeting ₹ 20,000/- per Nomination and Remuneration Committee Meeting			

#Excludes Directorships held in private companies, foreign companies and companies under section 8 of the Companies Act, 2013 and Anuh Pharma Ltd. and excludes Committee Memberships / Chairmanships of Anuh Pharma Ltd., private companies, foreign companies and companies under section 8 of the Companies Act, 2013. Only Audit Committees and Stakeholders' Relationship Committees are considered as per the provisions of Regulation 26 of Listing Regulations, 2015.



## DIRECTORS' REPORT

To,

The Members,

Your Directors have pleasure in placing before you the 62<sup>nd</sup> Annual Report of the Company along with the Accounts for the Financial Year ended March 31, 2022:

#### **FINANCIAL HIGHLIGHTS**

(₹ in Lakhs)

Accounting Year	2021-22	2020-21
Revenue from Operations	48,665	43,196
Other Income	519	1,054
Profit before interest, depreciation and taxation	5,204	5,512
Interest	96	149
Depreciation	1,196	1,508
Provision for taxation (net)	856	1,011
Profit after tax	3,056	2,844
Profit and Loss Account balance B/f	7,614	5,370
Income Tax adjustment of earlier years	-	-
Profit available for Appropriation	10,670	8,214
Transfer to General Reserve	600	600
Interim Dividend	-	-
Tax on Interim Dividend	-	-
Final Dividend	752	-
Tax on Final Dividend	-	-
Balance carried to the Balance Sheet	9,318	7,614

#### **DIVIDEND**

For the year under review, the Directors have recommended Final Dividend of Rs. 1.75 per share i.e. @ 35% (Rs.1.50/- per share i.e. @ 30% for the previous year) on Equity Shares of face value of Rs. 5/- (Rupees Five) each of the Company. The total dividend outgo shall be Rs. 876.96 lakhs as compared to Rs. 751.68 lakhs during the previous year.

#### **OPERATIONS**

The revenue from operations for the year ended March 31,2022 amounted to Rs. 48,665 lakhs as against Rs. 43,196 lakhs for the previous year. Thus the income from operations of the Company has increased by about 12.66 % as compared to last year's revenue from operations.

During the year 2021-22 profit before tax as compared to last year has increased by 1.48 % from Rs. 3,855 lakhs to Rs. 3,912 lakhs and profit after tax has increased by 7.47 % from Rs. 2,844 lakhs to Rs. 3,056 lakhs.

#### THE AMOUNT, IF ANY, WHICH IT PROPOSES TO CARRY TO ANY RESERVES

During the Financial Year ended March 31, 2022, the Company proposes to transfer Rs. 6 Crores to general reserves.

#### SHARE CAPITAL

The Paid-up Equity Share Capital of the Company as on 31st March, 2022 was Rs. 25,05,60,000 crore comprising of 5,01,12,000 equity shares of Rs. 5 each. During the year under review, the Company has neither issued shares with differential voting rights nor has granted any stock options or sweat equity.

#### TRANSFER TO IEPF

In accordance with the provisions of Section 124, 125 & other applicable provisions, if any of the Act, read with IEPF Authority (Accounting, Audit, Transfer and Refund) Rules, 2016 (hereinafter referred to as IEPF Rules) (including any statutory modifications(s) or re-enactments(s) thereof for the time being in force) the amount of dividend remaining unpaid or unclaimed is required to be transferred to IPEF, maintained by the Central Government.

Pursuant to the provisions of Section 124 of the Act read with the Investor Education and Protection Fund Authority (Accounting, Audit, Transfer and Refund) Rules, 2016 as amended ("IEPF Rules") all the shares on which dividend remains unpaid or unclaimed for a period of seven consecutive years or more shall be transferred to demat account of the IEPF authority as notified by the Ministry of Corporate Affairs.

In terms of the IEPF Rules, no amount of unpaid/unclaimed dividends and shares were transferred during the financial year 2021-22 to the IEPF.

#### **EXPORTS**

Exports for the year ended March 31,2022 have increased by about 3.90 % from Rs. 21,942 lakhs to Rs. 22,798 lakhs.

#### **CURRENT OUTLOOK**

We are pleased to inform you that European Directorate of Quality Medicine has restored all our regulatory approvals i.e. Erythromycin Base, Erythromycin Ethyl Succinate, & Pyrazinamide. Similarly, WHO PQ Geneva authorities have restored our regulatory status for Pyrazinamide and Sulfadoxine.

Additionally, we were inspected by USFDA and are pleased to inform you that we have passed USFDA inspection without any observations.

We have also received CEP for Ambroxol Hydrochloride from EDQM.

MATERIAL CHANGES AND COMMITMENTS, IF ANY, AFFECTING THE FINANCIAL POSITION OF THE COMPANY WHICH HAVE OCCURRED BETWEEN THE END OF THE FY OF THE COMPANY TO WHICH THE FINANCIAL STATEMENTS RELATE AND THE DATE OF THE REPORT

After acquiring Plot No. E-18 in the Tarapur Industrial Area of MIDC, and after receiving Environmental Clearance from Government of Maharashtra, we have successfully commissioned our new expansion project in December 2019.

#### **BOARD OF DIRECTORS**

In accordance with the Articles of Association of the Company and pursuant to the provisions of Section 152 of the Companies Act, 2013 and the applicable rules made thereof, Mr. Bharat N. Shah Director of the Company shall be liable to retire by rotation at the ensuing 62<sup>nd</sup> Annual General Meeting and being eligible have offered himself for re-appointment.

#### **KEY MANAGERIAL PERSONNEL**

Board of Directors of the Company (the "Board") at its Performance Evaluation Meeting on Friday, 21st January, 2022, noted the resignation of Ms. Ashwini Ambrale, from the post of Company Secretary and Compliance Officer of the Company. The Company already made an intimation regarding the resignation of Ms. Ashwini Ambrale as a Company Secretary and Compliance Officer to the Stock Exchange on 13th January, 2022.

Based on the recommendation of Nomination and Remuneration Committee, the Board of Directors of the Company at their meeting held on 4<sup>th</sup> February, 2022, approved the appointment of Mr. Bharat Gangani having Membership no. A51420 w.e.f. 04, February, 2022 as the Company Secretary and Compliance Officer of the Company and shall be designated as the Key Managerial Personnel of the Company.

Therefore, as on March 31, 2022, Mr. Ritesh Shah, Joint Managing Director, Mr. Vivek Shah, Joint Managing Director, Mr. Darshan Rampariya, Chief Financial Officer and Mr. Bharat Gangani, Company Secretary & Compliance Officer were the



Key Managerial Personnel of the Company under the provisions of Sections 2(51) and 203 of the Companies Act, 2013 read with the Companies (Appointment and Qualifications of Managerial Personnel) Rules, 2014.

#### **DIRECTORS' RESPONSIBILITY STATEMENT**

To the best of their knowledge and belief and according to the information and explanations obtained by them, your Directors make the following statements in terms of Section 134(3) (c) read with Section 134(5) of the Companies Act, 2013-

- i) That in the preparation of the annual financial statements for the year ended March 31, 2022, the applicable accounting standards have been followed along with proper explanation relating to material departures, if any.
- ii) That the Directors had selected such accounting policies and applied them consistently and made judgments and estimates that are reasonable and prudent so as to give a true and fair view of the state of affairs of the Company at the end of the financial year viz. March 31, 2022 and of the profit or loss of the Company for the year ended on that date.
- iii) That the Directors had taken proper and sufficient care for the maintenance of adequate accounting records in accordance with the provisions of the Companies Act, 2013 for safeguarding the assets of the Company and for preventing and detecting fraud and other irregularities.
- iv) That the Directors had prepared the annual accounts on a going concern basis.
- v) That proper internal financial controls were in place and that the financial controls were adequate and were operating effectively.
- vi) That the Directors had devised proper systems to ensure compliance with the provisions of all applicable laws were in place and were adequate and operating effectively.

#### DECLARATION BY INDEPENDENT DIRECTOR(S) AND RE-APPOINTMENT, IF ANY

The Company has received necessary declaration from each Independent Director under Section 149(7) of the Companies Act, 2013, that he/she meets the criteria of independence laid down in Section 149(6) of the Companies Act, 2013 and Regulation 16(b) of the Securities and Exchange Board of India (Listing Obligations and Disclosure Requirements) Regulations, 2015 (Listing Regulations, 2015).

In accordance with the provisions of the Companies Act, 2013, none of the Independent Directors are liable to retire by rotation.

#### LISTING ON THE STOCK EXCHANGE

The Company's shares are listed with BSE Limited and the Company has paid the necessary listing fees for the Financial Year 2022-23.

#### **FIXED DEPOSITS**

The Company has not accepted or renewed any Fixed Deposits within the meaning of Section 73 of the Companies Act, 2013.

#### PARTICULARS OF LOANS, GUARANTEES AND INVESTMENTS

Details of Loans, Guarantees and Investments covered under the provisions of Section 186 of the Companies Act, 2013 are given in the notes to the Financial Statements provided in this Annual Report.

#### PARTICULARS OF EMPLOYEES

The Statement of particulars of employees under Section 197(12) read with Rule 5(2) of the Companies (Appointment and Remuneration of Managerial Personnel), Rules, 2014 is not provided with as during the financial year under review, no employee of the Company including Managing Director and Whole Time Directors were in receipt of remuneration in excess of the limits set out in the said rules.

#### **MEETINGS**

During the year 6 (Six) Board Meetings and 4 (Four) Audit Committee Meetings were convened and held. The details of which are given in the Corporate Governance Report that forms part of the Annual Report. The maximum interval between any two Meetings did not exceed 120 days, as prescribed under the Companies Act, 2013.

#### **BOARD EVALUATION**

Pursuant to the provisions of the Companies Act, 2013 and Regulation 17(10) of the Listing Regulations, 2015, the Board has carried out an annual performance evaluation of its own performance, the Directors individually, the Chairperson's as well as the evaluation of the working of its Audit Committee, Corporate Social Responsibility Committee, Nomination & Remuneration Committee and Stakeholder Relationship Committee. The manner in which the evaluation has been carried out has been explained in the Corporate Governance Report.

#### FAMILARISATION PROGRAM TO INDEPENDENT DIRECTORS

Familiarisation Programme has been carried out by the Company for the Independent Directors, details of which has been uploaded on the Company's website i.e. **www.anuhpharma.com**.

#### **BUSINESS RISK MANAGEMENT**

The Company has a robust Business Risk Management (BRM) framework to identify, evaluate business risks and opportunities. This framework seeks to create transparency, minimize adverse impact on the business objectives and enhance the Company's competitive advantage. The business risk framework defines the risk management approach across the enterprise at various levels including documentation and reporting. The framework has different risk models which help in identifying risks trend, exposure and potential impact analysis at a Company level as also separately for business. The Company has adopted Financial Risk Management Policy.

#### INTERNAL FINANCIAL CONTROL

The Company has in place internal financial controls with reference to the financial statements. The Company has adopted policy on internal financial control system for proper observation of internal financial controls.

#### **POLICIES**

#### Vigil Mechanism / Whistle Blower Policy

The Company has a vigil mechanism named whistle blower policy in accordance with section 177(9) of the Companies Act, 2013 and Listing Regulations, 2015, to deal with instance of fraud and mismanagement, if any. The vigil mechanism/whistle blower policy is uploaded on the Company's website i.e. **www.anuhpharma.com**.

#### **Nomination and Remuneration Policy**

The Board has framed a Nomination and Remuneration Policy for selection and appointment of Directors, Senior Management and their remuneration on the recommendation of the Nomination & Remuneration Committee. The Nomination and Remuneration Policy is uploaded on the Company's website i.e. <a href="https://www.anuhpharma.com">www.anuhpharma.com</a>.

### Policy against sexual harassment of Woman at workplace

In order to prevent sexual harassment of women at work place a new act the Sexual Harassment of Women at Workplace (Prevention, Prohibition and Redressal) Act, 2013 has been notified. Under the said Act every company is required to set up an Internal Complaints Committee to look into complaints relating to sexual harassment at work place of any women employee.

A policy for prevention of Sexual Harassment of Women at workplace has been adopted and Internal Complaints Committee was also constituted by the Board of Directors of the Company. The policy and the composition of Internal Complaints Committee are uploaded on the Company's website.



The company has complied with provisions relating to the constitution of Internal Complaints Committee under the Sexual Harassment of Women at Workplace (Prevention, Prohibition and Redressal) Act, 2013.

#### **Policy for Preservation of Documents**

In terms of Regulation 9 of the Securities Exchange Board of India Listing Regulations, 2015 the Board has adopted this Policy for Preservation of Documents. To determine preservation period for records/documents based on their reference value and legal requirements. The Policy is uploaded on the Company's website.

#### Policy for Determination of Materiality of any Event or Information

In pursuance of Regulation 30 of the Listing Regulations, 2015, the Company has adopted the policy for determination of materiality of any event or information based on the criteria mentioned in the said regulation ("Material Information") and that the information has been and is being promptly forwarded to the Stock Exchange. The Policy is uploaded on the Company's website.

### **Archival Policy**

This Policy is framed in compliance with the Regulation 30 of the Listing Regulations, 2015. The policy is uploaded on the Company's website.

# AUTHORIZE KEY MANAGERIAL PERSONNEL FOR THE PURPOSE OF DETERMINING MATERIALITY OF AN EVENT OR INFORMATION

The Company has authorized Mr. Ritesh Shah, Joint Managing Director and Mr. Bharat Gangani, Company Secretary and Compliance Officer of the Company for the purpose of determining the materiality of an event or information and for making disclosures to Stock exchange(s) under Regulation 30 of the Listing Regulations, 2015.

# CONSERVATION OF ENERGY, TECHNOLOGY ABSORPTION, FOREIGN EXCHANGE EARNINGS AND OUTGO (Section 134)

The particulars relating to conservation of energy, technology absorption, foreign exchange earnings and outgo is annexed as "Annexure - 1" to the Directors' Report.

#### **CASH FLOW STATEMENT**

As required under Regulation 34 of the Listing Regulations, a Cash Flow Statement is part of the Annual Report.

#### **CORPORATE SOCIAL RESPONSIBILITY INITIATIVES**

Pursuant to Section 135 of the Companies Act, 2013 and the Rules made thereunder, the Board of Directors has constituted the Corporate Social Responsibility (CSR) Committee under the Chairmanship of Mr. Jasvantlal G. Shah, Non-Executive Independent Director. The other Members of the Committee are Mr. Bipin N. Shah, Vice Chairman & Non - Executive Director and Mr. Arun L. Todarwal, Non-Executive Independent Director. The CSR policy of the Company is uploaded on the Company's website. Other details of the CSR activities undertaken by the Company as required under Section 135 of the Companies Act, 2013 i.e. CSR Report is annexed as "Annexure - 2" to the Directors' Report.

#### **EXTRACT OF ANNUAL RETURN**

The details forming part of the extract of the Annual Return in form MGT 9 is available on the website of the Company at <a href="https://www.anuhpharma.com">www.anuhpharma.com</a>.

#### PARTICULARS OF CONTRACTS OR ARRANGEMENTS WITH RELATED PARTY

All related party transactions that were entered into during the financial year were on an arm's length basis and were in the ordinary course of business. All Related Party Transactions are placed before the Audit Committee and the Board for approval. Policy on Transactions with Related Parties as approved by the Board is uploaded on the Company's website.

Particulars of contracts or arrangements with related parties referred to in Section 188(1) of the Companies Act, 2013, in the prescribed Form AOC-2, is annexed as "Annexure - 3" to the Directors' Report.

#### RATIO OF DIRECTORS' REMUNERATION TO MEDIAN EMPLOYEES' REMUNERATION AND OTHER DISCLOSURES

The table containing the names and other particulars of ratio of Directors' Remuneration to Median Employees' Remuneration in accordance with the provisions of Section 197(12) of the Companies Act, 2013, read with Rule 5(1) of the Companies (Appointment and Remuneration of Managerial Personnel) Rules, 2014, is annexed as "**Annexure - 4**" to the Directors' Report.

#### SIGNIFICANT MATERIAL ORDERS PASSED BY THE REGULATORS OR COURTS

There are no significant material orders passed by the Regulators / Courts which would impact the going concern status of the Company and its future operations.

#### **MANAGEMENT DISCUSSION AND ANALYSIS**

As required by Regulation 34(2) of the SEBI (Listing Obligations and Disclosure Requirements) Regulations, 2015 (Listing Regulations), a Management Discussion and Analysis Report is a part of this report.

#### CORPORATE GOVERNANCE

Your Company continues to imbibe and emulate the best corporate governance practices aimed at building trust among all stakeholders - shareholders, employees, customers, suppliers and others. Your Company believes that fairness, transparency, responsibility and accountability are the four key elements of corporate governance. The Corporate Governance Report presented in a separate section forms an integral part of this Annual Report.

#### **AUDITORS**

In accordance with the provisions of Section 139 of the Companies Act, 2013 read with Rule 3 of the Companies (Audit and Auditors) Rules, 2014, M/s. Jayantilal Thakkar & Co., Chartered Accountants (Firm Registration Number 104133W), were appointed as Statutory Auditors of the Company in the 57<sup>th</sup> Annual General Meeting held on September 22, 2017 to hold office from the conclusion of the 57<sup>th</sup> Annual General Meeting till the conclusion of the 62<sup>nd</sup> Annual General Meeting of the Company.

#### **COST AUDITORS & COST AUDIT REPORT**

In accordance with the provisions of Section 148 of the Companies Act, 2013 read with the Companies (Audit and Auditors) Rules, 2014, the Board has, on the recommendation of the Audit Committee, appointed CMA Mr. Ankit Kishor Chande, having Membership No. 34051 for conducting the audit of cost records of bulk drugs maintained by the Company for the financial year 2022-23 at a remuneration of 1,20,000/- (Rupees One Lakh Twenty Thousand Only) plus service tax as applicable and reimbursement of out of pocket expenses as may be incurred by her for conducting the Cost Audit for the financial year 2022-23.

In view of the requirements of Section 148 of the Companies Act, 2013, the Company has obtained from the Cost Auditor written consent along with certificates with respect to compliance with the conditions specified under Rule 6(1A) of the Companies (cost records and audit) Rules, 2014.

In terms of the provisions of Section 148(3) of the Companies Act, 2013 read with Rule 14 of the Companies (Audit and Auditors) Rules, 2014, the remuneration payable to the Cost Auditor is required to be ratified by the Members of the Company. Accordingly, a resolution seeking Members' ratification for the remuneration payable to the Cost Auditor forms part of the Notice convening the ensuing Annual General Meeting.

The Company has filed the Cost Audit Report for the financial year ended March 31, 2021 submitted by Ankit Chande, Cost Auditor on August 27, 2021. The Cost Audit Report for the financial year ended March 31, 2022 shall be filed in due course.



#### SECRETARIAL AUDITOR

The Secretarial Audit Report (Form No. MR-3) issued by Sanjay Doshi and Associates. Practicing Company Secretaries., Secretarial Auditor of the Company for the year ended March 31, 2022 is annexed as "**Annexure - 5**" to the Directors' Report. The Annual Secretarial Compliance Report has been submitted to the stock exchange within the prescribed time.

#### **REPORTING OF FRAUD BY AUDITORS**

During the year under review, the Statutory Auditors, Cost Auditors and Secretarial Auditors have not reported any instances of frauds committed in the Company by its Officers or Employees to the Audit Committee under section 143(12) of the Act, details of which needs to be mentioned in this Report.

#### **ACKNOWLEDGEMENT**

Your Directors would like to express their sincere appreciation for the assistance and cooperation received from our bankers, employees, auditors and consultants during the period under review. The Directors sincerely appreciate the high degree of professionalism, commitment and dedication displayed by employees at all levels. The Directors also place on record their gratitude to the Members for their continued support and confidence.

By Order of the Board

Sd/-Jasvantlal G. Shah Chairman (DIN: 00372600)

#### **Registered Office:**

3-A, Shiv Sagar Estate, North Wing, Dr. Annie Besant Road, Worli, Mumbai - 400 018

Place: Mumbai. Date: May 14, 2022

# ANNEXURE-1 TO THE DIRECTORS REPORT

(Under Section 134 of the Companies Act 2013)

## 1. CONSERVATION OF ENERGY:

Form for Disclosure of Particulars with respect to Conservation of Energy.

A.	Power and fuel consumption:	Current Year 2021-22	Previous Year 2020-21
	1. Electricity		
	(a) Purchased		
	Units	69,17,520	69,20,880
	Total amount (₹ In lakhs)	583.37	598.52
	Rate/unit (In ₹ )	8 .43	8.65
	(b) Own generation		
	Rate/Unit (₹ In lakhs)	Nil	Nil
	2. Coal	Nil	Nil
	3. Light Diesel Oil		
	Quantity (KL)	Nil	Nil
	Total cost (₹ In lakhs)	Nil	Nil
	Average rate per ltr. (₹)	Nil	Nil
	4 Briquette		
	Quantity (MT)	4,522	3,745
	Total cost (₹ In lakhs)	285.19	244.35
	Average rate per Kg. (₹)	6.31	6.52
B.	Consumption per unit of productio	n	
	Electricity KWH	6.32	7.46
	Light Diesel Oil Ltrs.	N.A.	N.A.
	Briquette Kgs.	4.13	4.04
	Coal	N.A.	N.A.
	Other	N.A.	N.A.

## C. Energy Conservation measures undertaken during the financial year 2021-22

The Company has undertaken Energy Conservation measures in FY 2021-2022:

- E-18 Centralized process cooling tower synchronized with E-17 process cooling requirement wrt 10 kl MIDC water consumption reduced and 400 kva units save per day
- Power factor maintain to near unity up to 0.999 results 10000 KVA units has been saved per month.
- ZLD UF Module redesign on low Flux operation and treatability increased up to 100 kl per day.
- MIDC water consumption reduced up to 20 to 40 kl daily due ZLD water recycle and reuse.

#### 2. TECHNOLOGY ABSORPTION

A.	Research & Development (R&D)	Nil	Nil
B.	Technology absorption, adoption and innovation	Nil	Nil



## 3. FOREIGN EXCHANGE EARNINGS AND OUTGO

- A. **Earnings:** The FOB value of export of the Company during the year aggregated to Rs. 21,559 as against Rs. 21,250 lakhs in the previous year.
- B. **Outgo:** The CIF value of outgo in foreign exchange of the company by way of imports, payment of commission expenses aggregated to Rs. 30,236 lakhs during the year as against Rs. 29,273 lakhs in the previous year.

# ANNEXURE - '2' TO THE DIRECTORS' REPORT

#### ANNUAL REPORT ON CORPORATE SOCIAL RESPONSIBILITY (CSR) ACTIVITIES

[Pursuant to Section 134(3)(o) of the Companies Act, 2013 read with the Companies (Corporate Social Responsibility Policy) Rules, 2014, as amended]

- Brief outline on CSR Policy of the Company: The CSR activities of the Company has been undertaken by the Company
  directly as well as through implementing agency. The Company has framed a CSR Policy in compliance with the
  provisions of the Companies Act, 2013 and the same is placed on the Company's website and the web link for the same is
  www.anuhpharma.com
- 2. Composition of CSR Committee:

SI. No.	Name of Director	Designation / Nature of Directorship	Number of meetings of CSR Committee held during the year	Number of meetings of CSR Committee attended during the year
1	Mr. Jasvantlal Shah	Chairman & Independent Director	3	3
2	Mr. Arun Todarwal	Member & Independent Director	3	3
3	Mr. Bipin Shah	Member & Non-Executive Director	3	3

- 3. Provide the web-link where Composition of CSR committee, CSR Policy and CSR projects approved by the board are disclosed on the website of the company <a href="https://www.anuhpharma.com">www.anuhpharma.com</a>
- 4. Provide the details of Impact assessment of CSR projects carried out in pursuance of sub-rule (3) of rule 8 of the Companies (Corporate Social Responsibility Policy) Rules, 2014, if applicable (attach the report).: The Company has been voluntarily conducting impact assessments to screen and evaluate CSR programs/projects. The Company takes cognizance of sub-rule (3) of Rule 8 of the Companies (Corporate Social Responsibility Policy) Amendment Rules, 2021 ("CSR Amendment Rules"). There are no projects undertaken or completed after the effective date of the aforementioned rules for fiscal 2022.
- 5. Details of the amount available for set off in pursuance of sub-rule (3) of rule 7 of the Companies (Corporate Social Responsibility Policy) Rules, 2014 and amount required for set off for the financial year, if any: NIL

SI. No.	Financial Year	Amount available for set-off from preceding financial years (in Rs)		
1	NIL	NIL	NIL	
	TOTAL			

- 6. Average net profit of the company as per section 135(5): 27,76,45,065/-
- 7. (a) Two percent of average net profit of the company as per section 135(5) = 55,52,901/-
  - (b) Surplus arising out of the CSR projects or programmes or activities of the previous financial years: NIL
  - (c) Amount required to be set off for the financial year, if any: NIL
  - (d) Total CSR obligation for the financial year (7a+7b-7c).: 55,52,901/-

8. (a) CSR amount spent or unspent for the financial year:

Total Amount	Amount Unspent (in ₹)								
	Total Amount trans	sferred to Unspent	Amount transferred to any fund specified under						
Financial Year.	CSR Account as p	per section 135(6).	Schedule VII as per second proviso to section 135(5).						
(in Rs.)	Amount.	Date of transfer.	Name of the	Amount.	Date of transfer.				
			Fund						
55,52,901/-	NIL	NIL	NIL	NIL	NIL				

(b) Details of CSR amount spent against ongoing projects for the financial year: Not Applicable

(1)	(2)	(3)	(4)		(5)	(6)	(7)	(8)	(9)	(10)		(11)
SI.	Name	Item from	Local	Locatio	n of the	Project	Amount	Amount	Amount	Mode of	N	lode of
No.	of the	the list of	area	pro	ject.	duration.	allocated	spent	transferred to	Implementa	Imple	ementation
	Project.	activities	(Yes/				for the	in the	Unspent CSR	tion-		Γhrough
		in	No).				project	current	Account for the	Direct (Yes/	Impleme	enting Agency
		Schedule		State.	District.		(in Rs.).	financial	project as per	No).	Name	CSR
		VII to the						Year (in	Section 135(6)			Registration
		Act.						Rs.).	(in Rs.).			number.
1.	NIL	NIL	NIL	NIL	NIL	NIL	NIL	NIL	NIL	NIL	NIL	NIL
TOTA	AL .											

- (c) Details of CSR amount spent against other than ongoing projects for the financial year: as per Annexure A
- (d) Amount spent in Administrative Overheads: NIL
- (e) Amount spent on Impact Assessment, if applicable: Not Applicable
- (f) Total amount spent for the Financial Year (8b+8c+8d+8e): 55,52,901/-
- (g) Excess amount for set off, if any: NIL

SI.	Particular	Amount (in Rs.)
No.		
(i)	Two percent of average net profit of the company as per section 135(5)	NIL
(ii)	Total amount spent for the Financial Year	NIL
(iii)	Excess amount spent for the financial year [(ii)-(i)]	NIL
(iv)	Surplus arising out of the CSR projects or programmes or activities of the previous financial years, if any	NIL
(v)	Amount available for set off in succeeding financial years [(iii)-(iv)]	NIL

9. (a) Details of Unspent CSR amount for the preceding three financial years: NIL

SI. No	Preceding Financial Year.	Amount transferred to Unspent CSR Account under section 135 (6) (in Rs.)	Amount spent in the reporting Financial Year (in Rs.).	under Sched			
1	NIII		KIII	KIII	KIII	KIII	NIII
1.	NIL	NIL	NIL	NIL	NIL	NIL	NIL
TOTAL							

(b) Details of CSR amount spent in the financial year for **ongoing projects** of the preceding financial year(s): Not Applicable

(1)	(2)	(3)	(4)	(5)	(6)	(7)	(8)	(9)
SI. No.	Project ID.	Name of the Project.	Financial Year in which the project was commenced.	Project duration.	Total amount allocated for the project (in Rs.).	Amount spent on the project in the reporting Financial Year (in Rs).	Cumulative amount spent at the end of reporting Financial Year. (in Rs.)	Status of the project - Completed /Ongoing.
1.	NIL	NIL	NIL	NIL	NIL	NIL	NIL	NIL
TOTAL								

10. In case of creation or acquisition of capital asset, furnish the details relating to the asset so created or acquired through CSR spent in the financial year: Not Applicable

## (Asset-wise details).

- (a) Date of creation or acquisition of the capital asset(s).
- (b) Amount of CSR spent for creation or acquisition of capital asset.
- (c) Details of the entity or public authority or beneficiary under whose name such capital asset is registered, their address etc.
- (d) Provide details of the capital asset(s) created or acquired (including complete address and location of the capital asset).
- 11. Specify the reason(s), if the company has failed to spend two per cent of the average net profit as per section 135(5). Not Applicable

Sd/-

Mr. Jasvantlal G. Shah Chairman, CSR Committee Sd/-

**Mr. Ritesh B. Shah**Joint Managing Director

Date: May 14, 2022 Place: Mumbai

# **ANNEXURE-3 TO THE DIRECTORS REPORT**

#### PARTICULARS OF CONTRACTS / ARRANGEMENTS MADE WITH RELATED PARTIES - FORM AOC-2

[Pursuant to Clause (h) of Sub-section (3) of Section 134 of the Companies Act, 2013, and Rule 8(2) of the Companies (Accounts) Rules, 2014]

This Form pertains to the disclosure of particulars of contracts / arrangements entered into by the Company with related parties referred to in Sub-section (1) of Section 188 of the Companies Act, 2013 including certain arm's length transactions under third proviso thereto.

#### Details of contracts or arrangements or transactions not at arm's length basis:

There were no contracts or arrangements or transactions entered into during the year ended March 31, 2022, which were not at arm's length basis.

Details of material contracts or arrangement or transactions at arm's length basis:

The details of material contracts or arrangement or transactions at arm's length basis for the year ended March 31, 2022 are as follows:

Amt. in ₹ Lakhs

Particulars of Transaction	SKHL	EIPL	SKCPL	SKO	GSS
Sale of Goods	3370.77	0.05	4.88	-	-
Commission paid	-	-	68.82	-	10.31
Purchase of Goods	13.31	12.71	-	-	-
Reimbursement (payment)					
of expenses	1.61	35.45	-	31.51	-

# Name of related party entities under direct or indirect control or substantial influence:

SKHL: S Kant Healthcare Ltd., EIPL: Eskay Iodine Pvt. Ltd., SKCPL: S. Kant Chemicals Pvt. Ltd.,

SKO : S K & Others GSS : Gaurav Satish Shah

- Above mentioned transactions are based on transfer pricing guidelines of the company.
- Appropriate approvals have been taken for related party transactions.

# **ANNEXURE - '4' TO THE DIRECTORS' REPORT**

## RATIO OF DIRECTORS' REMUNERATION TO MEDIAN EMPLOYEES' REMUNERATION AND OTHER DISCLOSURES

[Pursuant to Section 197 (12) of the Companies Act, 2013 and Rule 5(1) of Chapter XIII, Companies (Appointment and Remuneration of Managerial Personnel) Rules, 2014]

The information required under section 197 of the Act read with rule 5(1) of the Companies (Appointment and Remuneration of Managerial Personnel) Rules, 2014 are given below:

1. The ratio of the remuneration of each Director to the median remuneration of the employees of the Company for the financial year 2021-22:

Name of the Directors	Ratio to median Remuneration
Non-Executive Director	
Mr. Jasvantlal Shah - Chairman	1.06
Mr. Arun Todarwal	1.06
Mr. Harmanbhai Patel	0.72
Mr. Sandeep Joshi	0.22
Mr. Lalitkumar Shah	0.22
Mr. Bharat Shah	0.60
Ms. Mita Dixit	0.43
Mr. Samir Shah	0.36
Mr. Ketan Shah	0.36
Mr. Bipin Shah	0.89
Executive Director	
Mr. Ritesh Shah - Joint Managing Director	11.51
Mr. Vivek Shah - Joint Managing Director	12.20

2. The percentage increase in Remuneration of each Director and Chief Financial Officer, Chief Executive Officer, Company Secretary in the financial year 2021-22:

Sr. Nos.	Names	Designations	% increase in Remuneration in the financial year
1.	Mr. Jasvantlal Shah	Chairman - Independent Director	4.23
2.	Mr. Harmanbhai Patel	Independent Director	4.00
3.	Mr. Arun Todarwal	Independent Director	4.23
4.	Mr. Sandeep Joshi	Independent Director	(13.79)
5.	Mr. Lalitkumar Shah	Promoter Director	66.67
6.	Mr. Bharat Shah	Promoter Director	(4.55)
7.	Ms. Mita Dixit	Independent Director	3.33
8.	Mr. Samir Shah	Non-executive Director	4.17
9.	Mr. Ketan Shah	Non-executive Director	4.17
10.	Mr. Bipin Shah	Vice Chairman	(100.00)
11.	Mr. Ritesh Shah	Joint Managing Director	30.89
12.	Mr. Vivek Shah	Joint Managing Director	16.79
13.	Mr. Darshan Rampariya	Chief Financial Officer	24.67
14.	Ms. Ashwini Ambrale	Ex- Company Secretary & Compliance Officer	8.97
15.	Mr. Bharat Gangani	Company Secretary & Compliance Officer	-



- 3. The percentage increase in the median Remuneration of employees in the financial year 2020-21: (14.51)
- 4. The number of permanent employees on the rolls of Company during the year: 178
- 5. Average percentile increase already made in the salaries of employees other than the managerial personnel in the last financial year and its comparison with the percentile increase in the managerial remuneration and justification thereof and point out if there are any exceptional circumstances for increase in the managerial remuneration: The average annual increase was around 10-12%. However, during the course of the year, the total increase is approximately 6.95%, after accounting for promotions and increase in hiring salaries for trainees. Increase in the managerial remuneration for the year was (14.51%).
- 6. The key parameters for any variable component of remuneration availed by the Directors: The Members have, through the Postal Ballot held on 10<sup>th</sup> April, 2019, approved payment of incentives to the Managing Director minimum 1% of the net profits before tax of the Company as computed under the applicable provisions of the Act.
- 7. The ratio of the remuneration of the highest paid director to that of the employees who are not directors but receive remuneration in excess of the highest paid director during the year: None.
- 8. Affirmation that the remuneration is as per the Nomination and Remuneration Policy of the Company: The Company affirms all the above Remuneration is as per the Nomination and Remuneration Policy of the Company.
- 9. The statement containing particulars of employees as required under section 197(12) of the Act read with Rule 5(2) of the Companies (Appointment and Remuneration of Managerial Personnel) Rules, 2014: Not Applicable to the Company as there are no such employees in receipt of the prescribed remuneration.

# **ANNEXURE - '5' TO THE DIRECTORS REPORT**

Form No. MR-3

## SECRETARIAL AUDIT REPORT FOR THE FINANCIAL YEAR ENDED MARCH 31, 2022

[Pursuant to section 204(1) of the Companies Act, 2013 and Rule 9 of the Companies (Appointment and Remuneration Personnel) Rules, 2014]

To, The Members **Anuh Pharma Limited** A 3 Shiv Sagar Estate, Dr Annie Besant Road, Mumbai-400018.

We have conducted the Secretarial Audit of the compliance of applicable statutory provisions and the adherence to good corporate practices by **Anuh Pharma Limited** having **CIN**: L24230MH1960PLC011586 (hereinafter called "**the Company**"). Secretarial Audit was conducted in a manner that provided us a reasonable basis for evaluating the Corporate Conducts/ Statutory Compliances and expressing our opinion thereon.

Based on our verification, books, papers, minute books, forms and returns filed and other records maintained by the Company and also the information provided by the Company, its officers, agents and authorized representatives during the conduct of Secretarial Audit, we hereby report that in our opinion, the Company, has during the audit period covering the financial year ended on March 31, 2022 ["Audit Period"] complied with the statutory provisions listed hereunder and also that the Company has proper Board process and compliance mechanism in place to the extent, in the manner and subject to the reporting made herein after:

We have examined the books, papers, minute books, forms and returns filed and other records maintained by the company for the Audit period, according to the provisions of:

- i. The Companies Act, 2013 (the Act) and the rules made thereunder;
- ii. The Securities Contracts (Regulation) Act, 1956 ('SCRA') and the rules made thereunder.
- iii. The Depositories Act, 1996 and the Regulations and Bye-laws framed there under.
- iv. Foreign Exchange Management Act, 1999 and the rules and regulations made thereunder to the extent of Foreign Direct Investment, Overseas Direct Investment and External Commercial Borrowings; (Not Applicable to the Company during the Audit Period);
- v. The following Regulations and Guidelines prescribed under the Securities and Exchange Board of India Act, 1992 ('SEBI Act'):
  - a. The Securities and Exchange Board of India (Prohibition of Insider Trading) Regulations, 2015;
  - b. The Securities and Exchange Board of India (Substantial Acquisition of Shares and Takeovers) Regulations, 2011;
  - c. The Securities and Exchange Board of India (Issue of Capital and Disclosure Requirements) Regulations, 2018;
  - d. The Securities and Exchange Board of India (Delisting of Equity Shares) Regulations, 2009; (Not Applicable to the Company during the Audit Period).
  - e. The Securities and Exchange Board of India (Buyback of Securities) Regulations, 2018; (Not Applicable to the Company during the Audit Period).



- The Securities and Exchange Board of India (Registrars to an Issue and Share Transfer Agents) Regulations, 1993, regarding the Companies Act and dealing with client;
- The Securities and Exchange Board of India (Issue and Listing of Debt Securities) Regulations, 2008 (Not Applicable to the Company during the Audit Period).
- The Securities and Exchange Board of India (Employee Stock Option Scheme and Employee Stock Purchase Scheme) Guidelines, 1999; (Not Applicable to the Company during the Audit Period).
- we have also examined compliance with the applicable clauses of the following:
  - Secretarial Standards issued by The Institute of Company Secretaries of India;
  - (ii) The Securities and Exchange Board of India (Listing Obligations and Disclosure requirements) Regulations, 2015 ["LODR"].

During the audit period under review, the Company has complied with the provisions of the Act, Rules, Regulations, Guidelines, Standards etc. mentioned above.

We further report that, having regard to the compliance system prevailing in the Company and on the examination of the relevant documents and records in pursuance thereof, on test-check basis, the Company has complied with the following laws applicable specifically to the Company:

- The Drugs and Cosmetics Act, 1940 and rules made thereunder
- The Drugs (Prices Control) Order, 2013 and notification made thereunder and
- The Drugs and Magic Remedies (Objectionable Advertisements) Act, 1954

## We further report that:

The Board of Directors of the Company is duly constituted with proper balance of Executive Directors, Non-Executive Directors and Independent Directors. There are no changes in the composition of the Board of Directors during the audit period under

Adequate notice is given to all the directors to schedule the board meetings, agenda and detailed notes on agenda were sent at least seven days in advance, and a system exists for seeking and obtaining further information and clarifications on the agenda items before the meeting and for meaningful participation at the meeting.

All decisions at Board Meetings and Committee Meetings are carried out unanimously as recorded in the minutes of the meetings of the Board of Directors or Committee of the Board, as the case may be.

We further report that there are adequate systems and processes in the Company commensurate with the size and operation of the Company to monitor and ensure compliance with applicable laws, rules, regulations and guidelines.

We further report that during the audit period there were no specific events / actions having a major bearing on the company's affairs.

Place: Mumbai Date: 14.05.2022

Sanjaykumar Rasiklal Doshi Company Secretary in practice C.P. No.: 7595

FCS No: 4171

Peer Review No.: S1996MH018400

UDIN: F004171D000305340

This report is to be read with our letter of even date which is annexed as Annexure A and forms an integral part of this report.



ANNEXURE - A

To, The Members, **ANUH PHARMA LIMITED** A 3 Shiv Sagar Estate, DR Annie Besant Road, Mumbai-400018.

Our report of even date is to be read along with this letter.

- 1. Maintenance of Secretarial records is the responsibility of the Management of the Company. Our responsibility is to express an opinion on these Secretarial records based on our audit.
- 2. We have followed the audit practices and processes as were appropriate to obtain reasonable assurance about the correctness of the contents of the Secretarial records. The verifications were done on test basis to ensure that correct facts are reflected in secretarial records. We believe that the processes and practices, we followed provide a reasonable basis for our opinion.
- 3. We have not verified the correctness and appropriateness of financial records and Books of Accounts of the company.
- 4. The compliance of the provisions of Corporate and other applicable laws, rules, regulations, standards is the responsibility of management. Our examination was limited to the verification of procedures on test basis.
- 5. The compliance of the Provisions of Corporate and other applicable Laws, Rules, Regulations, Standards is the responsibility of the Management. Our examination was limited to the verification of procedures on test basis.
- 6. The Secretarial Audit Report is neither anassurance as to the future viability of the Company nor of the efficiency or effectiveness with which the Management has conducted the affairs of the Company.

Place: Mumbai Date: 14.05.2022 Sanjaykumar Rasiklal Doshi

Company Secretary in practice C.P. No. : 7595

FCS No: 4171

Peer Review No.: \$1996MH018400

UDIN: F004171D000305340

## MANAGEMENT DISCUSSION AND ANALYSIS

## **INDUSTRY STRUCTURE & DEVELOPMENTS**

#### **Global Pharmaceutical Market**

The global pharmaceutical market is now estimated to be over USD 1.4 trillion and expected to grow at CAGR of about 4% to 5%.

Though the pharmaceutical industry is developing at rapid pace, the pharmaceutical manufacturing companies are confronted with enormous challenges such as:

Cost & Pricing, New Medicines & Therapy dosages, changing regulatory landscape & growing digitization.

Indian pharma market is expected to grow to USD 130 Billion by 2030 thereby emerging as the 6<sup>th</sup> largest pharmaceutical market globally by absolute size.

The growth of the pharmaceutical industry is globally driven by ageing population as well as about 1% increase in the global population at the same time.

## **Global Bulk Drugs Market**

Three segments - Branded Prescription drugs, Over-the-Counter (OTC) drugs and Generic Prescription drugs account for a majority of global bulk drug consumption.

The total global bulk drug consumption is expected to reach USD 215 billion by 2023 at a CAGR 6.5% during the forecast period out of which 80% is used for Branded Prescription drugs, 10% for OTC drugs and 10% for Generic Prescription drugs.

#### **Indian Bulk Drug Market**

India is expected to be the 3<sup>rd</sup> largest global markets for Bulk Drugs with a 7.5% increase in market share. There are 1150 bulk drug units producing about 350 important Bulk Drugs. The market analyst forecast the API markets in India to grow at a CAGR of 11% over the period of 2021-2025.

## **OPPORTUNITIES, THREATS AND OUTLOOK**

Anuh Pharma Ltd. will be able to place itself in a strong position by expanding strategically, increasing its manufacturing capacities and enhancing capacities across the organization. The Company is looking at different opportunities in untapped markets and also across a value chain. It plans for alliances with business associates in the global market, giving a huge boost to the selective products that it already deals in.

We are fully conscious of our responsibility toward our customers. Our efforts are directed toward the fulfillment of customer satisfaction through the quality of products. As the consolidation of this industry gains momentum, the need to develop a dedicated team of skilled manpower assumes urgency and importance.

We will continue to focus on training and motivation of manpower so as to develop teams of qualified and skilled personnel to effectively discharge their responsibilities in a number of projects and activities. It is, in this context, which we have been working towards promoting the skills and professionalism of our employees to cope with and focus on the challenges of change and growth.

#### Manufacturing

Anuh Pharma Ltd is well positioned to service its existing and potential markets through its manufacturing operations at Tarapur in Maharashtra.

The Company enjoys cGMP approvals and all the facilities are built and operated according to cGMP (current Good Manufacturing Practices).

The Company is approved by EDQM for the products Erythromycin Base, Erythromycin Ethyl Succinate, & Pyrazinamide. The Company has also got approval from WHO PQ Geneva authorities for Pyrazinamide and Sulfadoxine. The Company is also approved by COFEPRIS, Mexico for Erythromycin Stearate, Erythromycin Estolate, Erythromycin Ethyl Succinate. The company has received USFDA and CEP for Ambroxol Hydrochloride during 2019-2020.

The Company has also received plant approvals from several MNCs.

#### **Expansion**

We are pleased to inform that we have successfully commissioned our new expansion project and started commercial production in December, 2019.

### Quality

Quality is the key factor for any API business and Anuh Pharma Ltd. enjoys a high reputation for quality. An independent Quality Assurance team headed by Doctorate and Senior Chemists ensures this function. A number of sophisticated instruments like HPLC, GC, IR Spectrophotometer, etc., are installed in QC department.

#### **MEDIUM TERM STRATEGY & LONG TERM STRATEGY**

### **Medium Term Strategy:**

Our Company has completed 33 years of start up of production.

All the manufacturing departments, marketing departments etc. are sufficiently matured to take up new challenges in the medium term.

We propose to start 11 (Eleven) new products in the medium term and long term and apply for regulatory approvals like EDQM, USFDA etc.

For this purpose our R & D department is absolutely ready and they already have a few products queued up to take up for validation batches and commercial batches in the new plant commissioned in December 2019.

## Long Term Strategy:

India is poised to become the 2<sup>nd</sup> largest producers of API in the world.

Our Company is still dependent on Intermediates mainly from China and other countries we will definitely look forward for backward integration in long term.

We also need to improve the manufacturing processes to reduce the solvent load and formation of other by-products.

This will also help us in reducing the pollution load and ultimately reducing the final product cost.

#### **RISKS AND CONCERNS**

India imports huge quantity of crude oil and variation in crude oil prices would always be an area of concern. The Company is planning to install greener technologies like briquette fired boilers, economizers etc. to save power and fuel costs.

The volatility of exchange rate of rupee against US dollar can have significant impact on the Company's profitability because approx. 50% of its sales consist of exports. However natural hedge mitigates the risk to large extent due to imports.

Macro economic conditions like currency variations, rise in crude prices and US dollar remittance issues in Africa do affect the export of our country. However, our presence in domestic sector such risks are mitigated to some extent.

#### FINANCIAL PERFORMANCE WITH RESPECT TO OPERATIONAL PERFORMANCE

The revenue from operations for the year ended March 31, 2022 amounted to Rs. 48,665 lakhs as against Rs. 43,196 lakhs for the previous year. Thus the income from operations of the Company has increased by about 12.66 % as compared to last year's revenue from operations.

During the year 2021-22 profit before tax as compared to last year has increased by 1.48 % from Rs. 3,855 lakhs to Rs. 3,912 lakhs and profit after tax has increased by 7.47 % from Rs. 2,844 lakhs to Rs. 3,056 lakhs.

The details of changes in key financial ratios are explained in the table below:

Ratios	FY 2021-22	FY 2020-21
Debtors Turnover Ratio (Days)	91	80
Inventory Turnover Ratio (Days)	78	79
Interest Coverage Ratio (Times)	41.71	26.80
Current Ratio (Times)	1.98	1.70
Debt Equity Ratio (Times)	0.01	0.07
Operating Margin Ratio (%)	20.16	22.44
Net Profit Margin (%)	6.21	6.43
Return on Net Worth (RONW) (%)	14.30	14.92

#### **INTERNAL CONTROL SYSTEMS & THEIR ADEQUACY**

The Company has strong and adequate internal control system suitable to its size and nature of business. We constantly upgrade our systems for incremental improvements.

The Audit Committee of the Board regularly reviews our system. The systems ensure protection of assets and proper recording of transactions. Internal audit is carried out by an independent chartered accountants' firm on quarterly basis.

The internal auditors' reports are regularly received by the Audit Committee. It is a regular practice to review the issues raised by Internal Auditors and statutory auditors by the Audit Committee.

## **RESEARCH & DEVELOPMENT**

During the month of April 2012 the Company had acquired an existing Research & Development Laboratory in Mahape, Navi Mumbai from a Spanish Company. This Research & Development Laboratory has three sections, i.e. Analytical Development Lab, Chemical Synthesis Lab and a Pilot Plant. Each section is equipped with latest and sophisticated equipments and machineries.

This will help us in intensifying our Research & Development activity with a view to enlarge our bulk drugs portfolio.

# MATERIAL DEVELOPMENTS IN HUMAN RESOURCES / INDUSTRIAL RELATIONS FRONT INCLUDING NUMBER OF PEOPLE EMPLOYED

#### **Human Resources**

Anuh Pharma Ltd. has always acknowledged importance of its human capital and fundamental source of its success. Consequently, the Company's HR department has enabled it to acquire, develop, motivate and maintain its skilled human resource.

The Company worked on its recruitment process at bringing about improvement in:

- 1. Speed at which talent is brought in.
- 2. Quality of talent with respect to competence and compatibility.
- 3. Cost of recruitment

#### **CAUTIONARY STATEMENT**

Certain statement in the management discussion and analysis may be forward looking within the meaning of applicable securities law and regulations and actual results may differ materially from those expressed or implied. Factors that would make differences to Company's operations include competition, price realisation, forex market, changes in government policies and regulations, tax regimes, economic development within India and the countries in which the Company conducts business and other incidental factors.



# CORPORATE GOVERNANCE REPORT

Report on Corporate Governance Report pursuant to Schedule V of SEBI (Listing Obligations and Disclosure Requirements) Regulations, 2015 ("Listing Regulations, 2015") for the Financial Year 2021-22.

### Company's Philosophy on Code of Corporate Governance

The Company believes that Corporate Governance envisages attainment of high level of transparency, accountability, fair and equal treatment of all shareholders, compliance with regulations, and sustainable value creation for all shareholders, ethical practices and integrity thereby assisting the top management of the Company in efficient conduct of its business.

The Company believes that its systems and actions must be integrated for enhancement of corporate performance resulting in maximization of shareholders' value in the long run, protection of the interest of its shareholders and employees and maintenance of cordial relationship with its customers and bankers. The Company gives due emphasis on regulatory compliances.

#### I. BOARD OF DIRECTORS

## (A) Composition and Category of Directors:

The Company's Board has an optimum combination of Executive and Non-Executive Directors including a Woman Director. The Board of Directors as at the end of March 31, 2022, comprised of 12 (Twelve) Directors, out of which 2 (Two) are Executive Directors, 5 (Five) are Non-Executive Directors and 5 (Five) are Independent Non-Executive Directors including one Woman Director with independent judgment in the deliberation and decision of the Board. The Chairman of the Board is a Non-Executive Independent Director.

The composition of the Board is in conformity with Regulation 17 of Listing Regulations read with Section 149 of the Companies Act, 2013 ("the Act").

None of the Directors on the Board is a Director in more than 7 listed entities. None of the Non – Executive Directors is an Independent Director in more than 7 listed entities as required under the Listing Regulations. Further, the Managing Director and the Executive Director do not serve as Independent Directors in any listed company. None of the Directors held Directorships in more than 20 Indian companies, with more than 10 public limited companies. None of the Directors on the Board is a member of more than 10 Committees or Chairman of 5 Committees (committees being Audit Committee and Stakeholder Relationship Committee) across all Public Companies in India, in which he/she is a Director. Necessary disclosures regarding their Committee positions have been made by all the Directors.

All Directors are in compliance with the limit on Directorships/Independent Directorships of listed companies as prescribed under Regulation 17A of the Listing Regulations.

Independent Directors are Non-executive Directors as defined under Regulation 16(1)(b) of the Listing Regulations read with Section 149(6) of the Act and the Rules framed thereunder. In terms of Regulation 25(8) of the Listing Regulations, they have confirmed that they are not aware of any circumstance or situation which exists or may be reasonably anticipated that could impair or impact their ability to discharge their duties. Based on the declarations received from the Independent Directors, the Board of Directors has confirmed that they meet the criteria of independence as mentioned under Regulation 16(1)(b) of the Listing Regulations and that they are independent of the management. Further, the Independent Directors have included their names in the data bank of Independent Directors maintained with the Indian Institute of Corporate Affairs in terms of Section 150 of the Act read with Rule 6 of the Companies (Appointment & Qualification of Directors) Rules, 2014.

#### (B) Skills / Expertise / Competencies of the Board of Directors

The following are the list of core skills / expertise / competencies identified by the Board of Directors as required in the context of the Company's business and that the said skills are available with the Board Members:

- Knowledge on Company's businesses (Active Pharmaceutical Ingredients & Bulk Drugs), policies and culture (including the Mission, Vision and Values) major risks / threats and potential opportunities and knowledge of the industry in which the Company operates;
- ii) Behavioral skills attributes and competencies to use their knowledge and skills to contribute effectively to the growth of the Company;
- iii) Business Strategy, Sales & Marketing, Corporate Governance, Forex Management, Administration, Decision Making;
- iv) Financial and Management skills;
- v) Technical / Professional skills and specialized knowledge in relation to Company's business.

In the opinion of Board, the Independent Directors of the Company fulfill the conditions specified in SEBI (LODR) and Companies Act, 2013 and are independent of the management.

## (C) Attendance of the Directors at the Board Meetings and 61st AGM

The Board of Directors met 6 (Six) times during the year under review and the maximum time gap between two Board meetings was less than 120 days. The minutes of the meetings of all the Board and Committees are circulated to all the Directors after incorporating the comments of the Directors. The Meetings of the Board of Directors were held on various dates as follows:

(1) May 21, 2021 (2) August 06, 2021 (3) November 10, 2021 (4) January 21, 2022 (5) February 04, 2022 & (6) March 21, 2022. Detailed agenda notes and the information required to be given in terms of Business on the agenda were circulated in advance to all the Directors of the Company. The Directors including Non-Executive Directors actively participated in the Board Meeting. Attendance of Directors at the Board and Shareholders' Meeting during the financial year 2021-22:

Sr. No.	Name of the Director	Designation	Category#	No. of Board Meetings held during the year	No. of Board Meetings attended during the year	Attendance at last AGM Held on August 19, 2021
1.	Mr. Jasvantlal G. Shah	Chairman	INED	6	6	Yes
2.	Mr. Bipin N. Shah	Vice Chairman	NED	6	6	Yes
3.	Mr. Ritesh B. Shah	Joint Managing Director	ED	6	5	Yes
4.	Mr. Vivek B. Shah	Joint Managing Director	ED	6	6	Yes
5.	Mr. Lalitkumar P. Shah	Director	PNED	6	3	Yes
6.	Mr. Bharat N. Shah	Director	PNED	6	6	Yes
7.	Mr. Arun L. Todarwal	Director	INED	6	6	Yes
8.	Mr. Sandeep M. Joshi	Director	INED	6	5	Yes
9.	Mr. Harmanbhai T. Patel	Director	INED	6	6	Yes
10.	Dr. (Ms.) Mita C. Dixit	Director	NED	6	6	Yes
11.	Mr. Samir J. Shah	Director	NED	6	5	Yes
12.	Mr. Ketan L. Shah	Director	NED	6	5	Yes

# INED - Independent Non - Executive Director, ED - Executive Director, PNED - Promoter Non - Executive Director, NED - Non-Executive Director.



(A) The details of Directorships, relationship inter-se, shareholding in the Company, number of Directorships and Committee Chairmanships/Memberships held by them in other public companies as on March 31, 2022 are detailed below:

Sr. No.	Name of the Director	Total No. of Directorships	Names of the listed entities where he/ she is a Director & Category	No. of Committee Memberships	No. of Committee Chairmanships	No. of shares held in the Company
1.	Mr. Jasvantlal G. Shah	NIL	NIL	NIL	NIL	4608
2.	Mr. Bipin N. Shah	NIL	NIL	NIL	NIL	3115860
3.	Mr. Lalitkumar P. Shah	1	NIL	NIL	NIL	4414566
4.	Mr. Bharat N. Shah	1	NIL	NIL	NIL	1819824
5.	Mr. Arun L. Todarwal	4	Independent Director in:  1) Welspun India Limited.  2) Welspun Global Brands Limited.	1	3	1100
6.	Mr. Harmanbhai T. Patel	NIL	NIL	NIL	NIL	NIL
7.	Mr. Sandeep M. Joshi	NIL	NIL	NIL	NIL	NIL
8.	Dr. (Ms.) Mita C. Dixit	1	Hindustan Construction Company Limited	1	NIL	70
9.	Mr. Samir J. Shah	1	NIL	NIL	NIL	842502
10.	Mr. Ketan L. Shah	1	NIL	NIL	NIL	239500
11.	Mr. Ritesh B. Shah	1	NIL	NIL	NIL	1155404
12.	Mr. Vivek B. Shah	NIL	NIL	NIL	NIL	1170000

#### Notes:

- 1. Mr. Bipin Shah & Mr. Bharat Shah are brothers, Mr. Lalitkumar Shah is father of Mr. Ketan Shah, Mr. Bipin Shah is father of Mr. Ritesh Shah and Mr. Vivek Shah and Mr. Vivek Shah and Mr. Vivek Shah are brothers. There is no other inter-se relationship among the Directors.
- 2. Excludes Directorships held in private companies, foreign companies and companies under section 8 of the Companies Act, 2013 and Anuh Pharma Ltd.
- 3. Excludes Committee Memberships / Chairmanships of Anuh Pharma Ltd., private companies, foreign companies and companies under section 8 of the Companies Act, 2013. Only Audit Committees and Stakeholders' Relationship Committees are considered as per the provisions of Regulation 26 of the Listing Regulations, 2015.
- (B) Information required under Regulation 36(3) of the Listing Regulations, 2015 on Director seeking appointment / re-appointment:

## 1) MR. BHARAT N. SHAH

Name of the Director	Mr. Bharat N. Shah
DIN	00083354
A Brief Resume & nature of his expertise in specific functional areas	Mr. Bharat Shah aged 76 years is a Commerce Graduate. He has about 5 decades of experience in Pharma Industry and is involved with the SK Group's various business activities like Pharmaceutical formulation / API manufacturing, exports, R&D etc.
Disclosure of relationships between Directors inter-se	Mr. Bharat Shah is brother of Mr. Bipin Shah (Vice Chairman).

Name of the Director	Mr. Bharat N. Shah
Names of listed entities in which the person also holds the Directorship and the membership of Committees of the Board	
Number of shares held	1819824

#### II. AUDIT COMMITTEE

#### Terms of Reference:

The terms of reference of the Audit Committee covers the areas mentioned in Section 177 of the Act and Regulation 18 read with Part C of Schedule II to the Listing Regulations. The terms of reference of the Audit Committee, inter-alia are as follows:

- i. Oversight of the Company's financial reporting process and the disclosure of its financial information to ensure that the financial statement is correct, sufficient and credible;
- ii. Recommending the appointment and removal of External Auditors, fixation of audit fee and approval for payment for any other services;
- iii. Reviewing the utilization of loans and /advances from/investment by the holding company in the subsidiary Company.
- iv. Review with the management and statutory auditors of the annual financial statements before submission to the Board with particular reference to:
  - (a) Matters required to be included in the Directors' Responsibility Statement to be included in the Board's Report in terms of clause (c) of sub-section (3) of Section 134 of the Act;
  - (b) Changes, if any, in accounting policies and practices and reasons for the same;
  - (c) Major accounting entries involving estimates based on the exercise of judgment by management;
  - (d) Significant adjustments made in the financial statements arising out of audit findings;
  - (e) Compliance with listing and other legal requirements relating to financial statements;
  - (f) Disclosure of any related party transactions;
  - (g) Modified opinion(s) in the draft audit report;
- v. Review of the quarterly and half yearly financial results with the management and the statutory auditors;
- vi. Examination of the financial statement and the auditors' report thereon;
- vii. Review and monitor statutory auditor's independence and performance and effectiveness of audit process;
- viii. Approval or any subsequent modification of transactions with related parties;
- ix. Scrutiny of inter-corporate loans and investments;
- x. Review of valuation of undertakings or assets of the company wherever it is necessary;
- xi. Evaluation of Internal Financial Controls and Risk Management Systems;
- xii. Review with the Management, Statutory Auditors and the Internal Auditors about the nature and scope of audits and of the adequacy of internal control systems;



- xiii. Reviewing the adequacy of Internal Audit Function, if any, including the structure of the Internal Audit Department, staffing and seniority of the official heading the Department, reporting structure, coverage and frequency of Internal Audit;
- xiv. Reviewing the findings of any internal investigations by the Internal Auditors into matters where there is suspected fraud or irregularity or a failure of Internal Control Systems of a material nature and reporting the matter to the Board;
- xv. Review of the following information:
  - (1) Management Discussion and Analysis of financial condition and results of operations;
  - (2) Statement of significant Related Party Transactions (as defined by the Audit Committee), submitted by Management;
  - (3) Management letters / letters of Internal Control weaknesses issued by the Statutory Auditors;
  - (4) Internal Audit Reports relating to Internal Control weaknesses;
  - (5) the appointment, removal and terms of remuneration of the Chief Internal Auditor;
  - (6) Statement of deviations:
    - (a) quarterly statement of deviation(s) including report of monitoring agency, if applicable, submitted to Stock Exchange(s) in terms of Regulation 32(1);
    - (b) annual statement of funds utilized for purposes other than those stated in the offer document/prospectus in terms of Regulation 32(7), if applicable.
- xvi. Carrying out any other function as may be referred to the Committee by the Board.
- xvii. Authority to review / investigate into any matter covered by Section 177 of the Companies Act, 2013 and matters specified in Part C of Schedule II of the Listing Regulations.
- xviii. Consider matters relating to Company's Code of Conduct and such matters as may be referred by the Board, from time to time.

The Audit Committee reviews all the information which is required to be mandatorily reviewed by it under the corporate governance.

#### **Internal Audit**

The Company has adequate Internal Control and Internal Audit system commensurate with its size and nature of its Business. The Internal Audit Plan is approved by the Audit Committee and the Internal Auditors directly present their reports to the Audit Committee for their consideration.

The Company has re-appointed SBU & Co., Chartered Accountants, (Firm Registration No. 102460W) as Internal Auditors of the Company for reviewing with the management quarterly and annual financial statements and other matters as covered under the Listing Regulations, 2015 and report to the Audit Committee.

## **Composition of the Audit Committee:**

A qualified and independent Audit Committee has been constituted by the Board in compliance with the requirements of Section 177 of the Act and Regulation 18 of the Listing Regulations. The Audit Committee of the Company comprises of Mr. Jasvantlal G. Shah, Chairman of the Committee, Mr. Arun Todarwal and Mr. Harmanbhai T. Patel all being Independent Directors and Mr. Bipin N. Shah, who is a Vice Chairman of the Company. All the Members of the Audit Committee have knowledge on financial matters and the Chairman of the Audit Committee was a Company Secretary in various large Indian and multi-national companies.

## **Meetings and Attendance:**

The Audit Committee met 4 (Four) times during the year under review and the gap between any two meetings did not exceed 120 days. The dates on which the Audit Committee Meetings held were May 21, 2021, August 06, 2021, November 10, 2021 and February 04, 2022. Requisite quorum was present at the above Meetings.

The composition of the Audit Committee and the details of the meetings attended by its members during the Financial Year ended March 31, 2022 are as under:

Name of the Director	Category of Directors	No. of Meeting held during the year	No. of Meeting attended during the year
Mr. Jasvantlal. G. Shah	Independent Non-Executive Director	4	4
Mr. Arun L. Todarwal	Independent Non-Executive Director	4	4
Mr. Bipin N. Shah	Non-Executive Director	4	4
Mr. Harmanbhai T. Patel	Independent Non-Executive Director	4	4

The Audit Committee meetings are usually attended by the Jt. Managing Directors & CFO, and the respective departmental heads, wherever required. The Company Secretary acts as the Secretary of the Audit Committee. The Statutory Auditors and Internal Auditors also attend the Audit Committee meetings by invitation.

All the recommendations of the Audit Committee made in the financial year 2021-22 have been accepted by the Board of Directors.

## **III. NOMINATION AND REMUNERATION COMMITTEE:**

## Terms of Reference:

In terms of the provisions Section 178 of the Companies Act, 2013 and Regulation-19 of Listing Regulations, 2015, the Board has constituted a Nomination and Remuneration Committee. Terms of reference of the Committee are as follows:

- a) Formulation of the criteria for determining qualifications, positive attributes and independence of a Director;
- b) Recommend to the Board a policy, relating to appointment and remuneration of the Directors, Key Managerial Personnel and Senior Management;
- c) Formulation of criteria for evaluation of Independent Directors and the Board;
- d) Devising a policy on Board diversity;
- e) To determine with delegated responsibility, the remuneration packages of individual executive directors, KMP's & SM's, including benefits in kind, including any compensation payable for loss or termination of office or appointment;
- f) Identifying persons who are qualified to become Directors and who may be appointed in Senior Management in accordance with the criteria laid down, recommend to the Board their appointment and removal.

The Company has formulated the Nomination and Remuneration Policy. The Nomination and Remuneration Policy of Anuh Pharma Limited is designed to attract, motivate and retain manpower in a competitive market. The policy reflects the Company's objectives for good Corporate Governance.

#### **Composition of the Nomination and Remuneration Committee:**

This Committee consists of 3 Directors i.e.

Mr. Arun L. Todarwal - Chairman of the Committee

Mr. Jasvantlal G. Shah - Member

Mr. Bharat N. Shah - Member

## **Meetings and Attendance:**

The Nomination and Remuneration Committee met 3 (Three) times during the year under review. The meetings were held on various dates as follows:

(1) May 21, 2021 (2) August 06, 2021 and (3) February 04, 2022.

The attendance of each member of Nomination and Remuneration Committee in the Committee Meetings is given below:

Name of the Director	Category of Directors	No. of Meeting held during the year	No. of Meeting attended during the year
Mr. Arun L. Todarwal	Independent Non-Executive Director	3	3
Mr. Jasvantlal. G. Shah	Independent Non-Executive Director	3	3
Mr. Bharat N. Shah	Non-Executive Director	3	3

#### **Performance Evaluation criteria for Independent Directors:**

The Nomination and Remuneration Committee has formulated the performance evaluation criteria in the Nomination and Remuneration Policy of the Company. Pursuant to the provisions of the Companies Act, 2013 and Regulation 17(10) of the Listing Regulations, 2015, the performance of the Board, its Committees, individual Directors, Chairman and Independent Directors was evaluated on the basis of a structured questionnaire as it was prepared after taking into consideration inputs received from the Directors, covering various aspects of the Board's functioning such as adequacy of the composition of the Board and its Committees, Board culture, execution and performance of specific duties, obligations and governance. The performance evaluation of the Independent Directors was carried out by the entire Board except the Independent Director being evaluated.

The Directors were asked to rate the performance on various parameters including a high degree of commitment to his responsibilities as an Independent Director, appears to be familiar with the business model of the Company and the industry it belongs to, he is aware of his role, rights and responsibilities as an Independent Director, he has been actively participating in the Board/Committee discussions and contributing to the decision-making process, he has been known to take initiative on matters of common interest of the Company and to exhibit sensitivity to the interest of all the stakeholders, he comes across as a person with expertise and experience, he keeps himself informed on the latest developments in corporate governance.

An Evaluation Report has been prepared by the Nomination and Remuneration Committee based on the evaluation done at the Independent Directors Meeting dated January 21, 2022 and Board Meeting dated January 21, 2022. The Directors expressed their satisfaction with the evaluation process.

#### IV. REMUNERATION OF DIRECTORS

## **Details of Remuneration**

The Board, within the overall limits approved by the Members, considered the matters with regard to review and approval of remuneration payable to the Executive and Non - Executive Directors of the Company. Details of remuneration to the Directors of the Company for the year ended March 31, 2022 are as follows:

Name of Director	Sitting Fees (₹)	Salary & Perquisites (₹)		2021-22
Mr. Ritesh Shah	N.A.	Salary & Perquisites	30,62,913/-	40,09,146/-
		Commission	NIL	NIL
		Total	30,62,913/-	40,09,146/-
Mr. Vivek Shah	N.A.	Salary & Perquisites	36,39,083/-	42,50,158/-
		Commission	NIL	NIL
			36,39,083/-	42,50,158/-

Name of Director	Sitting Fees (₹)	Salary & Perquisites (₹)	2021-22
Mr. Jasvantlal G. Shah	3,70,000/-		
Mr. Lalitkumar P. Shah	75,000/-		
Mr. Bipin N. Shah	3,10,000/-		
Mr. Bharat N. Shah	2,10,000/-		
Mr. Harmanbhai T. Patel	2,50,000/-		
Mr. Arun L. Todarwal	3,70,000/-		
Mr. Sandeep M. Joshi	1,25,000/-		
Ms. Mita C. Dixit	1,50,000/-		
Mr. Samir J. Shah	1,25,000/-		
Mr. Ketan Shah	1,25,000/-		

The criteria of making payments to Non-Executive Directors has been mentioned in the Nomination and Remuneration Policy of the Company as formulated by the Nomination and Remuneration Committee which is placed on the website of the Company i.e. <a href="https://www.anuhpharma.com">www.anuhpharma.com</a>. There has been no significant change in the Nomination and Remuneration Policy since last financial year.

## V. CORPORATE SOCIAL RESPONSIBILITY COMMITTEE:

The Corporate Social Responsibility (CSR) Committee has been constituted by the Board in compliance with the requirements of Section 135 of the Companies Act, 2013.

- (I) Brief description of terms of reference The terms of reference of the CSR Committee are:
  - a. Formulate and recommend to the Board, a CSR Policy including the Annual Action Plans for CSR Projects to be undertaken by the Company as specified in Schedule VII to the Act.
  - b. Recommend the amount to be spent on CSR activities referred to in clause (a).
  - c. Monitor implementation and adherence to the CSR Policy of the Company from time to time.
  - d. Such other activities as the Board of Directors determine as they may deem fit in line with CSR Policy.

The Board has adopted the CSR Policy as formulated and recommended by the Committee. The CSR Policy is available on the website of the Company at the web link: <a href="www.anuhpharma.com">www.anuhpharma.com</a>. The Annual Report on CSR activities for the financial year 2021-22 forms part of the Board's Report.

The composition of the CSR Committee and the details of the meetings attended by its members during the financial year ended March 31, 2022, are as under:

Name of the Member	Designation in Committee	Category of Directors	No. of meetings attended	No. of meetings held
Mr. Jasvantlal G. Shah	Chairman of the Committee	Independent Non-Executive Director	3	3
Mr. Arun L. Todarwal	Member	Independent Non-Executive Director	3	3
Mr. Bipin N. Shah	Member	Non-Executive Director	3	3

#### VI. STAKEHOLDER RELATIONSHIP COMMITTEE

The Stakeholder Relationship Committee has been constituted by the Board in compliance with the requirements of Section 178(5) of the Act and Regulation 20 of the Listing Regulations. The Stakeholder Relationship Committee consists of 4 (Four) Directors details of which are as follows:

Name of the Director	Designations	Composition
Mr. Bharat N. Shah	Non-Executive Director	Chairman of the Committee
Mr. Ketan L. Shah	Non-Executive Director	Member
Mr. Bipin N. Shah	Vice Chairman – Non-Executive Director	Member
Mr. Jasvantlal. G. Shah	Independent Non - Executive Director	Member

The Brief description of the Terms of Reference are as follows:

The terms of reference of the Stakeholders Relationship Committee (SRC) covers the areas mentioned in Section 178(5) of the Act and Regulation 20 read with Part D (B) of Schedule II to the Listing Regulations. The terms of reference of the SRC, inter-alia are as follows:

- 1. Resolving the grievances of the security holders of the Company
- 2. Approve the issue of duplicate share certificates either at meetings or through circular;
- 3. Review of measures taken for effective exercise of voting rights by shareholders;

No transfers were pending as on March 31, 2022. The Company has received total 1 complaint during the year under review. The same was redressed effectively. No complaint was pending as on March 31, 2022.

## VII. Risk Management Committee:

The Risk Management Committee is not applicable to the Company.

## **VIII. ANNUAL GENERAL MEETINGS:**

The details of the last three Annual General Meetings held are as follows:

Financial Year	Venue	Date & Time	Details of Special Resolutions passed
2018-19	Hall of Harmony, Nehru Centre, Dr. Annie Besant Road, Worli, Mumbai – 400 018	22/08/2019 At 03.00 PM	<ol> <li>Appointment of Mr. Harmanbhai Tulsibhai Patel (DIN: 07342390) as an Independent Director of the Company</li> <li>Approval of revision in remuneration. of Mr. Ritesh B. Shah (DIN: 02496729) Whole Time Director of the Company.</li> <li>Approval of revision in remuneration of Mr. Vivek B. Shah (DIN: 02878724) Whole Time Director of the Company.</li> </ol>
2019-20	3-A Shivsagar Estate, North Wing, Dr. Annie Besant Road, Worli, Mumbai 400 018 and through video conferencing		Continuation of Directorship of Mr. Bharat N. Shah (DIN: 00083354) who has attained the age of 75 years
2020-21	3-A Shivsagar Estate, North Wing, Dr. Annie Besant Road, Worli, Mumbai 400 018 and through video conferencing		<ol> <li>Appointment &amp; Re-designation of Mr. Ritesh B. Shah (DIN: 02496729) &amp; Mr. Vivek B. Shah (DIN: 02878724) as Joint Managing Directors of the Company.</li> <li>Revision in remuneration of Mr. Ritesh B. Shah (DIN: 02496729), Joint Managing Director of the Company.</li> <li>Revision in remuneration of Mr. Vivek B. Shah (DIN: 02878724), Joint Managing Director of the Company.</li> </ol>

#### IX. OTHER DISCLOSURES:

## **Related Party Transactions**

Disclosures on materially significant related party transactions i.e. transactions of the Company of material nature, with its Promoters, the Directors or the Management, their subsidiaries or relatives etc. that may have potential conflict with the interests of the Company at large. Policy on Transactions with Related Parties as approved by the Board is uploaded on the Company's website i.e. **www.anuhpharma.com**.

## Transfer of Unclaimed/Unpaid Amounts to the Investor Education and Protection Fund:

In accordance with the provisions of the Act, read with Investor Education Protection Fund Authority (Accounting, Audit, Transfer and Refund) Rules, 2016, as amended ('Rules'), the dividends, unclaimed for a period of seven years from the date of transfer to the Unpaid Dividend Account of the Company are liable to be transferred to the IEPF. Accordingly, unclaimed dividends of Shareholders for financial year 2014-15 lying in the unclaimed dividend account of the Company as on August 29, 2022 will be transferred to IEPF Account within one month from the said date. Further, the shares (excluding the disputed cases) pertaining to which dividend remains unclaimed for a consecutive period of seven years from the date of transfer of the dividend to the unpaid dividend account is also required to be transferred to the IEPF Authority established by the Central Government.

As per Rule 6 of Investor Education and Protection Fund Authority (Accounting, Audit, Transfer and Refund) Rules, 2016 ('Rules") read with Section 124 of the Act, intimations have been sent to shareholders concerned, requesting them to encash their unclaimed dividends failing which the unclaimed dividends and the corresponding shares held by them shall be transferred to IEPF Authority.

The following table gives information relating to outstanding dividend accounts and the dates when due for transfer to IEPF:

Sr. Nos.	Dividend Year	Type of Dividend	Dividend declared on	Tentative Date of Dividend amount to be transferred to IEPF
1.	2014-2015	Final	24/07/2015	29/08/2022
2.	2015-2016	Interim	11/03/2016	16/04/2023
3.	2015-2016	Final	23/09/2016	28/10/2023
4.	2016-2017	Final	22/09/2017	27/10/2024
5.	2017-2018	Final	03/08/2018	08/09/2025
6.	2018-2019	Final	22/08/2019	27/09/2026
7.	2019-2020	Interim	21/02/2020	27/03/2027
8.	2020-2021	Final	19/08/2021	25/09/2028

Shareholders are requested to get in touch with Registrar and Transfer Agent (RTA) for encashing the unclaimed dividend amount, if any, standing to the credit of their account.

During the financial year 2021-22, the Company has transferred following amounts and shares to Investor Education and Protection Fund Authority (IEPF):

Financial year	Amount of unclaimed dividend (₹)	Number of shares transferred
2013-14	158,391	50,230

Details of shares transferred have been uploaded on the Company's website at www.anuhpharma.com



## **Details of Non-compliance**

Details of non-compliance by the Company, penalties, and strictures imposed on the Company by the Stock Exchanges or SEBI or any statutory authority, on any matter related to capital markets, during the last three years – The appointment of Woman Director was delayed, after the resignation of the existing Woman Director, thereby non-compliance in Regulation 17(1) of SEBI (LODR) Regulation, 2015 has occurred. Therefore, the Company had paid penalty of Rs. 3,59,900/(Incl.18% GST)/- for a period of 61 days as per Circular No.: SEBI/HO/CFD/CMD/CIR/P/2018/77 dated May 03, 2018.

#### Details of compliance with mandatory requirements and adoption of the non-mandatory requirements

The Company has complied with all the mandatory requirements of the applicable provisions of the Listing Regulations relating to Corporate Governance.

# Details of utilization of funds raised through preferential allotment or qualified institutions placement as specified under Regulation 32 (7A)

The Company has not raised any funds through preferential allotment or qualified institutions placement as specified under Regulation 32 (7A).

## Vigil Mechanism / Whistle Blower Policy

As required by the provisions of Companies Act, 2013 and the Listing Regulations, 2015, the Company has established Vigil Mechanism and adopted Whistle Blower Policy to provide for adequate safeguards against victimization of employees and directors who avail of the vigil mechanism and also provide for direct access to the Chairman of the Audit Committee or the director nominated to play the role of Audit Committee. No employee has been denied access to the Chairman of the Audit Committee.

#### **Code of Conduct**

The Company is committed to conducting its business in conformity with ethical standards and applicable laws and regulations. The Code of Conduct for the Directors and Senior Management of the Company has been laid down by the Board and the same is posted on the website of the Company. All the Directors and Senior Management Personnel have affirmed their compliance with the said Code.

A declaration by the Joint Managing Director of the Company to this effect is given below.

## **Independent Directors:**

The Independent Directors of the Company have been appointed in terms of the requirements of the Act, the Listing Regulations and the Governance Guidelines for Board Effectiveness adopted by the Company. Formal letters of appointment have been issued to the Independent Directors and the terms and conditions of their appointment are disclosed on the Company's website at <a href="www.anuhpharma.com">www.anuhpharma.com</a>.

The Company has received declaration from the Independent Directors confirming that they meet the criteria of independence as prescribed under Section 149(6) of the Act read with Regulation 16(1)(b) of the Listing Regulations. In terms of Regulation 25(8) of the Listing Regulations, the Independent Directors have confirmed that they are not aware of any circumstances or situations which exist or may be reasonably anticipated that could impair or impact their ability to discharge their duties.

The Board is of the opinion that the Independent Directors fulfil the conditions specified in the Act and the Listing Regulations and that they are independent of the management.

In terms of Section 150 of the Act read with Rule 6 of the Companies (Appointment & Qualification of Directors) Rules, 2014, the Independent Directors have confirmed that they have enrolled themselves in the Independent Directors' Databank maintained with the Indian Institute of Corporate Affairs.

No Independent Director had resigned during the financial year 2021-22.

## **Prohibition of Insider Trading**

With a view to regulate trading in securities by the Directors and Designated Persons and pursuant to the SEBI (Prohibition of Insider Trading) (Amendment) Regulations, 2018, the Company put in place a framework for prohibition of insider trading in securities to strengthen the legal framework thereof the Company.

#### **Familiarization Program to Independent Directors**

Familiarisation Programme has been carried out by the Company for the Independent Directors details of which has been posted on the Company's website **www.anuhpharma.com**.

#### Secretarial Standards relating to the Meetings

During the year under review the Company has complied Secretarial Standard-1 on Meetings of the Board and Secretarial Standard -2 on General Meetings.

#### **Joint Managing Director & CFO Certification**

The Joint Managing Directors and Chief Financial Officer of the Company have certified to the Board, inter alia the accuracy of financial statements and adequacy of internal controls for the financial reporting purpose as required under Regulation 17(8) of the Listing Regulations, 2015 for the year ended March 31, 2022. The Compliance Certificate issued by Joint Managing Director and Chief Financial Officer of the Company as per the provisions of Regulation 17(8) and Part B of Schedule II of the Listing Regulations, 2015 is annexed as 'Annexure A' to the Corporate Governance Report.

## **Certificate from Practicing Company Secretary**

Certificate as required under Part C of Schedule V of Listing Regulations, received from Mr. Sanjay Doshi (CP No. 7595), from M/s. Sanjay Doshi & Associates, Practicing Company Secretaries, that none of the Directors on the Board of the Company have been debarred or disqualified from being appointed or continuing as directors of the Company by the Securities and Exchange Board of India/ Ministry of Corporate Affairs or any such statutory authority was placed before the Board of Directors at their meeting held on May 14, 2022. The same is annexed as 'Annexure B' to the Corporate Governance Report.

#### **Environment, Health and Safety Policy**

The Company has adopted Environment, Health and Safety Policy. The same is annexed as 'Annexure C' to the Corporate Governance Report.

#### **Recommendations of Committees of the Board**

There were no instances during the Financial Year 2021-22, wherein the Board had not accepted recommendations made by any committee of the Board.

#### **Total fees paid to Statutory Auditors of the Company**

Total fees of Rs. 7,00,000/- for financial year 2021-22, for all services, was paid by the Company to the statutory auditor.

# Disclosure relating to Sexual Harassment of Women at Workplace (Prevention, Prohibition and Redressal) Act, 2013

The Company has in place an effective mechanism for dealing with complaints relating to sexual harassment at workplace.



The details relating to the number of complaints received and disposed of during the financial year 2021-22 are as under:

- a. Number of complaints filed during the financial year: NIL
- b. Number of complaints disposed of during the financial year: NIL
- c. Number of complaints pending as on end of the financial year: NIL

## **Independent Directors' Meeting**

During the year under review, the Independent Directors met on January 21, 2022, inter alia, to discuss and review:

- Evaluation of the performance of Non-independent Directors and the Board of Directors as a whole.
- Evaluation of the performance of the chairperson of the Company, taking into account the views of the Executive and Non-Executive Directors.
- Evaluation of the quality, content and timelines of flow of information between the Management and the Board that is necessary for the Board to effectively and reasonably perform its duties.

#### **MEANS OF COMMUNICATION**

#### (a) Financial Results

The quarterly and annual financial results of the Company are uploaded on BSE Listing Centre in accordance with the requirements of Listing Regulations. The financial results are displayed on BSE website. The financial results are also published in 'Financial Express' (English) and 'Mumbai Lakshadeep' (Marathi) newspapers and posted on the Company's website at <a href="www.anuhpharma.com">www.anuhpharma.com</a>. In terms of the Listing Regulations, the Company has a designated email ID for dealing with Investors' complaints viz., <a href="mailto:anuh@sk1932.com">anuh@sk1932.com</a>.

## (b) Annual Report

Pursuant to the MCA circulars and SEBI Circulars, the Annual Report for FY 2021-22 containing the Notice of AGM was sent through e-mails to all those Members whose e-mail IDs were registered with the Company/ Depository Participants.

#### (c) Press Release/ Analyst Call

The official media releases and presentations made to Institutional Investors / Analysts and audio recording of Analyst Calls, and transcripts are posted on the Company's website.

## (d) Communication related to Dividend and updation of records

The Company issues various reminder letters to Stakeholders whose dividend is outstanding and those whose shares are liable to transfer to IEPF. The Company has issued letters to the shareholders asking to update their KYC.

### **GENERAL SHAREHOLDER INFORMATION**

## A. Annual General Meeting

Day : Friday

Date : August 05, 2022

Time : 4:30 PM

Venue/Medium : Through Video Conferencing facility

## B. Financial Year

The Company follows Accounting financial year which starts from the 1st April and ends on 31st March.

## C. Financial Calendar for the financial year 2022-23 (Tentative)

QuarterPeriodPublications of ResultsFirstApril 2022 - June 2022August 14, 2022SecondJuly 2022 - September 2022November 11, 2022ThirdOctober 2022 - December 2022February 14, 2023FourthJanuary 2023- March 2023 (Full Audited Accounts)May 30, 2023

D. Date of Book Closure : Friday, August 05, 2022

E. Dividend Payment : Final Dividend of Rs. 1.75/- per share i.e. 35% on the Equity Shares of

face value of Rs. 5/- each of the Company has been recommended for the financial year 2021-22 subject to the approval of the Members at the

ensuing 62<sup>nd</sup> Annual General Meeting of the Company.

E. Listing on Stock Exchanges : The Company's Equity Shares are listed on BSE Limited and the

Company has paid the necessary listing fees for the Financial Year

2022-23.

**F. Stock Code** : 506260

G. ISIN Number for NSDL & CDSL : INE489G01022

H. Market Price Data : High & Low during each month in the last Financial Year i.e. FY 2021-22

(given below).

Month	High Price (₹)	Low Price (₹)	
April-2021	149.50	90.50	
May-2021	166.45	125.00	
June-2021	152.00	128.05	
July-2021	154.90	134.50	
August-2021	154.30	109.85	
September-2021	124.90	113.90	
October-2021	118.80	103.50	
November-2021	115.95	100.65	
December-2021	107.65	99.00	
January-2022	129.45	104.75	
Feb-2022	115.50	94.05	
Mar-2022	101.80	84.60	



## I. Registrars & Transfer Agent : Bigshare Services Private Limited

Office No S6-2, 6th Floor, Pinnacle Business Park, Next to Ahura Centre, Mahakali Caves Road,

Andheri (East) Mumbai – 400093 Email: <u>investor@bigshareonline.com</u> Website: <u>www.bigshareonline.com</u>

## J. Share Transfer System:

All transfers received are processed by the Share Transfer Agents and Share Transfer Register is sent to the Company for approval. The Stakeholder Relationship Committee Comprising Directors considers and approves the same. Thereafter, the Share Transfer Agents carry out necessary endorsements on the share certificates and dispatch the same to the transferees.

## K. Distribution of Shareholding:

The Distribution of Shareholding as on March 31, 2022 was as under:

Categoty	No. of Shareholders	% of total Shareholders	No. of Shares Capital held	% of Shareholding
Upto 5000	19700	91.0351	16553460	6.6066
5001 - 10000	865	3.9972	6588135	2.6294
10001 - 20000	470	2.1719	6851130	2.7343
20001 - 30000	197	0.9104	4995420	1.9937
30001 - 40000	99	0.4575	3480320	1.3890
40001 - 50000	68	0.3142	3123635	1.2467
50001 - 100000	116	0.5360	8132305	3.2457
100001 and above	125	0.5776	200835595	80.1547
Total	21640	100.0000	250560000	100.0000

## Shareholding Pattern as on March 31, 2022

Category	Total Shareholders	Shares	% of Shareholding
CLEARING MEMBER	50	76794	0.15
CORPORATE BODIES	83	591248	1.18
CORPORATE BODIES (PROMOTER CO)	1	95844	0.19
FOREIGN PROMOTERS	1	7200	0.01
IEPF	1	39882	0.08
NON NATIONALISED BANKS	1	150	0.00
NON RESIDENT INDIAN	298	260175	0.52
OTHER DIRECTORS	3	5778	0.01
PROMOTERS	11	18800362	37.52
PROMOTERS IMMEDIATE RELATIVES	32	16388902	32.70
PUBLIC	21159	13845665	27.63
TOTAL	21640	50112000	100.00

Dematerialization of Shares: 49776282 Equity Shares equivalent to 99.33% of the total paid-up Equity Capital have been in dematerialized form as on March 31, 2022.

The Company does not have outstanding global depository receipts or American depository receipts or warrants or any convertible instruments, conversion date and likely impact on equity.

L. Credit Ratings and any revisions thereto for debt instruments or any fixed deposit programme or any scheme or proposal involving mobilization of funds, whether in India or abroad:

The Company has not issued any debt instruments and does not have any fixed deposit programme or any scheme or proposal involving mobilization of funds in India or abroad during the financial year ended March 31, 2022.

## M. Plant Locations:

Factory: R & D Division:

E-17/3 & 17/4, E-18 MIDC, A-514, TTC Industrial Area, MIDC, Mahape,

Tarapur, Boisar, Navi Mumbai - 400 701
Dist. Palghar - 401 506 Tel: +91-22-4119 3333
Tel: +91-7410055574 / 75 Fax: +91-22-4119 3300

Email: research@anuhpharma.com

Web: www.aplrnd.com

## N. Company Secretary & Compliance Officer

 Name
 :
 Bharat Gangani

 E-Mail ID
 :
 anuh@sk1932.com

 Tel. No.
 :
 +91-22-6622 7575

 Fax No.
 :
 +91-22-6622 7600

#### O. Address for Correspondence

3-A, Shivsagar Estate, North Wing, Dr. Annie Besant Road, Worli, Mumbai - 400 018

Tel. No. : +91-22-6622 7575

Fax No. : +91-22-6622 7600

Email : anuh@sk1932.com;

Website : www.anuhpharma.com

#### Declaration

I, Ritesh Shah, Joint Managing Director of Anuh Pharma Limited, hereby declare that all the Members of the Board of Directors and the Senior Management Personnel have affirmed compliance with the Code of Conduct, applicable to them as laid down by the Board in terms of Regulation 26(3) of the Listing Regulations, 2015 entered into with the Stock Exchange for the year ended March 31, 2022.

#### **Registered Office:**

CIN: L24230MH1960PLC011586 3-A, Shiv Sagar Estate, North Wing,

Dr. Annie Besant Road, Worli, Mumbai - 400 018

Web: www.anuhpharma.com; Email: anuh@sk1932.com

Tel: +91-22 6622 7575; Fax: +91-22 6622 7600

Place : Mumbai Date : May 14, 2022



#### **ANNEXURE A**

#### **COMPLIANCE CERTIFICATE**

(Pursuant to the Regulation 17 (8) of Securities and Exchange Board of India (Listing Obligations and Disclosure Requirements) Regulations, 2015)

- A. We hereby certify that we have reviewed financial statements and the cash flow statement for the year 2021-22 and that to the best of our knowledge and belief:
  - 1) these statements do not contain any materially untrue statement or omit any material fact or contain statements that might be misleading;
  - these statements together present a true and fair view of the listed entity's affairs and are in compliance with existing accounting standards, applicable laws and regulations.
- B. There are, to the best of our knowledge and belief, no transactions entered into by the listed entity during the year 2021-22 which are fraudulent, illegal or violative of the listed entity's code of conduct.
- C. We accept responsibility for establishing and maintaining internal controls for financial reporting and that we have evaluated the effectiveness of internal control systems of the listed entity pertaining to financial reporting and we have disclosed to the auditors and the audit committee, deficiencies in the design or operation of such internal controls, if any, of which we are aware and the steps we have taken or propose to take to rectify these deficiencies.
- D. We have indicated to the auditors and the Audit committee:
  - significant changes in internal control over financial reporting during the year 2021-22;
  - significant changes in accounting policies during the year 2021-22 and that the same have been disclosed in the notes to the financial statements; and
  - 3) instances of significant fraud of which we have become aware and the involvement therein, if any, of the management or an employee having a significant role in the listed entity's internal control system over financial reporting.

For Anuh Pharma Limited

Sd/
Sitesh Shah

Joint Managing Director

For Anuh Pharma Limited

#### **ANNEXURE - B**

#### **CERTIFICATE OF NON-DISQUALIFICATION OF DIRECTORS**

(Pursuant to Regulation 34(3) and Schedule V Para C clause (10) (i) of the SEBI (Listing Obligations and Disclosure Requirements) Regulations, 2015)

To
The Members of **Anuh Pharma Limited**A 3 Shiv Sagar Estate, Dr. Annie Besant Road,
Mumbai 400018

We have examined the relevant registers, records, forms, returns and disclosures received from the Directors of **Anuh Pharma Limited** bearing **CIN L24230MH1960PLC011586** (hereinafter referred to as 'the Company'), produced before us by the Company for the purpose of issuing this Certificate, in accordance with Regulation 34(3) read with Schedule V Para-C Sub clause 10(i) of the Securities Exchange Board of India (Listing Obligations and Disclosure Requirements) Regulations, 2015.

In our opinion and to the best of our information and according to the verifications (including Directors Identification Number (DIN) status at the portal www.mca.gov.in) as considered necessary and explanations furnished to us by the Company and its officers, we hereby certify that none of the Directors on the Board of the Company as stated below for the financial year ending on March 31, 2022 have been debarred or disqualified from being appointed or continuing as Directors of companies by the Securities and Exchange Board of India, Ministry of Corporate Affairs, or any such other Statutory Authority.

DIN DD	Full Name	Designation	Date of Appointment
00372600	Mr. Jasvantlal Girdharlal Shah	Director	09/08/1995
00083244	Mr. Bipin Nemchand Shah	Director	01/04/2009
00396345	Mr. Lalit Popatlal Shah	Director	29/10/1980
00083354	Mr. Bharat Nemchand Shah	Director	29/10/1980
00020916	Mr. Arun Todarwal Lalchand	Director	24/10/2008
00516409	Mr. Sandeep Madhusudan Joshi	Director	22/08/2019
00157396	Mr. Samir Jayantilal Shah	Director	09/08/2016
00083326	Mr. Ketan Lalit Shah	Director	09/08/2016
02496729	Mr. Ritesh Bipin Shah	Joint Managing Director (Re-designated as Joint Managing Director w.e.f. 08/01/2021)	09/08/2016
02878724	Mr. Vivek Bipin Shah	Joint Managing Director (Re-designated as Joint Managing Director w.e.f. 08/01/2021)	09/08/2016
08198165	Ms. Mita Dixit	Director	08/02/2019
07342390	Mr. Harmanbhai Tulshibhai Patel	Director	22/05/2019

Ensuring the eligibility of for the appointment / continuity of every Director on the Board is the responsibility of the management of the Company. Our responsibility is to express an opinion on these based on our verification.

This certificate is neither an assurance as to the future viability of the Company nor of the efficiency or effectiveness with which the management has conducted the affairs of the Company.

For Sanjay Doshi & Associates

Sanjaykumar Rasiklal Doshi

Company Secretary in practice FCS No: 4171

CP No:7595

Peer Review No.: S1996MH018400

UDIN: F004171D000305120



#### **ANNEXURE - C**

#### **ENVIRONMENT, HEALTH AND SAFETY POLICY**

We the management of Anuh Pharma Limited engaged in the Business of Manufacturing Active Pharmaceutical Ingredient (API) declare our intention and commitment to Environment, Health and Safety and compliance with all relevant statutory requirements.

We shall make all necessary arrangements to have organization set-up to carry out the declared policy by clearly assigning the responsibility at different levels to make the policy effective.

We shall strive for the involvement of entire workforce with honest intention of taking into account the health and safety performance of individuals at different levels while considering their career advancement and fixing the responsibility of the contractor, sub-contractors, transporters and other agencies entering premises for continual improvement towards our commitment.

We shall adopt relevant techniques and methods, such as safety audits and periodic risk assessment status of environment, health and safety and shall take all the required remedial measures.

We further reiterate our intention to integrate health and safety in all decisions including those dealing with purchase of Plant, Equipment's, Machinery and Material as well as selection and placement of personnel and make necessary arrangement of informing, educating, training and retraining of our own employees at different levels and the public, wherever required.

This policy shall be made widely known by making copies available to all workers including contract workers, apprentices, transport workers, suppliers, etc and by displaying the copies of the policy at conspicuous places in the language understood by majority of workers.

For Anuh Pharma Ltd.

Sd/- **Bipin Shah** Managing Director (DIN: 00083244) Format No: PA/F/032-00

Date: August 04, 2016

## CORPORATE GOVERNANCE COMPLIANCE CERTIFICATE

To
The Members of,
AnuhPharma Limited

We have examined the compliance of conditions of Corporate Governance by **Anuh Pharma Limited** ("the Company") for the year ended on March 31, 2022, as stipulated in Regulations 17 to 27 and clauses (b) to (i) of sub-regulation (2) of Regulation 46 and Para C, D and E of Schedule V of SEBI (Listing Obligations and Disclosure Requirements) Regulations, 2015.

The compliance of conditions of Corporate Governance is the responsibility of the management. Our examination was limited to procedures and implementation thereof, adopted by the Company for ensuring the compliance of the conditions of the Corporate Governance. It is neither an audit nor an expression of opinion on the financial statements of the Company.

In our opinion and to the best of our information and according to the explanations given to us, and representations made by the management, we certify that the Company, to the extent applicable, has complied with the conditions of Corporate Governance as stipulated in Regulations 17 to 27, clauses (b) to (i) of sub-regulation (2) of Regulation 46 and Para C, D and E of Schedule V of SEBI (Listing Obligations and Disclosure Requirements) Regulations, 2015.

We further state that such compliance is neither an assurance as to the future viability of the Company nor of the efficiency or effectiveness with which the management has conducted the affairs of the Company.

For Sanjay Doshi & Associates

## Sanjaykumar Rasiklal Doshi

Company Secretary in practice

FCS No: 4171 CP No: 7595

Peer Review No.: S1996MH018400

Place: Mumbai Dated: 14-05-2022

**UDIN**: F004171D000305175



## INDEPENDENT AUDITOR'S REPORT

To the Members of ANUH PHARMA LIMITED

#### Report on the Audit of the Financial Statements

#### **Opinion**

We have audited the financial statements of Anuh Pharma Limited (the Company), which comprise the Balance Sheet as at 31st March, 2022, and the Statement of Profit and Loss (including other comprehensive income), Statement of Changes in Equity and Statement of Cash Flows for the year then ended and a summary of significant accounting policies and other explanatory information.

In our opinion and to the best of our information and according to the explanations given to us, the aforesaid financial statements give the information required by the Act in the manner so required and give a true and fair view in conformity with the accounting principles generally accepted in India, of the state of affairs of the Company as at 31st March 2022, and its profit, total comprehensive income, the changes in equity and its cash flows for the year ended on that date.

## **Basis for Opinion**

We conducted our audit of the financial statements in accordance with the Standards on Auditing (SAs), as specified under Section 143(10) of the Act. Our responsibilities under those Standards are further described in the Auditor's Responsibilities for the Audit of the Financial Statements section of our report. We are independent of the Company in accordance with the Code of Ethics issued by the Institute of Chartered Accountants of India together with the ethical requirements that are relevant to our audit of the financial statements under the provisions of the Act and the Rules thereunder, and we have fulfilled our other ethical responsibilities in accordance with these requirements and the Code of Ethics. We believe that the audit evidence we have obtained is sufficient and appropriate to provide a basis for our audit opinion on the financial statements.

#### **Key Audit Matters**

Key audit matters are those matters that, in our professional judgment, were of most significance in our audit of the financial statements for the financial year ended 31st March 2022. These matters were addressed in the context of our audit of the financial statements as a whole, and in forming our opinion thereon, and we do not provide a separate opinion on these matters.

#### Revenue recognition

The Company's performance is dependent on proper accounting of revenue and is therefore susceptible to misstatement. Cut-off is the key assertion in so far as revenue recognition is concerned, since an inappropriate cut-off can result in material misstatement of results for the year.

## Auditor's response

Our audit procedures with regard to revenue recognition included testing controls, automated and manual, dispatches/deliveries, inventory reconciliations and assessing the recoverability of trade receivable balances, substantive testing for cutoffs and analytical review procedures.

## Other Information

The Company's management and Board of Directors are responsible for the other information. The other information comprises the information included in the Company's annual report, but does not include the financial statements and our auditors 'report thereon.

Our opinion on the financial statements does not cover the other information and we do not express any form of assurance conclusion thereon.

In connection with our audit of the financial statements, our responsibility is to read the other information and, in doing so, consider whether the other information is materially inconsistent with the financial statements or our knowledge obtained in the audit or otherwise appears to be materially misstated. If, based on the work we have performed, we conclude that there is a material misstatement of this other information, we are required to report that fact. We have nothing to report in this regard.

## Management's Responsibility for the Financial Statements

The Company's management and Board of Directors are responsible for the matters stated in Section 134(5) of the Act with respect to the preparation of these—financial statements that give a true and fair view of the state of affairs, profit / loss (including other comprehensive income), changes in equity and cash flows of the Company in accordance with the accounting principles generally accepted in India, including the Indian Accounting Standards (Ind AS) specified under Section 133 of the Act. This responsibility also includes maintenance of adequate accounting records in accordance with the provisions of the Act for safeguarding of the assets of the Company and for preventing and detecting frauds and other irregularities; selection and application of appropriate accounting policies; making judgments and estimates that are reasonable and prudent; and design, implementation and maintenance of adequate internal financial controls that were operating effectively for ensuring the accuracy and completeness of the accounting records, relevant to the preparation and presentation of the financial statements that give a true and fair view and are free from material misstatement, whether due to fraud or error.

In preparing the financial statements, management and Board of Directors is responsible for assessing the Company's ability to continue as a going concern, disclosing, as applicable, matters related to going concern and using the going concern basis of accounting unless management either intends to liquidate the Company or to cease operations, or has no realistic alternative but to do so.

Board of Directors is also responsible for overseeing the Company's financial reporting process.

#### Auditor's Responsibilities for the Audit of the Financial Statements

Our objectives are to obtain reasonable assurance about whether the financial statements as a whole are free from material misstatement, whether due to fraud or error, and to issue an auditor's report that includes our opinion. Reasonable assurance is a high level of assurance, but is not a guarantee that an audit conducted in accordance with SAs will always detect a material misstatement when it exists. Misstatements can arise from fraud or error and are considered material if, individually or in the aggregate, they could reasonably be expected to influence the economic decisions of users taken on the basis of these financial statements.

As part of an audit in accordance with SAs, we exercise professional judgment and maintain professional skepticism throughout the audit. We also:

- Identify and assess the risks of material misstatement of the financial statements, whether due to fraud or error, design
  and perform audit procedures responsive to those risks, and obtain audit evidence that is sufficient and appropriate to
  provide a basis for our opinion. The risk of not detecting a material misstatement resulting from fraud is higher than for
  one resulting from error, as fraud may involve collusion, forgery, intentional omissions, misrepresentations, or the override
  of internal control.
- Obtain an understanding of internal control relevant to the audit in order to design audit procedures that are appropriate
  in the circumstances. Under Section 143(3)(i) of the Act, we are also responsible for expressing our opinion on whether
  the company has adequate internal financial controls with reference to financial statements in place and the operating
  effectiveness of such controls.
- Evaluate the appropriateness of accounting policies used and the reasonableness of accounting estimates and related disclosures made by management.
- Conclude on the appropriateness of management's use of the going concern basis of accounting and, based on the audit
  evidence obtained, whether a material uncertainty exists related to events or conditions that may cast significant doubt on
  the Company's ability to continue as a going concern. If we conclude that a material uncertainty exists, we are required
  to draw attention in our auditor's report to the related disclosures in the financial statements or, if such disclosures
  are inadequate, to modify our opinion. Our conclusions are based on the audit evidence obtained up to the date of our
  auditors' report. However, future events or conditions may cause the Company to cease to continue as a going concern.



- Evaluate the overall presentation, structure and content of the financial statements, including the disclosures, and whether
  the financial statements represent the underlying transactions and events in a manner that achieves fair presentation.
- We communicate with those charged with governance regarding, among other matters, the planned scope and timing of
  the audit and significant audit findings, including any significant deficiencies in internal control that we identify during our
  audit.

We also provide those charged with governance with a statement that we have complied with relevant ethical requirements regarding independence, and to communicate with them all relationships and other matters that may reasonably be thought to bear on our independence, and where applicable, related safeguards.

From the matters communicated with those charged with governance, we determine those matters that were of most significance in the audit of the financial statements of the current period and are therefore the key audit matters. We describe these matters in our auditors' report unless law or regulation precludes public disclosure about the matter or when, in extremely rare circumstances, we determine that a matter should not be communicated in our report because the adverse consequences of doing so would reasonably be expected to outweigh the public interest benefits of such communication.

## Report on Other Legal and Regulatory Requirements

- 1. As required by the Companies (Auditors' Report) Order, 2020 ("the Order") issued by the Central Government of India in terms of Section 143(11) of the Act, we give in "Annexure" a statement on the matters specified in paragraphs 3 and 4 of the Order, to the extent applicable.
- A. As required by Section 143(3) of the Act, we report that:
  - (a) We have sought and obtained all the information and explanations which to the best of our knowledge and belief were necessary for the purposes of our audit.
  - (b) In our opinion, proper books of account as required by law have been kept by the Company so far as it appears from our examination of those books.
  - (c) The Balance Sheet, the Statement of Profit and Loss (including other comprehensive income), the Statement of Changes in Equity and the Statement of Cash Flows dealt with by this Report are in agreement with the books of account.
  - (d) In our opinion, the aforesaid financial statements comply with the Ind AS specified under Section 133 of the Act.
  - (e) On the basis of the written representations received from the directors as on 31st March, 2022 taken on record by the Board of Directors, none of the directors is disqualified as on 31st March, 2022 from being appointed as a director in terms of Section 164(2) of the Act.
  - (f) With respect to the adequacy of the internal financial controls with reference to financial statements of the Company and the operating effectiveness of such controls, refer to our separate Report in "Annexure B".
  - (g) With respect to the other matters to be included in the Auditor's Report in accordance with the requirements of section 197(16) of the Act, as amended:
    - In our opinion and to the best of our information and according to the explanations given to us, the remuneration paid by the Company to its directors during the year is in accordance with the provisions of section 197 of the Act.
  - (h) With respect to the other matters to be included in the Auditors' Report in accordance with Rule 11 of the Companies (Audit and Auditors) Rules, 2014, in our opinion and to the best of our information and according to the explanations given to us:
    - i. The Company has disclosed the impact of pending litigations as at 31st March, 2022 on its financial position in its financial statements;

- ii. The Company did not have any long-term contracts including derivative contracts for which there were any material foreseeable losses; and
- iii. There has been no delay in transferring amounts, required to be transferred, to the Investor Education and Protection Fund by the Company.
- iv. (a) The Management has represented that, to the best of its knowledge—and belief, no funds (which are material either individually or in the aggregate) have been advanced or loaned or invested ( either from borrowed funds or share premium or any other sources or kind of funds) by the Company to or in any other person or entity, including foreign entity ("Intermediaries"), with the understanding, whether recorded in writing or otherwise, that the Intermediary shall, whether, directly or indirectly lend or invest in other persons or entities identified in any manner whatsoever by or on behalf of the Company ("Ultimate Beneficiaries") or provide any guarantee, security or the like on behalf of the Ultimate Beneficiaries;
  - (b) The Management has represented, that, to the best of its knowledge and belief, no funds (which are material either individually or in the aggregate) have been received by the Company from any person or entity, including foreign entity ("Funding Parties"), with the understanding, whether recorded in writing or otherwise, that the Company shall, whether, directly or indirectly, lend or invest in other persons or entities identified in any manner whatsoever by or on behalf of the Funding Party ("Ultimate Beneficiaries") or provide any guarantee, security or the like on behalf of the Ultimate Beneficiaries;
  - (c) Based on the audit procedures that have been considered reasonable and appropriate in the circumstances, nothing has come to our notice that has caused us to believe that the representations under sub-clause (i) and (ii) of Rule 11 (e), as provided under (a) and (b) above, contain any material misstatement.
- v. The dividend declared or paid during the year by the Company is in compliance with Section 123 of the Act.

For JAYANTILAL THAKKAR & CO. CHARTERED ACCOUNTANTS (FIRM REG. NO. 104133W)

> VIRAL A. MERCHANT PARTNER MEMBERSHIP NO. 116279 UDIN: 22116279AIZAOV7058

PLACE: Mumbai DATE: 14<sup>TH</sup> MAY, 2022



## Annexure - A to the Independent Auditors' Report

The Annexure referred to in Independent Auditors' Report to the members of the Company on the financial statements for the year ended 31<sup>st</sup> March 2022, we report that:

- (i) (a) (A) The Company has maintained proper records showing full particulars, including quantitative details and situation of Property, Plant and Equipment and relevant details of right-of-use assets.
  - (B) The Company has maintained proper records showing full particulars of intangible assets.
  - (b) As explained to us, physical verification of the fixed assets was conducted by the management during the year. In our opinion, the frequency of physical verification is reasonable having regard to the size of the Company and the nature of its assets. No material discrepancies were noticed on such physical verification.
  - (c) According to the information and explanations given to us and on the basis of our examination of the records of the Company, the title deeds of immovable properties (other than properties where the company is the lessee and the lease agreements are duly executed in favour of the lessee) disclosed in the financial statements are held in the name of the Company.
  - (d) The Company has not revalued any of its Property, Plant and Equipment (including right-of-use assets) and intangible assets during the year.
  - (e) No proceedings have been initiated during the year or are pending against the Company as at March 31, 2022 for holding any benami property under the Benami Transactions (Prohibition) Act, 1988 (as amended in 2016) and rules made thereunder.
- (ii) (a) As explained to us physical verification of inventory has been conducted at reasonable intervals by the management, the coverage and procedure of such verification by the management is appropriate, and discrepancies (which is less than 10% in the aggregate for each class of inventory) noticed on such physical verification between physical stocks and book records were not material considering the operations of the Company and the same have been properly dealt with in the books of account.
  - (b) The company has been sanctioned working capital limits in excess of five crore rupees, in aggregate, from a bank on the basis of security of current assets; the quarterly returns or statements filed by the company with such bank are in agreement with the books of account of the Company.
- (iii) The Company has made investments, and granted unsecured loans to employees during the year, in respect of which:
  - (a) The Company has not provided any loans (other than loan to employees) or advances in the nature of loans during the year.
  - (b) In our opinion, the investments made and the terms and conditions of loans to employees, during the year are, prima facie, not prejudicial to the Company's interest.
  - (c) In respect of loans to employees granted by the Company, the schedule of repayment of principal and payment of interest has been stipulated and the repayments of principal amounts and receipts of interest are regular as per stipulation.
  - (d) In respect of loans to employees granted by the Company, there is no overdue amount remaining outstanding as at the balance sheet date.
  - (e) No loan to employees granted by the Company which has fallen due during the year, has been renewed or extended or fresh loans granted to settle the overdues of existing loans given to the same parties.
  - (f) The Company has not granted any loans to employees, either repayable on demand or without specifying any terms or period of repayment during the year. Hence, reporting under clause 3(iii)(f) is not applicable.

- (iv) In our opinion and according to the information and explanations given to us, the Company has complied with the provisions of section 185 and 186 of the Act, with respect to loans, investments and guarantees made.
- (v) In our opinion and according to the information and explanations given to us, the Company has not accepted any deposit or amounts which are deemed to be deposits from the public within the meaning of Section 73 to 76 of the Act, and the rules framed thereunder.
- (vi) We have broadly reviewed the books of account maintained by the Company in respect of products where, pursuant to the Rules made by the Central Government, the maintenance of cost records have been prescribed under Section 148 (1) of the Act, and are of the opinion that prima facie, the prescribed accounts and records have been made and maintained. We have not, however, made a detailed examination of the records with a view to determining whether they are accurate or complete.
- (vii) (a) According to the records of the Company and the information and explanations given to us, the Company has generally been regularly depositing with the appropriate authorities undisputed statutory dues including Goods and Service Tax, Provident Fund, Employees' State Insurance, Income tax, Sales-Tax, Service tax, Duty of Customs, Duty of Excise, Value added Tax, Cess and any other statutory dues applicable to it. There are no undisputed statutory dues as referred to above as at 31st March, 2022 outstanding for a period of more than six months from the date they become payable.
  - (b) According to the information and explanations given to us, the dues in respect of Income Tax, Sales Tax, Duty of Customs, Excise Duty and Service Tax that have not been deposited with the appropriate authorities on account of dispute and the forum where the disputes are pending are given below:-

Name of Statute	Nature of Dues	Amount ( Rs. in Lakhs)	Period to which the Amount Relates	Remarks
Bombay Sales Tax Act,1959	Sales Tax (Including Interest and Penalty)	12.66	1991-1992	Bombay High Court
Central Sales Tax Act,1956	Sales Tax (Including Interest and Penalty)	6.48	1991-1992	Bombay High Court
Bombay Sales Tax Act,1959	Sales Tax (Including Interest and Penalty)	3.97	1992-1993	Bombay High Court
Central Sales Tax Act,1956	Sales Tax (Including Interest and Penalty)	3.92	1992-1993	Bombay High Court
	TOTAL	27.03		
Income Tax Act,1961	Income Tax	27.78	A.Y. 2018-19	Commissioner of Income-tax (Appeals)

- (viii) There were no transactions relating to previously unrecorded income that have been surrendered or disclosed as income during the year in the tax assessments under the Income Tax Act, 1961 (43 of 1961).
- (ix) (a) Based on our audit procedures and according to the information and explanations given by the management, the Company has not defaulted in repayment of loans or other borrowings or in the payment of interest thereon to any lender.
  - (b) The Company has not been declared willful defaulter by any bank or financial institution or government or any government authority.
  - (c) On an overall examination of the financial statements of the Company, there are no term loans obtained during the current and previous year by the Company.
  - (d) On an overall examination of the financial statements of the Company, funds raised on short-term basis have, prima facie, not been used during the year for long-term purposes by the Company.

- (e) On an overall examination of the financial statements of the Company, the Company does not have any subsidiaries, associates or joint ventures. Hence reporting under clause 3(ix)(e) of the Order is not applicable.
- (f) On an overall examination of the financial statements of the Company, the Company does not have any subsidiaries, associates or joint ventures. Hence reporting under clause 3(ix)(f) of the Order is not applicable.
- (x) (a) During the year, the Company did not raise any money by way of initial public offer or further public offer (including debt instrument) and hence reporting under clause 3(x)(a) of the order is not applicable.
  - (b) During the year, the Company has not made any preferential allotment or private placement of shares or convertible debentures (fully or partly or optionally) and hence reporting under clause 3(x)(b) of the Order is not applicable.
- (xi) (a) No fraud by the Company and no material fraud on the Company has been noticed or reported during the year.
  - (b) No report under sub-section (12) of section 143 of the Companies Act has been filed in Form ADT-4 as prescribed under rule 13 of Companies (Audit and Auditors) Rules, 2014 with the Central Government, during the year.
  - (c) As represented by the management, there are no whistle blower complaints received by the company during the year.
- (xii) In our opinion and according to the information and explanations given to us, the Company is not a Nidhi company. Accordingly, paragraph 3(xii) of the Order is not applicable.
- (xiii) According to the information and explanations given to us and based on our examination of the records of the Company, transactions with the related parties are in compliance with sections 177 and 188 of the Act where applicable and details of such transactions have been disclosed in the financial statements as required by the applicable Indian Accounting Standards.
- (xiv) (a) In our opinion the Company has an adequate internal audit system commensurate with the size and the nature of its business.
  - (b) We have considered, the internal audit reports for the year under audit, issued to the Company during the year and till date, in determining the nature, timing and extent of our audit procedures.
- (xv) In our opinion during the year the Company has not entered into any non-cash transactions with its Directors or persons connected with its directors and hence provisions of section 192 of the Companies Act, 2013 are not applicable to the Company.
- (xvi) (a) In our opinion, the Company is not required to be registered under section 45-IA of the Reserve Bank of India Act, 1934. Hence, reporting under clause 3(xvi)(a), (b) and (c) of the Order is not applicable.
  - (b) In our opinion, there is no core investment company within the Group (as defined in the Core Investment Companies (Reserve Bank) Directions, 2016) and accordingly reporting under clause 3(xvi)(d) of the Order is not applicable.
- (xvii)The Company has not incurred cash losses during the financial year covered by our audit and the immediately preceding financial year.
- (xviii) There has been no resignation of the statutory auditors of the Company during the year.
- (xix) On the basis of the financial ratios, ageing and expected dates of realisation of financial assets and payment of financial liabilities, other information accompanying the financial statements and our knowledge of the Board of Directors and Management plans and based on our examination of the evidence supporting the assumptions, nothing has come to our attention, which causes us to believe that any material uncertainty exists as on the date of the audit report indicating that Company is not capable of meeting its liabilities existing at the date of balance sheet as and when they fall due within a period of one year from the balance sheet date. We, however, state that this is not an assurance as to the future viability of the Company. We further state that our reporting is based on the facts up to the date of the audit report and we neither



give any guarantee nor any assurance that all liabilities falling due within a period of one year from the balance sheet date, will get discharged by the Company as and when they fall due.

- (xx) (a) There are no unspent amounts towards Corporate Social Responsibility (CSR) on other than ongoing projects requiring a transfer to a Fund specified in Schedule VII to the Companies Act in compliance with second proviso to sub-section (5) of Section 135 of the said Act. Accordingly, reporting under clause 3(xx)(a) of the Order is not applicable for the year.
  - (b) There are no unspent amounts towards Corporate Social Responsibility (CSR) on ongoing projects requiring a transfer to a special account in compliance with the provision of sub-section (6) of section 135 of the said Act. Accordingly, reporting under clause 3(xx)(b) of the Order is not applicable for the year.

For JAYANTILAL THAKKAR & CO. **CHARTERED ACCOUNTANTS** (FIRM REG. NO. 104133W)

**VIRAL A. MERCHANT** 

**PARTNER** 

PLACE: Mumbai **MEMBERSHIP NO. 116279** DATE: 14TH MAY, 2022 UDIN: 22116279AIZAQV7058



### **Annexure - B to the Independent Auditors' Report**

# Report on the Internal Financial Controls under Clause (i) of Sub-section 3 of Section 143 of the Companies Act, 2013 ("the Act")

We have audited the internal financial controls over financial reporting of Anuh Pharma Limited ("the Company") as of 31st March, 2022 in conjunction with our audit of the financial statements of the Company for the year ended on that date.

### Management's Responsibility for Internal Financial Controls

The Company's management is responsible for establishing and maintaining internal financial controls based on the internal control over financial reporting criteria established by the Company considering the essential components of internal control stated in the Guidance Note on Audit of Internal Financial Controls over Financial Reporting issued by the Institute of Chartered Accountants of India ('ICAI'). These responsibilities include the design, implementation and maintenance of adequate internal financial controls that were operating effectively for ensuring the orderly and efficient conduct of its business, including adherence to company's policies, the safeguarding of its assets, the prevention and detection of frauds and errors, the accuracy and completeness of the accounting records, and the timely preparation of reliable financial information, as required under the Companies Act, 2013.

### **Auditors' Responsibility**

Our responsibility is to express an opinion on the Company's internal financial controls over financial reporting based on our audit. We conducted our audit in accordance with the Guidance Note on Audit of Internal Financial Controls over Financial Reporting (the "Guidance Note") and the Standards on Auditing, issued by ICAI and deemed to be prescribed under section 143(10) of the Companies Act, 2013, to the extent applicable to an audit of internal financial controls, both applicable to an audit of Internal Financial Controls and, both issued by the Institute of Chartered Accountants of India. Those Standards and the Guidance Note require that we comply with ethical requirements and plan and perform the audit to obtain reasonable assurance about whether adequate internal financial controls over financial reporting was established and maintained and if such controls operated effectively in all material respects.

Our audit involves performing procedures to obtain audit evidence about the adequacy of the internal financial controls system over financial reporting and their operating effectiveness. Our audit of internal financial controls over financial reporting included obtaining an understanding of internal financial controls over financial reporting, assessing the risk that a material weakness exists, and testing and evaluating the design and operating effectiveness of internal control based on the assessed risk. The procedures selected depend on the auditor's judgment, including the assessment of the risks of material misstatement of the financial statements, whether due to fraud or error.

We believe that the audit evidence we have obtained is sufficient and appropriate to provide a basis for our audit opinion on the Company's internal financial controls system over financial reporting.

### Meaning of Internal Financial Controls over Financial Reporting

A company's internal financial control over financial reporting is a process designed to provide reasonable assurance regarding the reliability of financial reporting and the preparation of financial statements for external purposes in accordance with generally accepted accounting principles. A company's internal financial control over financial reporting includes those policies and procedures that (1) pertain to the maintenance of records that, in reasonable detail, accurately and fairly reflect the transactions and dispositions of the assets of the company; (2) provide reasonable assurance that transactions are recorded as necessary to permit preparation of financial statements in accordance with generally accepted accounting principles, and that receipts and expenditures of the company are being made only in accordance with authorisations of management and directors of the company; and (3) provide reasonable assurance regarding prevention or timely detection of unauthorised acquisition, use, or disposition of the company's assets that could have a material effect on the financial statements.

### Inherent Limitations of Internal Financial Controls Over Financial Reporting

Because of the inherent limitations of internal financial controls over financial reporting, including the possibility of collusion or improper management override of controls, material misstatements due to error or fraud may occur and not be detected. Also, projections of any evaluation of the internal financial controls over financial reporting to future periods are subject to the risk



that the internal financial control over financial reporting may become inadequate because of changes in conditions, or that the degree of compliance with the policies or procedures may deteriorate.

### **Opinion**

In our opinion, to the best of our information and according to the explanations given to us, the Company has, in all material respects, an internal financial controls with reference to financial statements as at 31st March, 2022, based on the internal control over financial reporting criteria established by the Company considering the essential components of internal control stated in the Guidance Note on Audit of Internal Financial Controls Over Financial Reporting issued by the Institute of Chartered Accountants of India.

For JAYANTILAL THAKKAR & CO. CHARTERED ACCOUNTANTS (FIRM REG. NO. 104133W)

> VIRAL A. MERCHANT PARTNER MEMBERSHIP NO. 116279

UDIN: 22116279AIZAQV7058

PLACE: Mumbai DATE: 14<sup>TH</sup> MAY, 2022



# **BALANCE SHEET AS ON MARCH 31, 2022**

						(Rs. in Lakhs)
PA	RTICULA	RS		Note No.	As at March 31, 2022	As at March 31, 2021
1	ASSE1	rs				
	1 N	on-current Assets				
	(a	a) Fixed Assets				
	•	(i) Property, Plant and equipment		2	6,018.33	7,111.20
		(ii) Capital work-in-progress		2	10.00	<u>-</u>
		(iii) Intangible Assets		3	18.25	23.99
		(iv) Right of use assets		40	105.76	7.05
		, , , , , , , , , , , , , , , , , , ,			6,152.34	7,142.24
	(b	Financial Assets     (i) Investments		4	2,121.25	2,037.13
		(ii) Other Financial Assets		5	463.51	158.22
	(c			6	111.63	153.35
	•	Other Non Current Assets		O	-	100.00
	(0	) Other Non Guitent Assets	Total Non-Current Assets		8,848.73	9,490.94
	2 C	urrent Assets	Total Non-ourient Assets		0,040.73	3,430.34
	(a	a) Inventories		7	7,992.33	8,142.58
	(b	) Financial Assets			·	
	•	(i) Investments		8	2,146.89	1,101.45
		(ii) Trade receivables		9	13,570.83	10,686.08
		(iii) Cash and cash equivalents		10	379.58	219.84
		(iv) Other Bank balances		11	1,215.24	1,789.31
		(v) Loans and Advances		12	78.82	92.98
		(vi) Other financial assets		13	52.51	475.24
	(c	c) Other current assets		14	432.50	1,265.52
	,	,	Total Current Assets		25,868.70	23,773.00
			TOTAL ASSETS		34,717.43	33,263.94
Ш	EQUIT	Y AND LIABILITIES				<u> </u>
	Equity					
	(i)			15	2,505.60	2,505.60
	(ii			16	18,871.68	16,558.75
	TOTAL	EQUITY			21,377.28	19,064.35
	Liabilit	ies				
	1 N	ON-CURRENT LIABLITIES				
	(a	a) Financial Liaiblities				
	·	(i) Lease Liabilities		17	90.67	-
	(b	) Provisions		18	154.09	151.25
	(c	Deferred Tax Liabilities(Net)		19	4.81	101.41
			TOTAL NON-CURRENT LIABLITIES		249.57	252.66
	2 C	URRENT LIABLITIES				
	(a	Financial Liaiblities				
		(i) Borrowings		20	311.10	1,359.77
		(ii) Lease Liabilities		21	20.58	7.77
		(iii) Trade Payables:		22		
		Due to Micro and Small Enterp	rises		14.92	55.47
		Due to other than Micro and S	mall Enterprises		12,142.50	11,946.12
		(iv) Other financial liabilities		23	420.16	468.14
	(b	) Other current liabilities		24	175.58	99.83
	(0	c) Provisions		25	5.74	9.83
	(0	Current Tax Liabilities(Net)			-	-
			TOTAL CURRENT LIABLITIES		13,090.58	13,946.93
			TOTAL EQUITY AND LIABILITIES		34,717.43	33,263.94
SIG	NIFICAN'	T ACCOUNTING POLICIES AND NOTE	S TO THE ACCOUNTS	1 to 54		

The Notes referred to above form an integral part of the Financial Statements.

For JAYANTILAL THAKKAR & CO.

**Chartered Accountants** (Firm Reg. No. 104133W)

VIRAL A. MERCHANT

Partner

Membership No: 116279 Mumbai: 14th May, 2022

For ANUH PHARMA LTD.

RITESH SHAH

Joint Managing Director (DIN: 02496729)

DARSHAN RAMPARIYA Chief Financial Officer Mumbai: 14<sup>th</sup> May, 2022

VIVEK SHAH

Joint Managing Director (DIN: 02878724) **BHARAT GANGANI** Company Secretary

JASVANTLAL SHAH

Chairman (DIN: 00372600)



# STATEMENT OF PROFIT AND LOSS FOR THE PERIOD ENDED ON MARCH 31, 2022

				(Rs. in Lakhs)
PAR	TICULARS	Note No.	As at March 31, 2022	As at March 31, 2021
- 1	Revenue from operations	26	48,664.62	43,196.01
II	Other Income	27	519.71	1,053.82
Ш	Total Revenue (I+II)		49,184.33	44,249.83
IV	Expenses:			
	Cost of materials consumed	28	35,171.18	32,400.19
	Purchases of Stock-in-Trade	29	3,082.53	348.31
	Changes in inventories of finished goods and work-in-progress	30	(485.63)	231.31
	Employee benefits expense	31	1,510.05	1,429.12
	Finance Cost	32	96.09	149.45
	Depreciation and other amortization expense	2 ,3& 40	1,195.97	1,507.58
	Other Expenses	33	4,701.94	4,328.73
	Total Expenses		45,272.13	40,394.69
V	Profit before tax (III-IV)		3,912.20	3,855.14
VI	Tax expense:			
	- Current tax		1,058.00	930.83
	- Deferred tax		(99.46)	65.01
	- Income tax of earlier years		(102.47)	-
	- MAT Credit (Entitlement)/ Utilised		-	15.67
			856.07	1,011.51
VII	Profit after Tax (V-VI)		3,056.13	2,843.63
VIII	Other comprehensive Income (OCI) ( net of tax)			
	(i) Items that will not be reclassified to profit or loss			
	- Remeasurement of Defined Benefit Plans		11.33	-
	- Income tax on above		(2.85)	-
	(ii) Items that will be reclassified to profit or loss		-	-
	Total Other comprehensive Income		8.48	-
	Total comprehensive income for the period (VII + VIII)		3,064.61	2,843.63
IX	Earnings per equity share:			
	Basic and Diluted	39	6.10	5.67
SIGN	IFICANT ACCOUNTING POLICIES AND NOTES TO THE ACCO	OUNTS	1 to 54	

The Notes referred to above form an integral part of the Financial Statements.

As per our report of even date attached

For JAYANTILAL THAKKAR & CO.

**Chartered Accountants** 

(Firm Reg. No. 104133W)

**VIRAL A. MERCHANT** 

Partner

Membership No: 116279

Mumbai: 14th May, 2022

For ANUH PHARMA LTD.

**RITESH SHAH** 

Joint Managing Director (DIN: 02496729)

**VIVEK SHAH** Joint Managing Director Chairman

(DIN: 02878724)

**JASVANTLAL SHAH** 

(DIN: 00372600)

DARSHAN RAMPARIYA BHARAT GANGANI

Chief Financial Officer Company Secretary

Mumbai: 14<sup>th</sup> May, 2022



# **CASH FLOW STATEMENT**

					(Rs. in Lakhs)
Parti	culars	Year end March 3		Year end March 3	ded on
(A)	CASH FLOW FROM OPERATING ACTIVITIES:				
	NET PROFIT BEFORE TAX		3,912.20		3,855.14
	Adjustment for:				
	Depreciation and Amortization	1,195.97		1,507.58	
	Finance Costs	96.09		149.45	
	Interest Income	(104.48)		(63.07)	
	Market to Market (gain) / loss on investment	(127.57)		(109.55)	
	Market to Market (gain) / loss on Derivative	-		0.31	
	Provision for Gratuity & Leave Encashment	39.54		52.44	
	Doubtful Debts Provision written back	(5.11)		(0.49)	
	Bad Debts Written Off	-		38.90	
	Dividend Income	(135.31)		(141.29)	
	Loss/(Profit) on Sale of fixed assets	(6.16)		3.21	
	Loss/(Profit) on Sale of Investment	(136.11)		(694.82)	
			816.86		742.67
	OPERATING PROFIT BEFORE WORKING CAPITAL CHANGES	-	4,729.06		4,597.81
	Adjustment for:				
	Trade and Other Receivables	(2,879.64)		(2,582.46)	
	Inventories	150.25		(1,993.83)	
	Other Financial Assets	720.89		(1,727.70)	
	Loans and Advances	14.16		19.73	
	Other Current Assets	833.02		(399.56)	
	Trade Payables	155.84		1,537.72	
	Other Financial Liabilities	30.32		72.82	
	Other current Liabilities	75.75		(379.58)	
	Gratuity & Leave Encashment paid	(29.46)		(45.42)	
		_	(928.87)		(5,498.28)
	CASH GENERATED FROM OPERATIONS		3,800.19		(900.47)
	Direct Taxes paid	(913.82)	(913.82)	(973.00)	(973.00)
	NET CASH FROM OPERATIONS	_	2,886.37	·	(1,873.47)
(B)	CASH FLOW FROM INVESTING ACTIVITIES:				
	(Purchase)/Sale of Investments [net]	(865.89)		5,621.56	
	Purchase of Property,Plant and Equipment and Capital Work in Progress	(161.48)		(615.38)	
	Sale of Property, Plant and Equipment	14.30		10.95	
	Interest Income	96.04		61.87	
	Dividend Income	135.31		141.29	
	NET CASH USED IN INVESTING ACTIVITIES		(781.72)		5,220.29

Parti	culars	Year en March 3		Year ended on March 31,2021	
(C)	CASH FLOW FROM FINANCING ACTIVITIES:				
	Total proceeds from Borrowings (net of repayments):				
	Secured Loans/Short Term Borrowings	(1,048.67)		(3,096.23)	
	Payment of Lease Liabilities	(33.53)		(55.02)	
	Finance Costs	(106.94)		(162.40)	
	Dividend paid (including tax thereon)	(755.77)		2.15	
	NET CASH FROM FINANCING ACTIVITIES		(1,944.91)		(3,311.50)
	NET INCREASE / (DECREASE) IN CASH AND CASH EQUIVALENTS (A + B + C)		159.74		35.32
	CASH AND CASH EQUIVALENT AS AT THE BEGINNING OF THE PERIOD		219.84		184.52
	CASH AND CASH EQUIVALENT AS AT THE END OF THE PERIOD		379.58		219.84

### Notes:

- Cash and Cash Equivalents: as per Note 10.
- Direct Taxes paid on income are treated as arising from Operating Activities and are not bifurcated between Investing and Financing Activities.
- Previous year's figures have been regrouped and/or reclassified, wherever deemed necessary.

As per our report of even date attached

For JAYANTILAL THAKKAR & CO.

Chartered Accountants (Firm Reg. No. 104133W)

**VIRAL A. MERCHANT** 

Partner

Membership No: 116279

Mumbai: 14th May, 2022

For ANUH PHARMA LTD.

RITESH SHAH VIVEK SHAH JASVANTLAL SHAH

DARSHAN RAMPARIYA BHARAT GANGANI

Chief Financial Officer Company Secretary

Mumbai: 14th May, 2022



# Statement of Changes in Equity for the year ended As at March 31 2022

### (a) Equity share capital

	No. of Shares	(₹ in Lakhs)
Balance as at 31st March 2020	2,50,56,000	1,252.80
Changes in equity share capital	2,50,56,000	1,252.80
Balance as at 31st March 2021	5,01,12,000	2,505.60
Changes in equity share capital	-	-
Balance as at 31st March 2022	5,01,12,000	2,505.60

### (b) Other Equity

(₹ in Lakhs)

Particulars			(Rs.	in Lakhs)	
	Reser	ves and Su	rplus	Statement of other comprehensive Income	Total other
	Capital Reserve	General Reserve	Retained earnings	Remeasurements of the net defined benefit Plans	equity
Balance as at 31st March 2020	7.50	9,593.08	5,370.30	(2.94)	14,967.94
Total Comprehensive					
Profit for the year	-	-	2,843.63	-	2,843.63
Other comprehensive income for the year					
Income Tax of Earlier Years	-	-	(0.02)	-	(0.02)
Transferred from Retained Earnings	-	600.00	-	-	600.00
Transferred to General Reserve	-	-	(600.00)	-	(600.00)
Issue of fully paid-up bonus Equity Shares	-	(1,252.80)	-	-	(1,252.80)
Balance as at 31st March 2021	7.50	8,940.28	7,613.91	(2.94)	16,558.75
Total Comprehensive					
Profit for the year	-	-	3,056.13	-	3,056.13
Other comprehensive income for the year	-	-		8.48	8.48
Transactions with owners of the company					
Final Dividend on Equity Shares	_	_	(751.68)	-	(751.68)
Transferred from Retained Earnings	-	600.00	-	-	600.00
Transferred to General Reserve	_	_	(600.00)	-	(600.00)
Issue of fully paid-up bonus Equity Shares	-	-	-		-
Balance as at 31st March 2022	7.50	9,540.28	9,318.36	5.54	18,871.68

As per our report of even date attached

For JAYANTILAL THAKKAR & CO.

Chartered Accountants (Firm Reg. No. 104133W)

**VIRAL A. MERCHANT** 

Partner

Membership No: 116279

Mumbai: 14th May, 2022

For ANUH PHARMA LTD.

RITESH SHAH VIVEK SHAH JASVANTLAL SHAH

(DIN: 02496729) (DIN: 02878724) (DIN: 00372600)

DARSHAN RAMPARIYA BHARAT GANGANI

Chief Financial Officer Company Secretary

Mumbai: 14th May, 2022

### NOTES FORMING PART OF THE FINANCIAL STATEMENTS

### 1 (a) General information

Anuh Pharma Limited ('the Company') is engaged in the business of manufacturing and selling of "Bulk drugs and chemicals".

The company is a public limited company incorporated and domiciled in India and has its registered office at 3-A, Shivsagar Estate, North Wing, Dr. Annie Besant Road, Worli, Mumbai- 400018, Maharashtra, India.

### 1 (b) Significant Accounting policies

### (a) Basis of preparation

- (i) The financial statements have been prepared in compliance with Indian Accounting Standards (Ind AS) notified under Section 133 of the Companies Act, 2013 (the Act) [Companies (Indian Accounting Standards) Rules, 2015] and other relevant provisions of the Act.
- (ii) The financial statements have been prepared on the historical cost basis except for the following assets and liabilities which have been measured at fair value:
  - 1. Financial instruments measured at fair value through profit and loss
  - 2. Defined benefit plans plan assets measured at fair value

### (b) Foreign currency translation

(i) Functional and presentation currency

Items included in the financial statements of the Company are measured using the currency of the primary economic environment in which the entity operates ('the functional currency'). The financial statements are presented in Indian rupee (₹), which is the company's functional and presentation currency.

(ii) Transactions and balances

Foreign currency transactions are translated into the functional currency using the exchange rates prevailing at the dates of the transactions. Foreign exchange gains and losses resulting from the settlement of such transactions and from the translation of monetary assets and liabilities denominated in foreign currencies at year end exchange rates.

### (c) Revenue recognition

The Company has adopted Ind AS 115, Revenue from Contract with Customers.

Revenue is measured at the fair value of the consideration received or receivable. Revenue from sale of goods is recognised; when the significant risks and rewards in respect of ownership of products are transferred by the Company, the entity retains neither continuing managerial involvement to the degree usually associated with ownership nor effective control over the goods sold and no significant uncertainty exist regarding the amount of consideration that will be derived from the sale of goods as well as regarding its ultimate collection. Amounts disclosed as revenue are net of variable consideration on account of various Discounts, Rebates, incentives offered by the Company as a part of the contract.

The Company recognises revenue when the amount of revenue can be reliably measured, it is probable that future economic benefits will flow to the entity.

### Sale of goods

Revenue is measured at the fair value of the consideration received or receivable. Revenue from sale of goods is recognised when the significant risks and rewards in respect of ownership of products are transferred by the Company. The entity retains neither continuing managerial involvement to the degree usually associated with ownership nor effective control over the goods sold and no significant uncertainty exist regarding the amount of consideration that will be derived from the sale of goods as well as regarding its ultimate collection. Amounts disclosed as revenue are inclusive of excise duty and net of returns.

The Company recognizes revenue when the amount of revenue can be reliably measured, it is probable that future economic benefits will flow to the entity.

### **Dividend income**

Dividend is recognized as revenue when the right to receive payment has been established.

### Interest income

Interest income is recognized on time proportion basis taking into account the amount outstanding and rate applicable.

### (d) Property, Plant and Equipment (PPE)

### i. Recognition and measurement

All items of PPE are measured at cost less accumulated depreciation and any accumulated impairment losses, if any.

The cost of an item of PPE comprises:

- its purchase price, including import duties and non-refundable purchase taxes, after deducting trade discounts and rebates.
- b) any costs directly attributable to bringing the asset to the location and condition necessary for it to be capable of operating in the manner intended by management.

Income and expenses related to the incidental operations, not necessary to bring the item to the location and condition necessary for it to be capable of operating in the manner intended by management, are recognised in profit or loss.

The Company has elected to continue with the carrying value of all its property, plant and equipment as recognized in the financial statements as at the date of transition to Ind AS, measured as per the previous GAAP and use that as the deemed cost as at the transition date pursuant to the exemption under Ind AS 101.

Any gain or loss on disposal of an item of PPE is recognised in profit and loss.

### ii. Subsequent expenditure

Subsequent expenditure is capitalised only if it is probable that the future economic benefits associated with the expenditure will flow to the Company.

### iii. Depreciation

Depreciable amount for assets is the cost of an asset, or other amount substituted for cost, less its estimated residual value.

Depreciation on PPE (other than leasehold land) has been provided based on useful life of the assets in accordance with Schedule II to the Companies Act, 2013, on written down value method except, useful life of Support structure for Plant differently based on an independent technical evaluation as 30 years. For the following assets, based on independent technical evaluation, which is different from the useful life and residual values as per Schedule II of the Companies Act, 2013, as under:

Category	Useful Life	Residual Value
Motor Car	5 years	25% of Cost
Support structure for plant	30 years	1% of Cost

Leasehold land (other than perpetual leasehold land) are amortised over the lease period.

Depreciation methods, useful lives and residual values are reviewed at each reporting date and adjusted if appropriate.

Profit and loss on disposals are determined by comparing proceeds with carrying amount. These are included in statement of profit and loss.

### (e) Intangible assets

Intangible Assets are stated at cost of acquisition net of recoverable taxes less accumulated amortisation/ depletion. All costs, including financing costs till commencement of commercial production, net charges on foreign exchange contracts and adjustments arising from exchange rate variations attributable to the intangible assets are capitalised.

The Company has elected to continue with the carrying value of all its intangible assets as recognized in the financial statements as at the date of transition to Ind AS, measured as per the previous GAAP and use that as the deemed cost as at the transition date pursuant to the exemption under Ind AS 101

Subsequent expenditure is capitalized only when it increases the future economic benefits embodied in the specific to which it relates.

### (f) Impairment of non-financial assets

Assets that have a definite useful life are tested for impairment whenever events or changes in circumstances indicate that the carrying amount may not be recoverable. Management periodically assesses using, external and internal sources, whether there is an indication that an asset may be impaired.

The recoverable amount is higher of the asset's net selling price or value in use, which means the present value of future cash flows expected to arise from the continuing use of the asset and its eventual disposal. An impairment loss for an asset is reversed if, and only if, the reversal can be related objectively to an event occurring after the impairment loss was recognized. The carrying amount of an asset is increased to its revised recoverable amount, provided that this amount does not exceed the carrying amount that would have been determined (net of any accumulated amortization or depreciation) had no impairment loss been recognized for the asset in prior years.

### (g) Borrowing cost

Borrowing costs attributable to the acquisition/construction of qualifying assets are capitalized and form part of the cost of the qualifying assets. A qualifying asset is an asset that necessarily takes a substantial period of time to get ready for its intended use. All other borrowing costs are charged to revenue as an expense.

### (h) Leases

The Company evaluates if an arrangement qualifies to be a lease as per the requirements of Ind AS 116. Identification of a lease requires significant judgment. The Company uses significant judgment in assessing the lease term (including anticipated renewals) and the applicable discount rate. The Company determines the lease term as the non-cancellable period of a lease, together with both periods covered by an option to extend the lease if the Company is reasonably certain to exercise that option; and periods covered by an option to terminate the lease if the Company is reasonably certain not to exercise that option. In assessing whether the Company is reasonably certain to exercise an option to extend a lease, or not to exercise an option to terminate a lease, it considers all relevant facts and circumstances that create an economic incentive for the Company to exercise the option to extend the lease, or not to exercise the option to terminate the lease. The Company revises the lease term if there is a change in the non-cancellable period of a lease. The discount rate is generally based on the incremental borrowing rate specific to the lease being evaluated or for a portfolio of leases with similar characteristics.

### (i) Income Tax

Provision for income tax is made for both current and deferred taxes. Provision for current income tax is made on the current tax rates based on the assessable income. The Company provides for deferred tax based on the tax effect of timing differences resulting from the recognition of items in the financial statements and in estimating its current tax provision. Deferred tax assets are recognized where there is certainty that there will be sufficient future taxable income available against which such deferred tax assets can be realized.

### (j) Inventories

Inventories are measured at lower of cost and net realisable value after providing for obsolescence, if any. Cost of inventories comprises of cost of purchase, cost of conversion and other cost including manufacturing overheads incurred in bringing them to their respective present location and condition. Cost of raw materials, work-in-progress, packing materials, trading and other products are determined on first-in-first-out basis.

### (k) Research and development

Revenue expenditure on Research and Development is charged to Profit and Loss Account as incurred. Capital expenditure on assets acquired for Research and Development is added to PPE.

### (I) Financial instruments

A financial instrument is any contract that gives rise to a financial asset of one entity and a financial liability or equity instrument of another entity.

### **Financial assets**

### Classification

The Company shall classify financial assets as subsequently measured at amortised cost and fair value through profit and loss (FVTPL) on the basis of its business model for managing the financial assets and the contractual cash flow characteristics of the financial asset.

### Cash and cash equivalents

The Company considers all highly liquid financial instruments, which are readily convertible into known amounts of cash that are subject to an insignificant risk of change in value and having original maturities of three months or less from the date of purchase, to be cash equivalents. Cash and cash equivalents consist of balances with banks which are unrestricted for withdrawal and usage.

### Financial assets at amortised cost

Financial assets are subsequently measured at amortised cost if these financial assets are held within a business whose objective is to hold these assets to collect contractual cash flows and the contractual terms of the financial assets give rise on specified dates to cash flows that are solely payments of principal and interest on the principal amount outstanding.

### Financial assets at fair value through profit or loss

Financial assets are measured at fair value through profit or loss unless they are measured at amortised cost or at fair value through other comprehensive income on initial recognition. The transaction costs directly attributable to the acquisition of financial assets and liabilities at fair value through profit or loss are immediately recognised in statement of profit and loss.

### Impairment of financial assets

In accordance with Ind-AS 109, the Company applies expected credit loss (ECL) model for measurement and recognition of impairment loss on the following financial assets and credit risk exposure:

- a) Financial assets that are debt instruments, and are measured at amortised cost e.g. Bonds, securities and deposits.
- b) Trade receivables The application of simplified approach does not require the Company to track changes in credit risk. Rather, it recognises impairment loss allowance based on lifetime ECLs at each reporting date, right from its initial recognition.

### **Financial liabilities**

### Classification

The Company classifies all financial liabilities as subsequently measured at amortised cost, except for financial liabilities at fair value through profit and loss.

### Initial recognition and measurement

Financial liabilities are classified, at initial recognition, as financial liabilities at fair value through profit or loss.

The Company's financial liabilities include trade and other payables, loans and borrowings.

### Offsetting of financial instruments

Financial assets and liabilities are offset and the net amount is reported in the balance sheet where there is a legally enforceable right to offset the recognised amounts and there is an intention to settle on a net basis or realise the asset and settle the liability simultaneously. The legally enforceable right must not be contingent on future events and must be enforceable in the normal course of business and in the event of default, insolvency or bankruptcy of the Company or the counterparty.

### **Derivative financial instruments**

The Company uses derivative financial instruments, such as foreign exchange forward contracts to manage its exposure to foreign exchange risks. For contracts where hedge accounting is not followed, such derivative financial instruments are initially recognised at fair value on the date on which a derivative contract is entered into and are subsequently re-measured at fair value through profit and loss. Derivatives are carried as financial assets when the fair value is positive and as financial liabilities when the fair value is negative.

### (m) Employee benefits

### i. Short term employee benefits

Short term employee benefits consisting of wages, salaries, social security contributions, ex-gratia and accrued leave, are benefits payable and recognised in 12 months. Short-term employee benefits expected to be paid in exchange for the services rendered by employees are recognised undiscounted during the year as the related service are rendered by the employee.

### ii. Defined contribution plans

Company's contribution for the year paid/payable to defined contribution retirement benefit schemes are charged to Statement of Profit and Loss

The Company's contribution towards provident fund and employee state insurance scheme for certain eligible employees are considered to be defined contribution plan for which the Company made contribution on monthly basis.

### iii. Defined benefit plans

Company's liabilities towards defined benefit plans and other long term benefits viz. gratuity and compensated absences expected to occur after twelve months, are determined using the Projected Unit Credit Method. Actuarial valuations under the Projected Unit Credit Method are carried out at the balance sheet date. Actuarial gains and losses are recognised in the Statement of other comprehensive income in the period of occurrence of such gains and losses. The retirement benefit obligation recognised in the balance sheet represents the present value of the defined benefit obligation as adjusted for unrecognised past service cost, and as reduced by the fair value of scheme assets, if any.

### (n) Provisions, Contingent Liabilities and Contingent Assets

A provision is recognised if as a result of a past event, the Company has a present obligation (legal or constructive) that can be estimated reliably and it is probable that an outflow of economic benefits will be required to settle the obligation. Provisions are recognised at the best estimate of the expenditure required to settle the present obligation at the balance sheet date. If the effect of time value of money is material, provisions are discounted using a current pre-tax rate that reflects, when appropriate, the risks specific to the liability.

A contingent liability exists when there is a possible but not probable obligation, or a present obligation that may, but probably will not, require an outflow of resources, or a present obligation whose amount cannot be estimated reliably. Contingent liabilities do not warrant provisions but are disclosed unless the possibility of outflow of resources is remote. Contingent assets are neither recognised nor disclosed in the financial statements. However, when the realisation of income is virtually certain, then the related asset is not a contingent asset and its recognition is appropriate.

### (o) Earnings per share (EPS)

Basic EPS is computed using the weighted average number of equity shares outstanding during the period. Diluted EPS is computed using the weighted average number of equity and dilutive equity equivalent shares outstanding during the period except where the results would be anti-dilutive.

### (p) Key estimates and assumptions

The preparation of financial statements in accordance with Ind AS requires use of estimates and assumptions for some items, which might have an effect on their recognition and measurement in the balance sheet and statement of profit and loss. The actual amounts realised may differ from these estimates.

Estimates and assumptions are required in particular for:

• Determination of the estimated useful lives of tangible assets and intangible assets and the assessment as to which components of the cost may be capitalized.

Useful lives of tangible assets and intangible assets are based on the life prescribed in Schedule II of the Companies Act, 2013. In cases, where the useful lives are different from that prescribed in Schedule II, they are based on management estimate, taking into account the nature of the asset, the estimated usage of the asset, the operating conditions of the asset, past history of replacement, anticipated technological changes, manufacturers' warranties and maintenance support. Assumptions also need to be made, when the Company assesses, whether an asset may be capitalized and which components of the cost of the asset may be capitalised.

Recognition and measurement of defined benefit obligations

The obligation arising from defined benefit plan is determined on the basis of actuarial assumptions. Key actuarial assumptions include discount rate, trends in salary escalation and vested future benefits and life expectancy. The discount rate is determined by reference to market yields at the end of the reporting period on government bonds. The period to maturity of the underlying bonds correspond to the probable maturity of the post-employment benefit obligations.

Provisions and contingent liabilities

The Company exercises judgment in measuring and recognising provisions and the exposures to contingent liabilities related to pending litigation or other outstanding claims subject to negotiated settlement, mediation, arbitration or government regulation, as well as other contingent liabilities. Judgment is necessary in assessing the likelihood that a pending claim will succeed, or a liability will arise, and to quantify the possible range of the financial settlement. Because of the inherent uncertainty in this evaluation process, actual losses may be different from the originally estimated provision.

### (q) Rounding of amounts

All amounts disclosed in the financial statements and notes have been rounded off to the nearest lakhs (upto 2 decimal) as per the requirement of Schedule III, unless otherwise stated.

### (r) Recent Indian Accounting Standards (Ind AS)

Ministry of Corporate Affairs ("MCA") notifies new standard or amendments to the existing standards under Companies (Indian Accounting Standards) Rules as issued from time to time. On March 23, 2022, MCA amended the Companies (Indian Accounting Standards) Amendment Rules, 2022, applicable from April 1, 2022, as below:

### Ind AS 103 – Reference to Conceptual Framework

The amendments specify that to qualify for recognition as part of applying the acquisition method, the identifiable assets acquired and liabilities assumed must meet the definitions of assets and liabilities in the Conceptual Framework for Financial Reporting under Indian Accounting Standards (Conceptual Framework) issued by the Institute of Chartered Accountants of India at the acquisition date. These changes do not significantly change the requirements of Ind AS 103. The Company does not expect the amendment to have any significant impact in its financial statements.

### Ind AS 16 - Proceeds before intended use

The amendments mainly prohibit an entity from deducting from the cost of property, plant and equipment amounts received from selling items produced while the company is preparing the asset for its intended use. Instead, an entity will recognise such sales proceeds and related cost in profit or loss. The Company does not expect the amendments to have any impact in its recognition of its property, plant and equipment in its financial statements.

### Ind AS 37 - Onerous Contracts - Costs of Fulfilling a Contract

The amendments specify that that the 'cost of fulfilling' a contract comprises the 'costs that relate directly to the contract'. Costs that relate directly to a contract can either be incremental costs of fulfilling that contract (examples would be direct labour, materials) or an allocation of other costs that relate directly to fulfilling contracts. The amendment is essentially a clarification and the Company does not expect the amendment to have any significant impact in its financial statements.

### Ind AS 109 - Annual Improvements to Ind AS (2021)

The amendment clarifies which fees an entity includes when it applies the '10 percent' test of Ind AS 109 in assessing whether to derecognise a financial liability. The Company does not expect the amendment to have any significant impact in its financial statements.

### Ind AS 116 – Annual Improvements to Ind AS (2021)

The amendments remove the illustration of the reimbursement of leasehold improvements by the lessor in order to resolve any potential confusion regarding the treatment of lease incentives that might arise because of how lease incentives were described in that illustration. The Company does not expect the amendment to have any significant impact in its financial statements.

NOTE NO.2 PROPERTY, PLANT AND EQUIPMENTS AND CAPITAL WORK IN PROGRESS AS AT 31st MARCH, 2022

(₹ in Lakhs) 889.12 155.88 70.64 93.78 70.83 51.78 239.14 12.19 7,111.20 109.97 66.33 8.93 137.84 718.03 13.97 437.36 12.55 126.96 325.56 95.97 1,725.45 9.35 1,739.57 As At 31.03.2021 **NET BLOCK** 871.99 155.88 61.16 71.32 127.49 615.85 11.10 352.98 72.18 1,483.53 52.20 33.94 150.99 10.00 93.66 7.66 10.03 100.85 258.60 59.27 4.16 6,018.33 1,416.59 6.90 As At 31.03.2022 44.16 33.69 38.98 7.78 251.91 246.43 274.58 11.56 604.51 161.03 157.30 38.74 81.12 306.90 51.52 102.78 122.57 35.23 4.41 67.23 3,714.64 Total upto 31.03.2022 1,072.21 DEPRECIATION (INCLUDING AMORTISATION) 22.00 Deductions During the year 13.07 7.71 1.22 For the Year 5.17 5.42 10.35 102.18 37.96 2.52 14.60 19.09 17.13 360.15 90.08 245.92 5.69 88.15 9.58 1,161.99 96.99 34.51 1.27 2.87 26.11 85.65 106.26 28.52 33.56 24.88 149.73 725.13 1.54 156.38 236.62 9.04 358.59 41.12 94.07 122.79 37.27 33.05 63.25 218.75 41.94 2,574.65 6.51 upto 01.04.2021 Balance Balance As at 31.03.2022 155.88 216.23 94.85 110.30 15.44 162.72 867.76 15.51 346.76 21.59 168.08 419.63 216.57 96.36 42.90 115.06 457.89 58.42 2,088.04 9,732.97 974.77 2,488.80 599.41 Deductions During the year - 2021-22 30.14 17.02 11.74 1.38 GROSS BLOCK (AT COST) Additions
During the 6.10 41.12 4.00 77.26 14.17 0.50 1.41 4.29 5.67 155.88 94.85 104.20 15.44 162.72 867.76 593.74 108.10 42.40 54.13 Balance As at 01.04.2021 216.23 332.59 21.59 168.08 419.63 115.03 9,685.85 2,464.70 15.51 216.57 457.89 974.77 2,084.04 TOTAL PROPERTY , PLANT AND EQUPMENT Material Storage & Handling Equipments Office Premises (see Note 2.1 below) Safety Equipment - Production Plant - Leasehold - (Perpetual Lease) Production Plant and Machinery CAPITAL WORK IN PROGRESS Property, Plant and Equipment Buliding on Leasehold Land Electrical installation - Plant Support Structure - Plant **Furniture and Fixtures** Laboratory Equipments Building-Stripper - ETP Plant and Equipment Building- Admin Block - Electric Installations Office Equipment - Air Conditioners Factory Building Tangible Assets: Guest House - Leasehold - Computer - Freehold Buildings ZLD Plant (e) Vehicles Others: (a) Land Boiler

ਰ

<u>6</u>

<u>@</u>



NOTE NO.2 PROPERTY, PLANT AND EQUIPMENTS AND CAPITAL WORK IN PROGRESS AS AT 31st MARCH, 2021

(₹ in Lakhs)

Property, Plant and Equipment		GROSS BLO	GROSS BLOCK (AT COST)		DEPRE	DEPRECIATION (INCLUDING AMORTISATION)	IDING AMORTIC	SATION)	NET BLOCK	LOCK
	Balance As at 01.04.2020	Additions During the year 2020-21	Deductions During the year - 2020-21	Balance As at 31.03.2021	Balance upto 01.04.2020	For the Year	Deductions During the year	Total upto 31.03.2021	As At 31.03.2021	As At 31.03.2020
Tangible Assets:										
(a) Land										
- Freehold	•	•	•	•	•	1	•	•	-	
- Leasehold	974.77	•	•	974.77	68.52	17.13	1	85.65	889.12	906.25
- Leasehold - (Perpetual Lease)	155.88	•	•	155.88	•	-	1	•	155.88	155.88
(b) Buildings										
Buliding on Leasehold Land	216.23	-		216.23	87.09	19.17	1	106.26	109.97	129.14
Office Premises (see Note 9.1 below)	94.85	- /	-	94.85	22.91	5.61	-	28.52	66.33	71.94
Guest House	104.20	-	-	104.20	27.85	5.71	1	33.56	70.64	76.35
Building-Stripper - ETP	15.44	-	-	15.44	5.03	1.48	-	6.51	8.93	10.41
Building- E18 - Admin Block	162.72	-	-	162.72	13.69	11.19	-	24.88	137.84	149.03
Factory Building - E18	864.67	3.09	•	92'.198	30.68	119.05	-	149.73	718.03	833.99
(c) Plant and Equipment										
Production Plant and Machinery	2,447.04	23.66	6.00	2,464.70	279.13	447.29	1.29	725.13	1,739.57	2,167.91
Safety Equipment - Production Plant	-	15.51	-	15.51	-	1.54	-	1.54	13.97	-
ZLD Plant /ETP	589.67	4.07	_	593.74	43.40	112.98	-	156.38	437.36	546.27
Laboratory Equipments	329.84	2.75	-	332.59	181.06	25.57	-	236.62	95.97	148.78
Material Storage & Handling Equipments	21.59	-	-	21.59	5.86	3.17	-	9.04	12.55	15.73
Support Structure Plant - E18	2,066.33	17.71	_	2,084.04	73.31	285.28	-	358.59	1,725.45	1,993.02
Boiler	165.29	2.79	_	168.08	8.48	32.65	-	41.12	126.96	156.81
Electrical installation plant	327.29	92.34	-	419.63	17.52	76.55	-	94.07	325.56	309.77
(d) Furniture and Fixtures	216.29	0.28	•	216.57	68.03	54.76	-	122.79	93.78	148.26
(e) Vehicles	90.02	45.08	27.00	108.10	39.05	15.77	17.55	37.27	70.83	50.97
(f) Office Equipment	35.28	7.12	•	42.40	20.85	12.20	•	33.05	9.35	14.43
(g) Others:										
- Electric Installations	82.90	32.13	-	115.03	41.55	21.70	-	63.25	51.78	41.35
- Air Conditioners	457.24	0.65	-	457.89	79.19	139.56	-	218.75	239.14	378.05
- Computer	42.41	11.72	_	54.13	27.98	13.96	-	41.94	12.19	14.43
TOTAL PROPERTY, PLANT AND EQUPMENT	9,459.95	258.90	33.00	9,685.85	1,141.18	1,452.32	18.84	2,574.65	7,111.20	8,318.77
CAPITAL WORK IN PROGRESS									-	•

- 2.1 Office Premises includes 30% share of a co-operative society.
- 2.2 Some of the Motor Vehicles are held in the name of the Director of the Company.
- 2.3 From April 1, 2014, Depreciation on Tangible Fixed Assets is provided on pro-rata basis on the written down value method over the useful lives of assets as prescribed in Part C of Schedule II of the Companies Act, 2013. The Management of the Company estimates the useful lives and residual value for the following assets, based on independent technical evaluation, which is different from the useful lives and residual values as per Part C of Schedule II of the Companies Act, 2013, as under:
- 2.4 Useful life of fixed assets differently based on an independent technical evaluation as under:

Category	Useful Life	Residual Value
Motor Car	5 years	25% of Cost
Support Structure for plant	30 years	1% of Cost

### NOTE NO.3 INTANGIBLE ASSETS AS AT 31st MARCH, 2022

Intangible Assets		GROSS BLO	CK (AT COST)		DEPRECIA	ATION (INCLU	JDING AMOR	TISATION)	NET B	LOCK
	Balance As at 01.04.2021	Additions During the year 2021-22	Deductions During the year - 2021- 22	Balance As at 31.03.2022	Balance upto 01.04.2021	For the Year	Deductions During the year	Total upto 31.03.2022	As At 31.03.2022	As At 31.03.2021
Computer software	50.88	-	-	50.88	26.89	5.74	-	32.63	18.25	23.99
TOTAL INTANGIBLE	50.88	-	-	50.88	26.89	5.74	-	32.63	18.25	23.99

### NOTE NO.3 INTANGIBLE ASSETS AS AT 31st MARCH, 2021

Intangible Assets		GROSS BLO	CK (AT COST)		DEPRECIA	ATION (INCLU	JDING AMOR	TISATION)	NET B	LOCK
	Balance As at 01.04.2020	Additions During the year 2020-21	Deductions During the year - 2020- 21	Balance As at 31.03.2021	Balance upto 01.04.2020	For the Year	Deductions During the year	Total upto 31.03.2021	As At 31.03.2021	As At 31.03.2020
Computer software	50.10	0.78	-	50.88	21.20	5.69	-	26.89	23.99	28.90
TOTAL INTANGIBLE	50.10	0.78		50.88	21.20	5.69	-	26.89	23.99	28.90

### **NOTE 4: INVESTMENTS**

			(₹ in Lakhs)
Particulars		As at	As at
		March 31, 2022	March 31, 2021
Other Investments	•		
(a) Investments in bonds		180.75	180.75
(b) Investments in Mutual Funds		1,940.50	1,856.38
	Total	2,121.25	2,037.13



### **Details of Other Investments**

Sr.	Name of the Body Corporate/ Mutual Fund	No. of Sha	res / Units	Amount (R	s. in Lakhs)
No.		As at	As at	As at	As at
		March 31, 2022	March 31, 2021	March 31, 2022	March 31, 2021
(1)	(2)	(3)	(4)	(5)	(6)
(i)	Investments in Bonds				
	(Others, Quoted, Fully paid up) (At Amortised Cost)				
	Indian Railway Finance Corporation Ltd. 8.10% Tax Free 15 Years Bonds of ₹ 1000 each	4,350	4,350	43.50	43.50
	National Highway Authority of India 8.30% Tax Free 15 Years Bonds of ₹ 1000 each	2,472	2,472	24.72	24.72
	Power Finance Corporation Ltd. 8.30% Tax Free 15 Years Bonds of ₹ 1000 each	5,696	5,696	56.96	56.96
	Indian Railway Finance Corporation Ltd. 7.28% Tax Free 15 Years Bonds of ₹ 1000 each	4,530	4,530	45.30	45.30
	Power Finance Corporation Ltd. 7.35% Tax Free 15 Years Bonds of ₹ 1000 each	1,027	1,027	10.27	10.27
	Total			180.75	180.75
(ii)	Investments in Mutual Funds (see Note 10.1)				
	(Others, Unquoted Fully Paid-up) (At Fair Value through Profit and Loss Account)				
	HDFC Corporate Bond Fund Direct Growth	20,48,818	20,48,818	542.56	515.96
	HDFC Balanced Advantage Fund (Earswhile HDFC Prudence Fund ) Dividend option of-Direct HDFC Mutual Fund	44,00,233	46,75,512	1,397.95	1,340.42
	Total			1,940.50	1,856.38
	Grand Total			2,121.25	2,037.13

### 4.1 The current portion of Long Term Investments is reflected under Current Investments (see Note 8).

### **NOTE NO.5: OTHER FINANCIAL ASSETS**

			(₹ in Lakhs)
Particulars		As at	As at
		March 31, 2022	March 31, 2021
(a) Security Deposits		108.51	108.22
(b) Earmarked deposit balances with bank		355.00	50.00
	Total	463.51	158.22
NOTE NO.6 : INCOME TAX ASSETS  Income Tax Assets (Net of Provision for Income Tax)		111.63	153.35
,	Total	111.63	153.35

			(₹ in Lakhs)
Particulars		As at	As at
		March 31, 2022	March 31, 2021
NOTE NO.7: INVENTORIES			
(At lower of Cost and Net Realisable Value)			
(a) Raw materials		4,649.59	5,295.18
(b) Work-in-Progress		797.22	314.65
(c ) Finished Goods		2,502.73	2,499.67
(d) Light Diesel Oil		1.00	7.77
(e) Packing Materials		14.11	9.08
(f) Sundry Goods Items		21.16	16.23
(g) Stock-in-trade (Trading)		6.52	-
	Total	7,992.33	8,142.58
NOTE 8: INVESTMENTS			
(a) Investments in bonds		-	494.46
(b) Investments in Mutual Funds			
(i) Current Investments		2,146.89	355.11
(ii) Current portion/maturity of Long-term Investments		-	251.88
	Total	2,146.89	1,101.45

### b. Details of Current Investments

Sr.	Name of the Body Corporate/ Mutual Fund	No. of Sha	res / Units	(Rs. in	Lakhs)
No.	Particulars	As at	As at	As at	As at
		March 31, 2022	March 31, 2021	March 31, 2022	March 31, 2021
(1)	(2)	(3)	(4)	(5)	(6)
(i)	Investment in Bonds				
	Tata Capital (TCFSL Market Linked NCD Tranche "A" 2018-19	-	42	-	494.46
	Total			-	494.46
	Investments in Mutual Funds				
	( Others, Unquoted Fully Paid-up) (At Fair Value through Profit and Loss Account)				
(i)	Current Investments				
	IDFC ULTRA SHORT TERM FUND-DP- GROWTH	57,30,570	-	711.22	-
	IDFC ARBITRAGE FUND – Direct Plan - GROWTH	35,97,277	-	1,004.12	-
	IDFC OVERNIGHT FUND DP-GROWTH	-	32,345	-	355.11
	HDFC Arbitrage Fund- Wholesale Plan- Montly Dividend- Direct Plan	26,83,278	-	431.55	-
	Total			2,146.89	355.11



Sr.	Name of the Body Corporate/ Mutual Fund	No. of Sha	ares / Units	(Rs. in	Lakhs)
No.	Particulars	As at	As at	As at	As at
		March 31, 2022	March 31, 2021	March 31, 2022	March 31, 2021
(ii)	Current portion/maturity of Long-term Investments				
	(Others, Unquoted Fully Paid-up) (At Fair Value through Profit and Loss Account)				
	HDFC FMP 1218D December 2016(1) Series 37- Growth option - Direct of HDFC Mutual fund	-	-	-	-
	HDFC FMP 1199D January 2017(1) Series 37- Growth option - Direct of HDFC Mutual fund	-	-	-	-
	HDFC FMP 1158D February 2018(1) Series 39- Growth option - Direct of HDFC Mutual fund	-	20,00,000	-	251.88
	HDFC Charity Fund for Cancer Cure- Arbitrage Plan- Regular 100% Dividend Donation Payout option -of HDFC Mutual fund		-	-	-
	HDFC Credit Risk Fund (Earswhile Corporate Debt Opportunities Fund) - Growth option of- Direct HDFC Mutual Fund	-		-	-
	Total			-	251.88
	Grand Total			2,146.89	606.99

### **NOTE NO.9: TRADE RECEIVABLE**

			(₹ in Lakhs)
Particulars		As at	As at
		March 31, 2022	March 31, 2021
(a) Secured Considered good		721.98	589.49
(b-i) Unsecured Considered good #		12,848.85	10,096.60
(b-ii) Unsecured Trade receivables which have significant in	ncrease in credit risk	19.98	25.09
(c) Trade receivables - credit impaired		-	-
		13,590.81	10,711.17
Less: Provision for Doubtful Debts		19.98	25.09
	Total	13,570.83	10,686.08
# Includes Receivable from Related parties (Refer Note no	. 36)	914.40	375.88
NOTE NO.10 : CASH AND CASH EQUIVALENTS			
- Balances with banks		377.53	217.79
- Cash on hand		2.05	2.05
	Total	379.58	219.84



Particulars  NOTE NO.11 : OTHER BANK BALANCE		As at March 31, 2022	(₹ in Lakhs) As at March 31, 2021
(i) In Fixed Deposits (under lien) Within 3 months maturity With more than 3 months but upto 12 months maturity		1,099.89 99.99 1,199.88	1,769.86 1,769.86
(iii) In Unclaimed Dividend Accounts	TOTAL	15.36 1,215.24	19.45 1,789.31
NOTE NO.12 : LOANS AND ADVANCES			
(Unsecured, considered good) Loans and Advances to Employees Loans and Advances to others  NOTE NO.13 : OTHER FINANCIAL ASSETS	TOTAL	47.76 31.06 78.82	62.93 30.05 92.98
Interest Receivable Interest accrued but not due on non current investments Interest accrued but not due on fixed deposits Export Incentives receivable	TOTAL	23.29 6.65 11.31 11.26 52.51	2.38 6.49 3.00 463.37 475.24
NOTE NO.14 : OTHER CURRENT ASSETS			
Prepaid Expenses Other Advances recoverable Advance to suppliers Balances with Government Authorities GST /VAT /Excise /Service Tax Receivables	TOTAL	47.90 1.42 6.73 33.99 342.46 432.50	44.00 1.42 12.36 46.60 1,161.14 1,265.52

### **NOTE NO.15: EQUITY SHARE CAPITAL**

(₹ in Lakhs)

Share Capital	As at March 31, 2022	As at March 31, 2021
Authorised		
10,20,00,000 ,Equity Shares of Rs.5 each	5,100.00	5,100.00
Issued		
5,01,12,000 (Previous year 2,50,56,000) Equity Shares of Rs.5 each	2,505.60	2,505.60
Subscribed & Paid up		
5,01,12,000 (Previous year 2,50,56,000) Equity Shares of Rs. 5 each fully paid-	2,505.60	2,505.60
ир		
Total	2,505.60	2,505.60

### 15.1 Reconciliation of number of Shares outstanding at the beginning and end of the year

Particulars	2021-22		2020-21	
	Number	Rs.	Number	Rs.
Equity Shares :				
Shares outstanding at the beginning of the year	5,01,12,000	2,505.60	2,50,56,000	1,252.80
Issue of Bonus Shares (Fully paid up)	-	-	2,50,56,000	1,252.80
Shares outstanding at the end of the year	5,01,12,000	2,505.60	5,01,12,000	2,505.60

### 15.2 Shareholders holding more than 5% of the Share Capital:

Name of Shareholder	As at	As at
	March 31, 2022	March 31, 2021
Equity Shares :		
Bharti Bipin Shah	97,37,400	97,37,400
% Holding	19.43	19.43
Bipin Nemchand Shah (HUF)	42,47,100	42,47,100
% Holding	8.48	8.48
Lalitkumar Popatlal Shah	44,14,566	44,14,566
% Holding	8.81	8.81
Bipin Nemchand Shah	31,10,860	31,15,860
% Holding	6.21	6.22
Prafulla Lalitkumar Shah	28,35,000	28,35,000
% Holding	5.66	5.66

15.3 Shares held by promoters and promoter group at the end of the year :

Sr.	Name of the promoter	As at March	31, 2022	As at March 31, 2021		% Change
No.		No. of shares	% of total	No. of shares	% of total	during the
			shares		shares	year
1	LALITKUMAR POPATLAL SHAH	44,14,566.00	8.81%	44,14,566.00	8.81%	0.00%
2	PRAFUL KANTILAL SHAH	2,30,332.00	0.46%	2,30,332.00	0.46%	0.00%
3	DINA SATISH SHAH	11,10,640.00	2.22%	11,51,140.00	2.30%	-0.08%
4	SUREKHA BHARAT SHAH	1,33,672.00	0.27%	1,23,672.00	0.25%	0.02%
5	MAHESH KANTILAL SHAH	84,000.00	0.17%	84,000.00	0.17%	0.00%
6	BHARAT NEMCHAND SHAH	18,19,824.00	3.63%	18,29,824.00	3.65%	-0.02%
7	BHARATI BIPIN SHAH	97,37,400.00	19.43%	97,37,400.00	19.43%	0.00%
8	MRUDULA JAYANTILAL SHAH	11,69,928.00	2.33%	11,69,928.00	2.33%	0.00%
9	PANNA MAHESH SHAH	1,00,000.00	0.20%	1,00,000.00	0.20%	0.00%
	TOTAL	1,88,00,362.00	37.52%	1,88,40,862.00	37.60%	-0.08%
	Promoter group					
1	BIPIN NEMCHAND SHAH (HUF)	42,47,100.00	8.48%	42,47,100.00	8.48%	0.00%
2	JAPOSHA TRADING LLP	95,844.00	0.19%	95,844.00	0.19%	0.00%
3	HEMANT BABUBHAI CHOKSI	12,582.00	0.03%	12,582.00	0.03%	0.00%
4	KETAN LALIT SHAH	2,39,500.00	0.48%	2,39,500.00	0.48%	0.00%
5	PRAFULLA LALIT SHAH	28,35,000.00	5.66%	28,35,000.00	5.66%	0.00%
6	BIPIN NEMCHAND SHAH	31,10,860.00	6.21%	31,15,860.00	6.22%	-0.01%
7	MUKESH KANTILAL SHAH	7,200.00	0.01%	7,200.00	0.01%	0.00%
8	ARUNA NAVNIT SHAH	2,520.00	0.01%	2,520.00	0.01%	0.00%
9	VIKRAM KIRTILAL SHAH	100.00	0.00%	100.00	0.00%	0.00%
10	GAURAV SATISH SHAH	16,00,344.00	3.19%	16,00,344.00	3.19%	0.00%
11	RIDDHI KALAPI SHAH	1,25,092.00	0.25%	1,25,092.00	0.25%	0.00%
12	ROHAN MAHESH SHAH	40,000.00	0.08%	40,000.00	0.08%	0.00%
13	MADHURIKA NARENDRA SHAH	-	0.00%	6,000.00	0.01%	-0.01%
14	RUPA PARESH SHAH	3,640.00	0.01%	3,640.00	0.01%	0.00%
15	KIRAN PIYUSH SHAH	7,694.00	0.02%	7,134.00	0.01%	0.00%
16	BIJAL KAUSHAL SHROFF	1,10,564.00	0.22%	1,01,064.00	0.20%	0.02%
17	SAMIR JAYANTILAL SHAH	8,42,502.00	1.68%	8,42,502.00	1.68%	0.00%
18	KINJAL SIDDHARTH JHAVERI	4,08,080.00	0.81%	4,08,080.00	0.81%	0.00%
19	MRUDULA PRAFUL SHAH	59,100.00	0.12%	59,100.00	0.12%	0.00%
20	HARSHIT BHARAT SHAH	2,48,494.00	0.50%	2,48,494.00		0.00%
21	RITESH BIPIN SHAH	11,55,404.00	2.31%	11,55,404.00	2.31%	0.00%
22	AMISHA KOCHA	72,360.00	0.14%	51,860.00	0.10%	0.04%
23	DAMYANTI N SHAH	28,566.00	0.06%	28,566.00	0.06%	0.00%
24	NINA VIJAY SHAH	30,000.00	0.06%	30,000.00	0.06%	0.00%
25	INDU KISHOR MODY	14,400.00	0.03%	14,400.00	0.03%	0.00%
26	URMILA K SHAH	16,400.00	0.03%	16,400.00	0.03%	0.00%
27	VIVEK BIPIN SHAH	11,70,000.00	2.33%	11,70,000.00	2.33%	0.00%
28	NEELA PRADEEP SHAH	1,400.00	0.00%	1,400.00	0.00%	0.00%
29	URVASHI MANOJ SANGHAVI	7,200.00	0.01%	7,200.00	0.01%	0.00%
	TOTAL	1,64,91,946.00	32.91%	1,64,72,386.00	32.87%	0.04%
	GRAND TOTAL	3,52,92,308.00	70.43%	3,53,13,248.00	70.47%	-0.04%

15.4	Particulars	2021-22	2020-21	2019-20	2018-2019	2017-2018
	Equity Shares :					
	Fully paid-up pursuant to contract(s) without payment being received in cash	-	-	-	-	-
	Fully paid-up by way of bonus shares	ı	2,50,56,000	-	1	1,67,04,000
	Shares bought back	-	-	-	-	-

- 15.5 The company has only one class of Equity Shares having a par value of Rs. 5 per share. Each holder of equity share is entitled to one vote per share. The company declares and pays dividend in Indian rupees. The dividend proposed by the Board of Directors is subject to approval of the shareholders in the ensuing Annual General Meeting.
- 15.6 The shareholders of the Company had approved the sub-division of Equity Shares of the Company having nominal/face value of Rs.10 each into Equity Shares having nominal/face value of Rs. 5 each at the Extraordinary General Meeting ("EGM") held on June 9, 2006.

Consequently, the Authorised, Issued and Paid-up Share Capital were divided from Rs.10 per Equity share to Rs. 5 per Equity Share.

### **NOTE NO. 16: OTHER EQUITY**

OTHER EQUITY	As at March 31, 2022	As at March 31, 2021
a. Capital Reserves		<u> </u>
Opening Balance	7.50	7.50
Add: Addition during the year		
Closing Balance	7.50	7.50
b. General Reserve		
Opening Balance	8,940.28	9,593.08
Add: Transfer from Statement of Profit and Loss in current year	600.00	600.00
Less: Utilised for issue of fully paid-up bonus Equity Shares	-	1,252.80
Closing Balance	9,540.28	8,940.28
c. Surplus		
Opening balance	7,613.91	5,370.30
Add: Net Profit/(Net Loss) for the current year	3,056.13	2,843.63
Add: Income tax adjustments of earlier years	-	(0.02)
Less: Appropriations:		
Final Dividend	(751.68)	-
Transfer to General Reserve	(600.00)	(600.00)
Closing Balance	9,318.36	7,613.91
Other Comprehensive Income (OCI) :		
Remesurement of the net defined benefit plans		
Opening Balance	(2.94)	(2.94)
Movement during the year	8.48	(0.00)
Closing Balance	5.54	(2.94)
Total	18,871.68	16,558.75



			(₹ in Lakhs)
Particulars		As at	As at
NOTE NO 47 . I FARELIARII ITIES		March 31, 2022	March 31, 2021
NOTE NO.17 : LEASE LIABILITIES			
Lease Liabilities		90.67	_
	Total	90.67	
NOTE NO.18 : PROVISIONS			
- Provision for employee benefits		07.04	05.00
Gratuity Leave Encashment		97.24 56.85	95.98 55.27
Leave Liteasiiiieiit	Total	154.09	151.25
			101.20
NOTE NO.19 : DEFERRED TAX LIABILITY			
Deferred Tax Liability		199.76	199.76
Less:		404.05	00.05
Deferred Tax Assets	Total	<u>194.95</u> 4.81	98.35
	IOlai	4.01	101.41
NOTE NO.20 : BORROWINGS			
Secured Loan From Banks:			
Export Packing Credit		-	1,359.77
Buyers Credit Through Bank	Total	311.10	1,359.77
	IOlai	311.10	1,339.77
NOTE NO.21 : LEASE LIABILITIES			
Lease Liabilities		20.58	7.77
	Total	20.58	7.77
NOTE NO.22 : TRADE PAYABLES			
Due to Micro and Small Enterprises		14.92	55.47
Due to other than Micro and Small Enterprises	Tatal	12,142.50	11,946.12
	Total	12,157.42	12,001.59



Particulars	As at March 31, 2022	(₹ in Lakhs) As at March 31, 2021
NOTE NO.23 : OTHER FINANCIAL LIABILITIES		
Interest accrued but not due on borrowings	0.33	-
Unpaid dividends (see Note below)	15.36	19.45
Derivative Liability	-	0.31
Outstanding Creditors for Capital Goods	8.52	82.74
Other Payable	395.95	365.64
Total	420.16	468.14
23.1 There is no amount due and outstanding to be credited to the Investor Educ	cation & Protection Fun	d.
Duties & Taxes (including tds,gst,vat,excise,service tax, TCS etc)	27.35	24.04
Advance received from customers	141.48	65.99
Other Payble	6.74	9.80
Total	175.58	99.83
NOTE NO.25 : PROVISIONS		
Provision for employee benefits		
Leave Encashment	4.88	4.67
Gratuity	0.86	5.16
Total	5.74	9.83
NOTE NO.26: REVENUE FROM OPERATIONS		
Particulars	Year ended March 31, 2022	Year ended March 31, 2021
Sale of Products	48,554.75	42,730.33
Bulk drugs and Chemicals		
Other operating revenues (Gross)	109.87	465.68
Total Revenue From Operations	48,664.62	43,196.01
DISAGGREGATION OF REVENUE Revenue based on Geography		
- Export	22,797.62	21,941.80
- Domestic #	25,867.00	21,254.21
Revenue from operations	48,664.62	43,196.01
# ( Including export incentive on account of MEIS licence)		



Particulars	Year ended March 31, 2022	Year ended March 31, 2021
Reconciliation of Revenue from operations with contract price		
Contract Price Less:	49,097.01	44,036.93
Sales returns	432.39	840.92
Total Revenue from operations	48,664.62	43,196.01
NOTE NO.27 : OTHER INCOME		
Interest Income (Gross):		
(i) On Fixed deposits with Bank	84.56	48.71
(ii) On Non Current Investments (tax-free)	14.32	14.36
(iii) On Others	5.60	6.41
	104.48	69.48
Dividend Income from Investments in Mutual Funds :  Net gain/(loss) on sale of investments:	135.31	141.29
(i) From Current Investments	82.20	423.10
(ii) From Non Current Investments	53.91	271.72
	136.11	694.82
Mark to Market Gain on Mutual Fund Investments (IND AS)	127.57	109.55
Profit on sale of Fixed Assets	6.16	-
Foreign Exchange Loss/(Gain) Other non-operating income:	-	30.16
Miscellaneous Income	4.96	8.03
Doubtful Debts Provision written back	5.11	0.49
	10.07	8.52
Total Control of the	519.71	1,053.82
NOTE NO.28 : COST OF MATERIAL CONSUMED		
Cost of Raw Material Consumed	34,951.30	32,180.50
Packing Material Consumed	194.40	188.65
Consumable Stores Consumed	25.48	31.03
Total of Material Consumed	35,171.18	32,400.19



Particulars	Year ended March 31, 2022	Year ended March 31, 2021
NOTE NO.29 : PURCHASE OF STOCK IN TRADE		- Water 61, 2021
Purchases		
Bulk drugs and Chemicals	3,082.53	348.31
Total		348.31
NOTE NO. 30: CHANGES IN INVENTORIES OF FINISHED GOODS AND WO	DRK IN PROGRESS	
Opening Stock :		
Work-in-Progress	314.65	2,667.50
Finished Goods	2,499.67	378.14
Less : Closing Stock	2,814.32	3,045.64
Work-in-Progress	797.22	314.65
Finished Goods	2,502.73	2,499.67
Timonou Cocuc	3,299.95	2,814.32
Net (Increase) / Decrease in Inventories		231.31
NOTE NO.31 : EMPLOYEE BEBEFIT EXPESNES		
-Salaries and wages	1,413.39	1,328.60
-Contribution to provident and other funds	70.43	71.83
- Staff welfare expenses	26.24	28.69
Total	1,510.05	1,429.12
NOTE NO.32 : FINANCE COST		
(a) Interest expenses	86.00	146.13
(b) Interest on lease liabilities	10.09	3.32
Total	96.09	149.45
NOTE NO. 33 : OTHER EXPENSES		
Laboratory Expenses	112.08	113.20
Power and Fuel	880.00	865.75
Rent Expenses	37.70	27.61
Repairs and Maintenance to:		
Machineries	209.79	201.33
Building	10.63	32.57
Others	105.79	79.99
Insurance Charges	60.85	62.83
Rates and Taxes	4.43	6.01

Particulars		Year ended March 31, 2022	Year ended March 31, 2021
Processing & Micronising Charges	-	1,164.83	1,027.37
Foreign Exchange Loss/(Gain)		164.90	-
Testing Charges		7.30	1.89
Travelling & Conveyance Expenses		27.58	51.22
Shipment and Export Expenses		386.47	328.19
Freight and Forwarding		77.61	64.40
Motor Vehicle Expenses		47.92	51.03
Bank Charges		61.90	53.57
Telephone & Courier Expenses		11.95	12.31
Brokerage and Commission		349.15	314.29
Membership Fees and Subscription		1.30	1.42
Sales Promotion Expenses		1.84	1.79
Professional Charges		52.77	55.18
Donation		0.02	-
Director Sitting Fees		21.10	18.40
Miscellaneous Expenses		841.32	818.93
(Gain)/loss on sale of Fixed Assets		-	3.21
Bad Debts Written Off		-	38.90
Corporate Social Responsibility (""CSR"") Expenditure [See Note no. 50]		55.53	90.09
Auditor's Remuneration [See Note no. 47]		7.18	7.25
	Total	4,701.94	4,328.73

### **NOTE NO.34**

### Financial instruments - Fair values and risk management

### A. Accounting classification and fair values

The following table shows the carrying amounts and fair values of financial assets and financial liabilities, including their levels in the fair value hierarchy. It does not include fair value information for financial assets and financial liabilities not measured at fair value if the carrying amount is a reasonable approximation of fair value.

(₹ in Lakhs)

Financial assets	As at 31 March 2022						
	Ca	arrying amou	nt		Fair	value	
	Fair value through profit and loss	Amotised Cost	Total	Level 1	Level 2	Level 3	Total
Cash and cash equivalents (Including other bank balances)	-	1,594.82	1,594.82	-	-	-	-
Mutual Fund	4,087.39	-	4,087.39	-	4,087.39		4,087.39
Loans	-	78.82	78.82	-	-	-	-
Trade and other receivables	-	13,570.83	13,570.83	-	-	-	-
Other financial assets	-	407.51	407.51	-	-	-	-
Bonds	-	180.75	180.75	-	-	-	-



Financial assets	As at 31 March 2022						
	Ca	arrying amou	nt		Fair v	/alue	
	Fair value through profit and loss	Amotised Cost	Total	Level 1	Level 2	Level 3	Total
Security deposit	-	108.51	108.51	-	-	-	-
TOTAL	4,087.39	15,941.24	20,028.63	-	4,087.39	-	4,087.39
Financial liabilities							
Other financial liabilities	-	420.16	420.16	-	-	-	-
Short term borrowings	-	311.10	311.10	-	-	-	-
Trade and other payables	-	12,157.42	12,157.42	-	-	-	-
Lease liability	-	111.25	111.25	-	-		-
TOTAL	-	12,999.93	12,999.93	-	-	-	-

Financial assets		As at 31 March 2021						
		Ca	arrying amou	nt		Fair v	/alue	
		Fair value through profit and loss	Amotised Cost	Total	Level 1	Level 2	Level 3	Total
"Cash and cash equivalents (Including other bank balances)"		-	2,009.15	2,009.15	-		-	-
Mutual Fund		2,463.37	-	2,463.37	-	2,463.67	-	2,463.37
Loans		-	92.98	92.98	-	-	-	-
Trade and other receivables		-	10,686.08	10,686.08	-	-	-	-
Other financial assets		-	633.46	633.46	-	-	-	-
Bonds		-	566.99	566.99	-	-	-	-
Security deposit		-	108.22	108.22	-	-	-	-
	TOTAL	2,463.37	14,096.88	16,560.25	-	2,463.67	-	2,463.37
Financial liabilities								
Other financial liabilities		-	468.14	468.14	-	-	-	-
Short term borrowings		-	1,359.77	1,359.77	-	-	-	-
Trade and other payables		-	12,001.59	12,001.59	-	-	-	-
Lease liability		-	7.77	7.77	-	-		-
	TOTAL	-	13,837.27	13,837.27	-	-	-	-

Fair values for financial instruments carried at amortised cost approximates the carrying amount, accordingly the fair values of such financial assets and financial liabilities have not been disclosed separately.

### B. Measurement of fair values

Ind AS 107, 'Financial Instrument - Disclosure' requires classification of the valuation method of financial instruments measured at fair value in the Balance Sheet, using a three level fair-value-hierarchy (which reflects the significance of inputs used in the measurements). The hierarchy gives the highest priority to un-adjusted quoted prices in active markets for identical assets or liabilities (Level 1 measurements) and lowest priority to un-observable inputs (Level 3 measurements). Fair value of derivative financial assets and liabilities are estimated by discounting expected future contractual cash flows using prevailing market interest rate curves. The three levels of the fair-value-hierarchy under Ind AS 107 are described below:

Level 1 : Level 1 Heirarchy includes financial instruments measured using quoted prices.

Level 2 : The fair value of financial instruments that are not traded in an active market are determined using valuation techniques which maximise the use of observable market data and rely as little as possible on entity specific estimates. If all significant inputs required to fair value an instrument are observable, the instrument is included in level 2.

Level 3 : If one or more of the significant inputs are not based on observable market data, the instrument is included in level 3. e.g. unlisted equity securities.

### Transfers between Levels

There have been no transfers between Levels during the reporting periods

The following tables show the valuation techniques used in measuring Level 2 and Level 3 fair values, as well as the significant unobservable inputs used.

### Financial instruments measured at fair value

Туре	Valuation technique	Significant unobservable inputs	Inter-relationship between significant unobservable inputs and fair value measurement
Level 2:			
Mutual Fund	Net Asset Value	Not applicable	Not applicable

There are no transfers betweeen the levels

### C. Financial risk management

The Company has exposure to the following risks arising from financial instruments:

- Credit risk ;
- Liquidity risk; and
- Market risk

### i. Risk management framework

The Company's board of directors has overall responsibility for the establishment and oversight of the Company risk management framework. The board of directors is responsible for developing and monitoring the Company risk management policies.

The Company's risk management policies are established to identify and analyse the risks faced by the Company, to set appropriate risk limits and controls and to monitor risks and adherence to limits. Risk management policies and systems are reviewed regularly to reflect changes in market conditions and the Company's activities. The Company, through its training and management standards and procedures, aims to maintain a disciplined and constructive control environment in which all employees understand their roles and obligations.

The audit committee oversees how management monitors compliance with the company's risk management policies and procedures, and reviews the adequacy of the risk management framework in relation to the risks faced by the Company. The audit committee is assisted in its oversight role by internal audit. Internal audit undertakes both regular and adhoc reviews of risk management controls and procedures, the results of which are reported to the audit committee.

### ii. Credit risk

Credit risk is the risk of financial loss to the Company if a customer or counterparty to a financial instrument fails to meet its contractual obligations, and arises principally from the Company's receivables from customers and investments in debt securities, cash and cash equivalents, mutual funds, bonds etc.

The carrying amount of financial assets represents the maximum credit exposure.

### Trade and other receivables

Around 47% of the sales are export sales. For major part of the sales, customer credit risk is managed by requiring domestic and export customers to pay advances before transfer of ownership, therefore substantially eliminating the Company's credit risk in this respect.

Based on prior experience and an assessment of the current economic environment, management believes that no provision is required for credit risk wherever credit is extended to customers.

Management believes that the unimpaired amounts that are past due by more than 6 monhs are still collectible in full, based on historical payment behaviour.

### Provision for doubtful debts movement

Particulars	(₹ in Lakhs )
Balance as at March 31, 2020	25.59
Impairment loss recognised	25.59
Amounts written off	(26.09)
Balance as at March 31, 2021	25.09
Impairment loss recognised	19.98
Amounts written off	(25.09)
Balance as at March 31, 2022	19.98

### Concentration of credit risk

At 31st March 2022, the carrying amount of the Company's most significant customer is Rs. 5,644.52 lakhs (31st March, 2021 : Rs. 4,342 lakhs)

### Loan to others

The credit worthiness of the counter party is evaluated by the management on an ongoing basis and is considered to be good. The Company did not have any amounts that were past due but not impaired. The Company has no collateral in respect of these loans.

### Investment in mutual funds and bonds

The investment in mutual funds, Government bonds are entered into with credit worthy fund houses, Government of India and financial institution respectively. The credit worthiness of these counter parties are evaluated by the management on an ongoing basis and is considered to be good. The Company does not expect any losses from non-performance by these counter-parties.

### Cash and cash equivalents

Credit risk from balances with banks is managed by the Company's treasury department in accordance with the company's policy. Investment of surplus funds are made in mainly in mutual funds with good returns and within approved credit ratings.

Other than trade and other receivables, the Company has no other financial assets that are past due but not impaired.

### iii. Liquidity risk

Liquidity risk is the risk that the Company will not be able to meet its financial obligations as they become due. The Company manages its liquidity risk by ensuring, as far as possible, that it will always have sufficient liquidity to meet its liabilities when due, under both normal and stressed conditions, without incurring unacceptable losses or risk to the Company's reputation.

The Company has obtained fund and non-fund based working capital lines from one bank. The Company also constantly monitors funding options available in the debt and capital markets with a view to maintaining financial flexibility.

As at 31st March, 2022, the Company had working capital of Rs. 12,778.12 lakhs, including cash and cash equivalents of Rs. 379.58 lakhs and highly marketable current investments of Rs. 2,146.89 lakhs.

As at 31st March, 2021, the Company had working capital of Rs. 9826.07 lakhs, including cash and cash equivalents of Rs. 219.84 lakhs and highly marketable current investments of Rs. 1,101.45 lakhs.

### Exposure to liquidity ris

The table below analyses the Company's financial liabilities into relevant maturity groupings based on their contractual maturities:

(₹ in Lakhs)

Contractual cash flows									
As at 31st March 2022	Carrying amount	Total	1 year or less	1-2 years	2-5 years	More than 5 years			
Non-derivative financial liabilities									
Secured borrowings	311.10	311.10	311.10	-	-	-			
Trade and other payables	12,157.42	12,157.42	12,157.42	-	-	-			
Other financial liabilities	404.80	404.80	404.80	-	-	-			
Unpaid Dividend	15.36	15.36	15.36	-	ı	-			
Derivative Liability	1	-	-	-	ı	-			
		Contractual c	ash flows						
As at 31st March 2021	Carrying amount	Total	1 year or less	1-2 years	2-5 years	More than 5 years			
Non-derivative financial liabilities									
Secured borrowings	1,359.77	1,359.77	1,359.77	-	-	-			
Trade and other payables	12,001.59	12,001.59	12,001.59	-	-	-			
Other financial liabilities	448.39	448.39	448.39	-	-	-			
Unpaid Dividend	19.45	19.45	19.45	-	-	_			
Derivative Liability	0.31	0.31	0.31						

### iv. Market risk

Market risk is the risk of loss of future earnings, fair values or future cash flows that may result from adverse changes in market rates and prices (such as interest rates, foreign currency exchange rates) or in the price of market risk-sensitive instruments as a result of such adverse changes in market rates and prices. Market risk is attributable to all market risk-sensitive financial instruments, all foreign currency receivables and payables and all short term and long-term debt. The Company is exposed to market risk primarily related to foreign exchange rate risk, interest rate risk and the market value of its investments. Thus, the Company's exposure to market risk is a function of investing and borrowing activities and revenue generating and operating activities in foreign currencies.

### a) Currency risk

The company is exposed to currency risk to the extent that there is a mismatch between the currencies in which sales, purchase, other expenses and borrowings are denominated and the functional currency of the company. The functional currency of the company is Indian Rupees (INR). The currencies in which these transactions are primarily denominated is USD.

### **Exposure to currency risk**

The summary quantitative data about the Company's exposure to currency risk as reported to the management of the Company is as follows:

(₹ in Lakhs)

Particulars	As at 31st March 2022		As at 31 <sup>st</sup> March 2021	
	EUR	USD	EUR	USD
Financial assets (A)				
Trade receivables		5,557.09		4,427.93
		5,557.09		4,427.93
Financial liabilities(B)				
Secured Loans	-	-	-	-
Trade payables	_	8,829.55		10,027.65
	_	8,829.55		10,027.65
Net statement of financial position	-	(3,272.46)	-	(5,599.72)
exposure (A-B)				

### Sensitivity analysis

The strenghtening / weakening of the respective foreign currencies with respect to functional currency of Company would result in increase or decrease in profit or loss and equity as shown in table below. This analysis assumes that all other variables, in particular interest rates, remain constant. The following analysis has been worked out based on the exposures as of the date of statements of financial position.

(₹ in Lakhs)

Particulars	Profit / (loss)				
	Strengthening / Weakening %	Strengthening	Weakening		
As at 31 <sup>st</sup> March, 2022					
EUR	2%	-	-		
USD	3%	(98.17)	98.17		

(₹ in Lakhs)

Particulars	Profit / (loss)				
	Strengthening / Weakening %	Strengthening	Weakening		
As at 31st March, 2021					
EUR	2%	-	-		
USD	3%	(167.99)	167.99		

(Note: The impact is indicated on the profit/loss before tax basis)

#### b) Interest rate risk

Interest rate risk is the risk that the fair value or future cash flows of a financial instrument will fluctuate because of changes in interest rates.

For details of the Company's short-term loans and borrowings, including interest rate profiles, refer to Note of these financial statements.

		(₹ in Lakhs)
Particulars	As at	As at
	31st March, 2022	31 <sup>st</sup> March, 2021
Fixed-rate instruments		
Financial assets	1,735.63	2,445.07
Financial liabilities	(311.10)	(1,359.77)
	1,424.53	1,085.30

There are no variable rate instuments (Finacial assets and Financial liabilities)

#### Interest rate sensitivity - fixed rate instruments

The company's fixed rate borrowings are carried at amortised cost. They are therefore not subject to interest rate risk as defined in IND AS 107, since neither the carrying amount nor the future cash flow will fluctuate because of a change in market interest rates.

#### **NOTE NO.35**

#### **Hedge accounting**

As part of its risk management strategy, the company endeavors to hedge its net foreign currency exposure of highly forecasted foreign currency transactions. The company uses forward contracts to hedge its currency exposure.

The forward contracts are generally denominated in the same currency in which the sales realization is likely to take place.

Financial contracts designated as hedges are accounted for in accordance with the requirements of Ind AS 109 depending upon the type of hedge.

#### **NOTE NO.36**

#### Related Party Disclosures \*

(Where transactions have taken place)

#### a) Key Management Personnel (KMP)

Ritesh B. Shah (Joint Managing Director), Vivek B. Shah (Joint Managing Director), Darshan Rampariya (Chief Financial Officer), Ashwini Ambrale (Company Secretary and Compliance Officer) upto 13th January, 2022 and Bharat Gangani (Company Secretary and Compliance Officer) w.e.f. 4<sup>th</sup> February, 2022.

#### b) Relatives of Key Management Personnel:

Bharat N. Shah, Gaurav Satish Shah

c) Other Related Parties -(Enterprises-KMP having significant influence/owned by major shareholders)

S Kant Healthcare Ltd, Sevantilal Kantilal Trust, Eskay Iodine Pvt. Ltd., S.Kant Chemicals Pvt. Ltd. and S K & Others

#### **II** Related Party Transactions

₹ in Lakhs

Transactions	As a	t 31st March 2	022	As a	at 31st March 2	021
	Key Management Personnel	Relatives of (KMP)	Other related Party	Key Management Personnel	Relatives of (KMP)	Other related Party
Income						
Sale of Goods/ Materials	-	-	3,375.30	-	-	1,815.69
Testing Charges Received	-	-	-	-	-	0.08
Expenses						
Commission Paid	-	10.31	53.45	-	-	73.35
Rent Paid	-	-	-	-	-	-
Purchases of Raw Material/ Trading Purchase	-	-	26.02	-	-	9.14
Reimbursement (receipt) of Exhibition / Other Expenses	-	-	-	-	-	2.12
Reimbursement (Payment) of Society Maint. Charges	-	-	68.37	-	-	90.38
Managing Director's Remuneration	82.39	-	-	53.66	-	-
Director's Sitting Fees	-	5.20	-	-	2.20	-
Salary Paid	38.17	-	-	98.46	-	-
CSR Expenditure	-	-	21.08	-	-	31.92

₹ in Lakhs

Particulars	Key Mana Perso			Relatives of (KMP)		ated Party
Outstanding Balances	As at 31st March 2022	As at 31st March 2021	As at 31st March 2022	As at 31st March 2021	As at 31st March 2022	As at 31st March 2021
Short Term Provision	37.23	24.08	-	-	-	-
Assets						
Trade Receivables	-	-	-	-	914.40	375.88
Liabilities						
Trade Payables	-	-	9.43	-	7.33	15.19

#### Disclosure in Respect of Related Party Transaction during the year :

Pa	rticulars	Key Management Personnel			Relatives of Key Management Personnel or indirect control or substantial influence		or indirect control or		tal
(i)	Transactions during the year:	As at 31st March 2022	As at 31st March 2021	As at 31st March 2022	As at 31st March 2021	As at 31st March 2022	As at 31st March 2021	As at 31st March 2022	As at 31st March 2021
	Income :-								
	Sales								
a)	S. Kant Healthcare Ltd.	-	-	-	-	3,370.77	1,815.69	3,370.77	1,815.69
b)	S. Kant Chemicals Pvt. Ltd	-	-	-	-	4.48	1	4.48	-
c)	Eskay Iodine Pvt. Ltd.	-	-	-	-	0.05	-	0.05	-
	Total	-	-	-	-	3,375.30	1,815.69	3,375.30	1,815.69

Pa	rticulars		nagement onnel		es of Key nt Personnel	or indirect	nder direct control or I influence	To	otal
(i)	Transactions during the year:	As at 31st March 2022	As at 31st March 2021	As at 31st March 2022	As at 31st March 2021	As at 31st March 2022	As at 31st March 2021	As at 31st March 2022	As at 31st March 2021
	Testing Charges Received								
a)	Eskay lodine Pvt. Ltd.	-	-	-	-	-	0.08	-	0.08
	Total	-	-	-	-	-	0.08	-	0.08
	Expenses :-								
	Commission Paid								
a)	S. Kant Chemicals Pvt. Ltd	-	-	-	-	53.45	73.35	53.45	73.35
b)	Gaurav Satish Shah	-	-	10.31	-	-	-	10.31	-
ŕ	Total	-	-	10.31	-	53.45	73.35	63.76	73.35
	Purchases of Raw Material/Trading Purchase								
a)	Eskay Iodine Pvt. Ltd.	-	-	-	-	12.71	7.39	12.71	7.39
b)	S. Kant Healthcare Ltd.	-	-	-	-	13.31	1.76	13.31	1.76
,	Total	-	-	-	-	26.02	9.14		9.14
	Reimbursement (receipt) of Exhibition /Other Expenses								
a)	Eskay lodine Pvt. Ltd.	-	-	-	-	-	2.12	-	2.12
	Total	-	-	-	-	-	2.12	-	2.12
	Reimbursement (Payment) of Society Maint. Charges / Travelling Exp / Office Sharing Exp.								
a)	S. Kant Healthcare Ltd.	-	-	-	-	1.61	1.63	1.61	1.63
	b) Eskay Iodine Pvt. Ltd.	-	-	-	-	35.25	47.22	35.25	47.22
	c) S K &Others	-		-	-	31.51	41.53	31.51	41.53
	Total	-	-	-	-	68.37	90.38	68.37	90.38
	Managing Director's Remuneration**								
a)	<b>'</b>	-	53.66	-	-	-	-	-	53.66
b)	Ritesh B. Shah	40.09	-	-	-	-	-	40.09	-
c)		42.30	-	-	-	-	-	42.30	-
	Total	82.39	53.66	-	-	-	-	82.39	53.66
	Director's Sitting Fees								
a)	Bipin N. Shah	-	-	3.10	-	-	-	3.10	
b)		-	-	2.10	2.20		-	2.10	2.20
	Total	-	-	5.20	2.20	-	-	5.20	2.20
	Salary Paid**								
a)		-	36.39	-	-	-	-	-	36.39
b)	Ritesh B. Shah	-	30.63	-	-	-	-	-	30.63
c)	Darshan Rampariya	30.00	24.07	-	-	-	-	30.00	24.07
d)	Bharat Gangani	1.47	-	-	-	-	-	1.47	-
e)		6.71	7.37	-	-	-	-	6.71	7.37
	Total	38.17	98.46	-	-	-	-	38.17	98.46
	CSR Expenditure								
a)		-	-	-	-	21.08	31.92	21.08	31.92
	Year end balances :-								
	Assets :-								
	Trade Receivables								

Pa	rticulars		nagement onnel	Relatives of Key Management Personnel		Entities under direct or indirect control or substantial influence		Total	
(i)	Transactions during the year:	As at 31st March 2022	As at 31st March 2021	As at 31st March 2022	As at 31st March 2021	As at 31st March 2022	As at 31st March 2021	As at 31st March 2022	As at 31st March 2021
a)	S. Kant Healthcare Ltd.	-	-	-	-	914.40	375.88	914.40	375.88
	Total	-	-	-	-	914.40	375.88	914.40	375.88
	Liabilities :-								
	Trade Payables								
a)	S. Kant Chemicals Pvt Ltd.	-	-	-	-	10.06	25.10	10.06	25.10
b)	S K &Others	-	-	-	-	(2.73)	(9.91)	(2.73)	(9.91)
c)	Gaurav Satish Shah	-	-	9.43	-	-	-	9.43	-
	Total	-	-	9.43	-	7.33	15.19	16.76	15.19
	Short Term Provisions								
a)	Bipin N. Shah	-	24.08	-	-	-	-	-	24.08
b)	Ritesh B. Shah	18.61	-	-	-	-	-	18.61	-
c)	Vivek B. Shah	18.61	-	-	-	-	-	18.61	-
	Total	37.23	24.08	-	-		-	37.23	24.08

<sup>\*\*</sup> Excluding Provision for gratuity and leave encashment

#### Terms and conditions of transactions with related parties

All the related party transactions were made on terms equivalent to those that prevail in an arm's length transactions.

\$ All the related party transactions were made on terms equivalent to those that prevail in an arm's length transactions.

No amount in respect of related parties have been written off/back or are provided for.

#### **NOTE NO.37**

#### i) Tax Reconciliation

#### (a) The Income tax expense consists of the following:

Particulars	Year ended 31 <sup>st</sup> March, 2022	Year ended 31 <sup>st</sup> March, 2021
Current income tax	1,058.00	930.83
Deferred tax expense	(99.46)	65.01
MAT credit entitlement	-	15.67
Income tax of earlier years	(102.47)	
Tax expense for the year	856.07	1,011.51

#### (b) Amounts recognised in other comprehensive income

(	′₹	in	La	k	hs
-1	•		Lu		110

(₹ in Lakhs)

Particulars	Year ended 31 <sup>st</sup> March, 2022	Year ended 31 <sup>st</sup> March, 2021
Items that will not be reclassified to profit or loss		
Remeasurement of post employment benefit obligations		
Before tax	11.33	-
Tax (expense) benefit	(2.85)	<u>-</u> _
Net of tax	8.48	

<sup>\*</sup> Parties identified by the Management and relied upon by the auditors.

The reconciliation of estimated income tax expenses at statutory income tax rate to income tax expense reported in statement of Profit and loss is as follows:

(₹ in Lakhs)

Particulars	Year ended 31 <sup>st</sup> March, 2022	Year ended 31 <sup>st</sup> March, 2021
Profit before tax	3,912.20	3,855.14
Indian statutory income tax rate	25.168%	29.120%
Expected income tax expenses	984.62	1,122.62
Tax effect of adjustments to reconcile expected income tax expense to reported income tax expenses:-		
Income exempt from income taxes	(3.15)	(3.65)
Additional allowances/deductions	(0.39)	(11.39)
Effect of non-deductible expenses / non taxable Income (Net) for the purpose of Income Tax	(121.04)	(96.07)
Impact of differencial tax rate	(3.97)	
Total Income Tax expenses	856.07	1,011.51
Effective Tax Rate	21.882%	26.238%

#### ii) Deferred Tax Disclosure

#### (a) Movement in deferred tax balances

(₹ in Lakhs)

Particulars	Net balance as at 1 <sup>st</sup> April, 2021	Recognised in profit or loss	Recognised in OCI	Net Deferred tax asset as at 31st March, 2022
Deferred tax asset/ (liabilites)				
Property, plant and equipment	(202.30)	113.83	-	(88.47)
Employee benefits	67.92	(5.38)	(2.85)	59.69
Other items	32.97	(9.00)	-	23.97
Tax assets/ (liabilities)	(101.41)	99.45	(2.85)	(4.81)

#### (b) Movement in deferred tax balances

(₹ in Lakhs)

Particulars	Net balance as at 1 <sup>st</sup> April, 2020	Recognised in profit or loss	Recognised in OCI	Net Deferred tax asset as at 31st March, 2021
Deferred tax asset/ (liabilites)				
Property, plant and equipment	(139.17)	(63.13)	-	(202.30)
Employee benefits	60.38	7.54	-	67.92
Other items	42.39	(9.42)	-	32.97
MAT Credit entitlement	15.67	(15.67)	-	-
Tax assets/ (liabilities)	(20.73)	(80.68)	-	(101.41)

The company offsets tax assets and liabilities if and only if it has a legally enforceable right to set off current tax assets and current tax liabilities and the deferred tax assets and deferred tax liabilities relate to income taxes levied by the same tax authority.

Significant management judgement is required in determining provision for income tax, deferred income tax assets and liabilities and recoverability of deferred income tax assets. The recoverability of deferred income tax assets is based on estimates of taxable income in which the relevant entity operates and the period over which deferred income tax assets will be recovered.

#### **NOTE NO. 38**

#### **Capital Management**

The Company's policy is to maintain a strong capital base so as to maintain investor, creditor and market confidence and to sustain future development of the business. Management monitors the return on capital as well as the level of dividends to ordinary shareholders.

The Company monitors capital using a ratio of 'net debt' to 'equity'. For this purpose, net debt is defined as total debt, comprising loans and borrowings less cash and cash equivalents and current investments.

The Company's net debt to equity ratio as at 31st March 2022 and 31st March 2021 was as follows.

(₹ in Lakhs)

Particulars	As at 31st March, 2022	As at 31 <sup>st</sup> March, 2021
Current Borrowings	311.10	1,359.77
Gross Debt	311.10	1,359.77
Less - Cash and Cash Equivalents	379.58	219.84
Less - Current Investments	2,146.89	1,101.45
Net debt	(2,215.37)	38.48
Total equity	21,377.28	19,064.35
Net debt to Equity ratio*		0.0020

<sup>\*</sup>Since Net debt to Equity ratio result is negative, the same is shown as nil.

#### **NOTE NO.39**

#### **Earning Per Share (EPS):**

Basic EPS and Diluted EPS amounts are calculated by dividing the profit for the year attributable to equity holders of the company by the weighted average number of Equity shares outstanding during the year.

(₹ in Lakhs)

Particulars	As at 31 <sup>st</sup> March, 2022	As at 31 <sup>st</sup> March, 2021
Profit attributable to equity holders (Rs. in Lakhs)	3,056.13	2,843.63
Weighted average number of shares oustanding during the year	5,01,12,000	5,01,12,000
Nominal Value of Equity Shares (in Rs.)	5	5
Earning Per Share Basic and Diluted (in Rs.)	6.10	5.67

#### **NOTE NO.40**

#### **Right Of Use Assets:**

The Company has lease contracts for various item of buildings in its operation. Lease of building generally have lease term between 1 to 2 years. The Companies obligation under it leases are secured by the lessor title to the lease assets. Generally the Company is restricted from assigning and sub leasing the lease assets. There are no major lease contracts that include extension and termination options and variable lease payments. The effective rate of interest for lease liabilities is 10%.

₹ in lakhs

# Notes on Financial Statements for the Financial year ended on March 31, 2022

Set out below are the carring amounts of rights-of-use assets recognised and the movement during the period:

Particulars	As at 31st March, 2022	As at 31st March, 2021
Opening Balance	7.05	56.62
Addition	126.91	-
Less: Depreciation expenses	28.20	49.57
Closing Balance	105.76	7.05
Set out below are the carring amounts of lease liabilities and the movement	ts during the period:	₹ in lakhs
Particulars	As at 31 <sup>st</sup> March, 2022	As at 31 <sup>st</sup> March, 2021

Particulars	As at	As at
	31st March, 2022	31st March, 2021
Opening Balance	7.77	59.46
Additions	126.91	0.00
Accretion of Interest	10.09	3.32
Less: Payments	33.53	55.02
Closing Balance	111.25	7.77
Current	20.58	7.77
Non-Current	90.67	0.00

#### The following are the amounts recognised in pofit and loss:

The females and the difference for the point that it is a		
		₹ in lakhs
Particulars	As at	As at
	31st March, 2022	31st March, 2021
Depreciation expenses of right of use assets	28.20	49.57
Interest expenses on lease liabilities	10.09	3.32
Expenses relating to short term lease and low value leased (included in other expenses accrued in current year and paid in earlier year)	37.70	27.61
Total amount recogised in proft and loss	75.99	80.50

The Company had total cash outflow for lease of Rs. 71.23 lakhs during the year ended on 31st March, 2022 (previous year Rs. 82.63 lakhs).

#### **NOTE NO.41**

As at 31st March,2020, the Company has certain dues to suppliers registered under Micro, Small and Medium Enterprises Development Act, 2006 ('MSMED Act'). The disclosures pursuant to the said MSMED Act are as follows:

DCV	siopment rot, 2000 ( WeWED rot ). The disclosures pursuant to the said Wer	VILD / tot are as follows.	•
			₹ in lakhs
		As at 31 <sup>st</sup> March, 2022	As at 31 <sup>st</sup> March, 2021
a)	The principal amount remaining unpaid to any supplier at the end of the year	14.92	55.47
b)	Interest due remaining unpaid to any supplier at the end of the year	-	-
c)	The amount of interest paid by the buyer in terms of section 16 of the MSMED Act, 2006, along with the amount of the payment made to the supplier beyond the appointed day during the year	-	-

		As at 31 <sup>st</sup> March, 2022	As at 31 <sup>st</sup> March, 2021
d)	The amount of interest due and payable for the period of delay in making payment (which have been paid but beyond the appointed day during the year) but without adding the interest specified under the MSMED Act, 2006	-	-
e)	The amount of interest accrued and remaining unpaid at the end of each accounting year		-
f)	The amount of further interest remaining due and payable even in the succeeding years, until such date when the interest dues above are actually paid to the small enterprises, for the purpose of disallowance of a deductible expenditure under section 23 of the MSMED Act, 2006	-	-

Disclosure of payable to vendors as defined under the "Micro, Small and Medium Enterprise Development Act, 2006" is based on the information available with the Company regarding the status of registration of such vendors under the said Act, as per the intimation received from them on requests made by the Company. There are no overdue principal amounts / interest payable amounts for delayed payments to such vendors at the Balance Sheet date. There are no delays in payment made to such suppliers during the year or for any earlier years and accordingly there is no interest paid or outstanding interest in this regard in respect of payment made during the year or on balance brought forward from previous year.

#### **NOTE NO.42**

#### **Employee Benefit obligations**

#### (A) Defined Contribution Plan

The Company has various schemes for long-term benefits such as provident fund and superannuation. In case of funded schemes, the funds are recognised by the Income tax authorities and administered through trustees /appropriate authorities. The Company's defined contribution plans are superannuation and employees' pension scheme (under the provisions of the Employees' Provident Funds and Miscellaneous Provisions Act, 1952) since the Company has no further obligation beyond making the contributions. The liability of the Company on the exempt Provident Fund managed by the trustees is restricted to the interest shortfall if any.

		(₹ in Lakhs)
Particulars	Year ended	Year ended
	31st March 2022	31st March 2021
Charge to the Statement of Profit and Loss based on contributions:		
Employees' Provident fund	42.74	42.80

#### (B) Defined Benefit Plan

In accordance with the provisions of the Payment of Gratuity Act, 1972, the Company has a defined benefit plan which provides for gratuity payments. The plan provides a lump sum gratuity payment to eligible employees at retirement or termination of their employment. The amounts are based on the respective employee's last drawn salary and the years of employment with the Company.

Liabilities in respect of the gratuity plan are determined by an actuarial valuation, based upon which the Company makes annual contributions to the Group Gratuity cum Life Assurance Schemes administered by the LIC of India, a funded defined benefit plan for qualifying employees. Trustees administer the contributions made by the Company to the gratuity scheme.

The most recent actuarial valuation of the defined benefit obligation along with the fair valuation of the plan assets in relation to the gratuity scheme was carried out as at March 31, 2022. The present value of the defined benefit obligations and the related current service cost and past service cost, were measured using the Projected Unit Credit Method.



Based on the actuarial valuation obtained in this respect, the following table sets out the details of the employee benefit obligation and the plan assets as at balance sheet date:

Particulars         As at 31 March 2022 (2011 March 2022) (2011 March 2011 March 2022) (2011 March 2011				(₹ in Lakhs )
(i)         Change in Defined Benefit Obligation         (Funded plan)         (Funded plan)           Opening defined benefit obligation         196.86         186.43           Amount recognised in profit and loss         25.49         19.61           Interest cost         12.14         11.22           Amount recognised in other comprehensive income         4.21.24         11.22           Amount recognised in other comprehensive income         4.21.24         11.22           Amount recognised in other comprehensive income         4.35.75         3.95           Experience adjustment         (35.75)         3.95           Experience adjustment         5.93         (3.18)           Other (Past Service cost)         5.93         (3.18)           Other (Past Service cost)         5.93         (21.17)           Closing defined benefit obligation         219.62         196.86           Adjustment to Opening fair value of plan assets         95.72         98.65           Adjustment to Opening fair value of plan assets         95.72         98.65           Adjustment to Opening fair value of plan assets         95.72         98.65           Adjustment to Opening fair value of plan assets         95.72         98.65           Actuarial gain (loss)         0.33         0.77	Par	ticulars		
(i)         Change in Defined Benefit Obligation Opening defined benefit obligation Amount recognised in profit and loss         196.86         186.43           Amount recognised in profit and loss         25.49         19.61           Interest cost         12.14         11.22           Amount recognised in other comprehensive income         4.25.49         19.61           Actuarial loss / (gain) arising from:         5.25.20         5.25.20           Demographic assumptions         19.32         -           Financial assumptions         (35.75)         3.95           Experience adjustment         5.93         (3.18)           Other (Past Service cost)         -         -           Experience adjustment         5.93         (3.18)           Other (Past Service cost)         -         -           Experience adjustment         5.93         (3.18)           Other (Past Service cost)         -         -           Closing defined benefit obligation         219.62         196.86           (ii)         Change in Fair Value of Assets         -         (4.88)           Opening fair value of plan assets         95.72         98.65           Adjustment to Opening fair value of plan assets         95.72         98.65           Adjustment to Opening			Gratuity	Gratuity
Opening defined benefit obligation         196.86         186.43           Amount recognised in profit and loss         25.49         19.61           Current service cost         12.14         11.22           Amount recognised in other comprehensive income         42.14         11.22           Amount recognised in other comprehensive income         35.75         3.95           Actuarial loss / (gain) arising from:         5.93         (3.18)           Demographic assumptions         35.75         3.95           Experience adjustment         5.93         (3.18)           Other (Past Service cost)         -         -           Charge in Fair value cost         4.38         (21.17)           Closing defined benefit obligation         219.62         196.86           (ii) Change in Fair Value of Assets         95.72         98.65           Opening fair value of plan assets         95.72         98.65           Adjustment to Opening fair value of plan assets         -         (4.88)           Amount recognised in other comprehensive income         6.55         5.81           Amount recognised in other comprehensive income         0.83         0.77           Other(transfer in fund)         -         -           Contributions by employer         22.80 <th></th> <th></th> <th>(Funded plan)</th> <th>(Funded plan)</th>			(Funded plan)	(Funded plan)
Amount recognised in profit and loss         25.49         19.61           Current service cost         12.14         11.22           Amount recognised in other comprehensive income         12.14         11.22           Amount recognised in other comprehensive income         32.57         3.95           Charrial cassumptions         19.32         -           Financial assumptions         (35.75)         3.95           Experience adjustment         5.93         (3.18)           Other (Past Service cost)         -         -           Closing defined benefit obligation         219.62         196.86           (ii) Change in Fair Value of Assets         -         (4.88)           Opening fair value of plan assets         95.72         98.65           Adjustment to Opening fair value of plan assets         -         (4.88)           Amount recognised in other comprehensive income         6.55         5.81           Amount recognised in other comprehensive income         0.83         0.77           Other(transfer in fund)         -         -           Contributions by employer         22.80         16.54           Benefits paid         (4.38)         (21.17)           Closing fair value of plan assets         121.52         95.72	(i)	Change in Defined Benefit Obligation		
Current service cost Interest Income Inte		Opening defined benefit obligation	196.86	186.43
Interest cost		Amount recognised in profit and loss		
Amount recognised in other comprehensive income           Actuarial loss / (gain) arising from:         19.32         -           Demographic assumptions         (35.75)         3.95           Experience adjustment         5.93         (3.18)           Other (Past Service cost)         -         -           Benefits paid         (4.38)         (21.17)           Closing defined benefit obligation         219.62         196.86           (ii) Change in Fair Value of Assets           Opening fair value of plan assets         95.72         98.65           Adjustment to Opening fair value of plan assets         -         (4.88)           Amount recognised in profit and loss         Interest income         6.55         5.81           Amount recognised in other comprehensive income         Actuarial gain / (loss)         0.83         0.77           Return on Plan Assets, Excluding Interest Income         0.83         0.77           Other (transfer in fund)         -         -         -           Contributions by employer         22.80         16.54           Benefits paid         (4.38)         (21.17)           Closing fair value of plan assets         121.52         95.72           (iii) Plan assets comprise the following         Unqoute		Current service cost	25.49	19.61
Actuarial loss / (gain) arising from:         19.32         -           Financial assumptions         (35.75)         3.95           Experience adjustment         5.93         (3.18)           Other (Past Service cost)         -         -           Benefits paid         (4.38)         (21.17)           Closing defined benefit obligation         219.62         196.86           (ii) Change in Fair Value of Assets           Opening fair value of plan assets         95.72         98.65           Adjustment to Opening fair value of plan assets         -         (4.88)           Amount recognised in profit and loss         -         (4.88)           Interest income         6.55         5.81           Actuarial gain / (loss)         -         -           Return on Plan Assets, Excluding Interest Income         0.83         0.77           Other(transfer in fund)         -         -           Contributions by employer         22.80         16.54           Benefits paid         (4.38)         (21.17)           Closing fair value of plan assets         121.52         95.72           (iii)         Plan assets comprise the following         Unqouted         Unqouted           Insurance fund (100%)         121.52<		Interest cost	12.14	11.22
Demographic assumptions   19.32   7-		Amount recognised in other comprehensive income		
Financial assumptions         (35.75)         3.95           Experience adjustment         5.93         (3.18)           Other (Past Service cost)         -         -           Benefits paid         (4.38)         (21.17)           Closing defined benefit obligation         219.62         196.86           (ii) Change in Fair Value of Assets         -         (95.72         98.65           Adjustment to Opening fair value of plan assets         -         (4.88)           Amount recognised in profit and loss         -         (4.88)           Interest income         6.55         5.81           Amount recognised in other comprehensive income         -         -         -           Actuarial gain / (loss)         -         -         -         -         -           Return on Plan Assets, Excluding Interest Income         0.83         0.77         - <th></th> <th>Actuarial loss / (gain) arising from:</th> <th></th> <th></th>		Actuarial loss / (gain) arising from:		
Experience adjustment		Demographic assumptions	19.32	-
Other (Past Service cost)         - <th></th> <th>Financial assumptions</th> <th>(35.75)</th> <th>3.95</th>		Financial assumptions	(35.75)	3.95
Renefits paid   (4.38)   (21.17)   Closing defined benefit obligation   219.62   196.86		Experience adjustment	5.93	(3.18)
Closing defined benefit obligation         219.62         196.86           (ii) Change in Fair Value of Assets         95.72         98.65           Opening fair value of plan assets         95.72         98.65           Adjustment to Opening fair value of plan assets         - (4.88)           Amount recognised in profit and loss         - (4.88)           Interest income         6.55         5.81           Amount recognised in other comprehensive income         - (5.55)         5.81           Amount recognised in other comprehensive income         - (5.55)         5.81           Amount recognised in other comprehensive income         - (5.55)         5.81           Amount recognised in other comprehensive income         - (5.55)         5.81           Amount recognised in other comprehensive income         - (5.55)         5.81           Amount recognised in other comprehensive income         - (5.55)         5.81           Amount recognised in other comprehensive income         - (5.55)         5.81           Amount recognised in other comprehensive income         - (5.55)         5.81           Amount recognised in other comprehensive income         - (5.55)         5.81           Actuarial gain / (loss)         - (6.55)         - (5.50)           Contributions by employer         22.80 <td< th=""><th></th><th>Other (Past Service cost)</th><th>-</th><th>-</th></td<>		Other (Past Service cost)	-	-
(ii) Change in Fair Value of Assets         95.72         98.65           Opening fair value of plan assets         95.72         98.65           Adjustment to Opening fair value of plan assets         - (4.88)           Amount recognised in profit and loss         Interest income         6.55         5.81           Amount recognised in other comprehensive income         Actuarial gain / (loss)         8         2           Return on Plan Assets, Excluding Interest Income         0.83         0.77         0.77         0.77         0.83         0.77         0.77         0.83         0.77         0.77         0.83         0.77         0.77         0.83         0.77         0.		Benefits paid	(4.38)	(21.17)
Opening fair value of plan assets         95.72         98.65           Adjustment to Opening fair value of plan assets         -         (4.88)           Amount recognised in profit and loss         Interest income         6.55         5.81           Amount recognised in other comprehensive income         Actuarial gain / (loss)         -         -           Return on Plan Assets, Excluding Interest Income         0.83         0.77           Other(transfer in fund)         -         -           Contributions by employer         22.80         16.54           Benefits paid         (4.38)         (21.17)           Closing fair value of plan assets         121.52         95.72           (iii) Plan assets comprise the following         Unqouted         Unqouted           Insurance fund (100%)         121.52         95.72           (iv) Principal actuarial assumptions used         %         %           Discount rate         7.36         6.33           Employee Attrition Rate [Past Service (PS)]:         5.00         15.00		Closing defined benefit obligation	219.62	196.86
Opening fair value of plan assets         95.72         98.65           Adjustment to Opening fair value of plan assets         -         (4.88)           Amount recognised in profit and loss         Interest income         6.55         5.81           Amount recognised in other comprehensive income         Actuarial gain / (loss)         -         -           Return on Plan Assets, Excluding Interest Income         0.83         0.77           Other(transfer in fund)         -         -           Contributions by employer         22.80         16.54           Benefits paid         (4.38)         (21.17)           Closing fair value of plan assets         121.52         95.72           (iii) Plan assets comprise the following         Unqouted         Unqouted           Insurance fund (100%)         121.52         95.72           (iv) Principal actuarial assumptions used         %         %           Discount rate         7.36         6.33           Employee Attrition Rate [Past Service (PS)]:         5.00         15.00				
Adjustment to Opening fair value of plan assets	(ii)	_		
Amount recognised in profit and loss         6.55         5.81           Interest income         6.55         5.81           Amount recognised in other comprehensive income         4.25         5.81           Actuarial gain / (loss)         7         7           Return on Plan Assets, Excluding Interest Income         0.83         0.77           Other(transfer in fund)         -         -           Contributions by employer         22.80         16.54           Benefits paid         (4.38)         (21.17)           Closing fair value of plan assets         121.52         95.72           (iii) Plan assets comprise the following         Unqouted         Unqouted           Insurance fund (100%)         121.52         95.72           (iv) Principal actuarial assumptions used         %         %           Discount rate         7.36         6.33           Employee Attrition Rate [Past Service (PS)]:         0 to 5         5.00         15.00			95.72	98.65
Interest income         6.55         5.81           Amount recognised in other comprehensive income           Actuarial gain / (loss)           Return on Plan Assets, Excluding Interest Income         0.83         0.77           Other(transfer in fund)         -         -           Contributions by employer         22.80         16.54           Benefits paid         (4.38)         (21.17)           Closing fair value of plan assets         121.52         95.72           (iii) Plan assets comprise the following           Unqouted Insurance fund (100%)         121.52         95.72           (iv) Principal actuarial assumptions used         %         %           Discount rate         7.36         6.33           Employee Attrition Rate [Past Service (PS)]:         5.00         15.00			-	(4.88)
Amount recognised in other comprehensive income         Actuarial gain / (loss)         Return on Plan Assets, Excluding Interest Income       0.83       0.77         Other(transfer in fund)       -       -         Contributions by employer       22.80       16.54         Benefits paid       (4.38)       (21.17)         Closing fair value of plan assets       121.52       95.72         (iii) Plan assets comprise the following         Unqouted       Unqouted         Insurance fund (100%)       121.52       95.72         (iv) Principal actuarial assumptions used       %       %         Discount rate       7.36       6.33         Employee Attrition Rate [Past Service (PS)]:       5.00       15.00				
Actuarial gain / (loss)       Return on Plan Assets, Excluding Interest Income       0.83       0.77         Other(transfer in fund)       -       -         Contributions by employer       22.80       16.54         Benefits paid       (4.38)       (21.17)         Closing fair value of plan assets       121.52       95.72         (iii) Plan assets comprise the following       Unqouted       Unqouted         Insurance fund (100%)       121.52       95.72         (iv) Principal actuarial assumptions used       %       %         Discount rate       7.36       6.33         Employee Attrition Rate [Past Service (PS)]:       5.00       15.00			6.55	5.81
Return on Plan Assets, Excluding Interest Income         0.83         0.77           Other(transfer in fund)         -         -           Contributions by employer         22.80         16.54           Benefits paid         (4.38)         (21.17)           Closing fair value of plan assets         121.52         95.72           (iii) Plan assets comprise the following         Unqouted         Unqouted           Insurance fund (100%)         121.52         95.72           (iv) Principal actuarial assumptions used         %         %           Discount rate         7.36         6.33           Employee Attrition Rate [Past Service (PS)]:         5.00         15.00				
Other(transfer in fund)         -         -           Contributions by employer         22.80         16.54           Benefits paid         (4.38)         (21.17)           Closing fair value of plan assets         121.52         95.72           (iii) Plan assets comprise the following         Unqouted         Unqouted           Insurance fund (100%)         121.52         95.72           (iv) Principal actuarial assumptions used         %         %           Discount rate         7.36         6.33           Employee Attrition Rate [Past Service (PS)]:         5.00         15.00				
Contributions by employer         22.80         16.54           Benefits paid         (4.38)         (21.17)           Closing fair value of plan assets         121.52         95.72           (iii) Plan assets comprise the following         Unqouted Unqouted Unqouted Insurance fund (100%)         121.52         95.72           (iv) Principal actuarial assumptions used Discount rate         %         %           Employee Attrition Rate [Past Service (PS)]:         7.36         6.33           Employee Attrition Rate [Past Service (PS)]:         5.00         15.00		· · · · · · · · · · · · · · · · · · ·	0.83	0.77
Benefits paid         (4.38)         (21.17)           Closing fair value of plan assets         121.52         95.72           (iii) Plan assets comprise the following           Unqouted         Unqouted           Insurance fund (100%)         121.52         95.72           (iv) Principal actuarial assumptions used         %         %           Discount rate         7.36         6.33           Employee Attrition Rate [Past Service (PS)]:         5.00         15.00		· · · · · · · · · · · · · · · · · · ·	•	<u>-</u>
Closing fair value of plan assets 95.72  (iii) Plan assets comprise the following  Unqouted Unqouted Insurance fund (100%)  (iv) Principal actuarial assumptions used % % % Discount rate 7.36 6.33 Employee Attrition Rate [Past Service (PS)]: 0 to 5 5.00 15.00				
(iii) Plan assets comprise the following  Unqouted Unqouted Insurance fund (100%)  (iv) Principal actuarial assumptions used % % % Discount rate 7.36 6.33 Employee Attrition Rate [Past Service (PS)]: 0 to 5 5.00 15.00				
(iv) Principal actuarial assumptions used Discount rate Employee Attrition Rate [Past Service (PS)]: 0 to 5  Unqouted Unqouted 95.72  % % 6.33  5.00  121.52  95.72  % 5.00		Closing fair value of plan assets	121.52	95.72
(iv) Principal actuarial assumptions used Discount rate Employee Attrition Rate [Past Service (PS)]: 0 to 5  Unqouted Unqouted 95.72  % % 6.33  5.00  121.52  95.72  % 5.00				
(iv)       Principal actuarial assumptions used       %       %         Discount rate       7.36       6.33         Employee Attrition Rate [Past Service (PS)]:       5.00       15.00	(111)	Plan assets comprise the following	Hamadad	Unacotod
(iv) Principal actuarial assumptions used % % Discount rate 7.36 6.33 Employee Attrition Rate [Past Service (PS)]: 0 to 5 5.00 15.00		In		
Discount rate 7.36 6.33 Employee Attrition Rate [Past Service (PS)]: 0 to 5 5.00 15.00		Insurance fund (100%)	121.52	95.72
Discount rate 7.36 6.33 Employee Attrition Rate [Past Service (PS)]: 0 to 5 5.00 15.00	(iv)	Principal actuarial assumptions used	%	%
Employee Attrition Rate [Past Service (PS)]: 0 to 5 5.00 15.00	()			
0 to 5 5.00 15.00				
			5.00	15.00
			5.00	10.00

		(₹ in Lakhs )
Particulars	As at 31 March 2022	As at 31 March 2021
	Gratuity	Gratuity
	(Funded plan)	(Funded plan)
10 to 19	-	5.00
19 to 51	-	5.00
Future Salary growth rate	10.00	10.00
(v) Amount recognised in the Balance Sheet		
Present value of obligations as at year end	219.62	196.86
Fair value of plan assets as at year end	121.52	95.72
Net (asset) / liability recognised as at year end	98.10	101.14
Recognised under:		
Short term provisions	0.86	5.16
Long term provisions	97.24	95.98
	98.10	101.14

#### (vi) Sensitivity analysis

Reasonably possible changes at the reporting date to one of the relevant actuarial assumptions, holding other assumptions constant, would have affected the defined benefit obligation by the amounts shown below.

				(R in Lakhs)
Particulars	As at 31st Ma	arch, 2022	As at 31st Ma	rch, 2021
	Increase	Decrease	Increase	Decrease
Discount rate (1% movement) - Gratuity	(191.10)	254.22	(178.30)	218.69
Future salary growth (1% movement) -	250.05	(193.83)	215.01	(180.98)
Gratuity				

The above sensitivity analyses have been calculated to show the movement in defined benefit obligation in isolation and assuming there are no other changes in market conditions at the reporting date. In practice, generally it does not occur. When we change one variable, it affects to others. In calculating the sensitivity, project unit credit method at the end of the reporting period has been applied.

#### (vii) Expected future cash flows

(₹ in Lakhs)

Particulars	Less than a year	Between 1-2 years	Between 2-5 years	Over 5 years	Total
As at 31st March, 2022					
Defined benefit obligations (Gratuity)	2.09	2.17	26.66	60.00	90.92

Particulars	Less than a	Between 1-2	Between 2-5	Over 5 years	Total
	year	years	years		
As at 31st March, 2021					
Defined benefit	10.04	9.96	40.94	82.46	143.41
obligations (Gratuity)					

#### Other long-term employee benefits:

Compensated absences are payable to employees at the rate of daily basic salary and other components for each day of accumulated leave partially at the year end and partially on death or on resignation or upon retirement. The charge towards compensated absences for the year ended 31<sup>st</sup> March, 2022 based on actuarial valuation using the projected accrued benefit method is Rs. 56.85 lakhs (31<sup>st</sup> March 2021 : Rs. 55.27 lakhs).

#### **NOTE NO.43**

#### Capital WIP Ageing Schedule:

Particulars	As at 31st March, 2022							
	Less then 6 Months	6 months - 1 Year	1-2 Years	2-3 Years	More Than 3 Years	Total		
(i) Undisputed Trade Receivables - Consider Good	13,570.05	0.78	-	-	-	13,570.83		
(ii) Undisputed Trade Receivables - Which have Significant Increase In Credit Risk	-	-	-		19.98	19.98		
(iii) Undisputed Trade Receivables - Credit Impaired	-	-	-	'	-	-		
(iv) disputed Trade Receivables - Consider Good	-	-	-	-	-			
(v) disputed Trade Receivables - Which have Significant Increase In Credit Risk		-	-	_	-	-		
(vi) disputed Trade Receivables - Credit Impaired	-	-	-	-	-	-		
Total Debtors	13,570.05	0.78	-	-	19.98	13,590.81		
Less: Provision for Doubtful Debts					(19.98)	(19.98)		
Net Debtors	13,570.05	0.78	-	-	-	13,570.83		

Particulars	As at 31st March, 2021						
	Less then 6		1-2 Years	2-3 Years	More Than	Total	
	Months	1 Year			3 Years		
(i) Undisputed Trade Receivables - Consider Good	10,670.86	1.61	-	1	13.61	10,686.08	
(ii) Undisputed Trade Receivables - Which have Significant Increase In Credit Risk	•	•	-	-	25.09	25.09	
(iii) Undisputed Trade Receivables - Credit Impaired	1	1	1	1	-	-	
(iv) disputed Trade Receivables - Consider Good	1	1	1	1	-	-	
(v) disputed Trade Receivables - Which have Significant Increase In Credit Risk	1	1	•	'	-	-	
(vi) disputed Trade Receivables - Credit Impaired	-	-	-	-	-	-	
Total Debtors	10,670.86	1.61	-	-	38.71	10,711.17	
Less: Provision for Doubtful Debts					(25.09)	(25.09)	
Net Debtors	10,670.86	1.61	-	-	13.61	10,686.08	

#### **NOTE NO.45**

#### Trade Payable Ageing Schedule:

Particulars		As at 31st March, 2022						
	Less then one year	1-2 Years	2-3 Years	More Than 3 Years	Total			
(i) MSME	14.92	-	-	-	14.92			
(ii) Others	12,131.69	7.12	2.79	0.89	12,142.50			
(iii) Disputed dues -MSME	-	-	-	-	-			
(iv) Disputed dues- Others	-	-	-	-	-			
Total	12,146.62	7.12	2.79	0.89	12,157.42			

Particulars		As at 31st March, 2021						
	Less then one year	1-2 Years	2-3 Years	More Than 3 Years	Total			
(i) MSME	55.47	-	-	-	55.47			
(ii) Others	11,870.22	61.09	7.27	7.53	11,946.12			
(iii) Disputed dues -MSME	-	-	-	-	-			
(iv) Disputed dues- Others	-	-	-	-	•			
Total	11,925.69	61.09	7.27	7.53	12,001.59			

#### **NOTE NO.46**

#### **Contingent Liabilities and Commitments**

			(₹ in Lakhs)
	Particulars	Year ended 31 <sup>st</sup> March 2022	Year ended 31 <sup>st</sup> March 2021
(i)	Contingent Liabilities		
a)	Guarantees given by the Company's bankers on behalf of the Company for the Company	25.00	25.00
b)	other money for which the Company is contigently liable:		
	(1) Letter of Credit outstanding	3,212.43	2,259.02
	(2) Sales Tax (See Note 46.1)	27.03	27.03
	(3) Income Tax	27.78	27.78
		3,292.24	2,338.83
(ii)	Commitments		
a)	Estimated amount of contracts remaining to be executed on capital account and not provided for	-	-
b)	Other commitments (see Note 46.3)	-	-
		-	-
		3,292.24	2,338.83

- 46.1 The figure of Rs. 27.03 lakhs is as per the orders dated April 10, 2003 of the Assistant Commissioner of Sales Tax (Appeals), Thane. Thereafter, the Company had preferred an appeal before the Maharashtra Sales Tax Tribunal, which has passed its orders on August 27, 2009. However, the Company has not yet received the revised assessment orders giving effect to the above referred Tribunal orders. The Company has filed a Writ Petition before the Honourable High Court of Bombay contesting the Tribunal order.
- 46.2 The figure of Rs. 27.78 lakhs is as per the orders dated March 31, 2021 of Assessing Officer, National e- Assessment Centre, Delhi for Assessment year 2018-19. The Company had preferred an appeal before the Commissioner of Incometax (Appeals).
- 46.3 The Company has imported certain raw materials and chemicals under the Advance Authorisation/License scheme without payment of duty subject to fulfilment of specified export obligations. However, the Company has yet to fulfil certain portion of these export obligations within the stipulated validity period. On a forward basis, the Company's management is confident of fulfilling these export obligations within the stipulated validity period and hence, no provision for the duty payable, in case the export obligation is not fulfilled, has been made in the accounts.

#### **NOTE NO.47**

#### **Payment to Auditors**

(₹ in Lakhs)

Particulars	Year ended 31 <sup>st</sup> March 2022	Year ended 31 <sup>st</sup> March 2021
Statutory Auditors		
- Audit Fees	6.50	6.50
- For Quarterly-Limited Review/Audit	0.50	0.50
- For Other services - Certification, etc.	0.18	0.25
Total	7.18	7.25

#### **NOTE NO.48**

#### **Expenditure on In-house research and Development facility**

(₹ in Lakhs)

Particulars	Year ended 31st March 2022	Year ended 31st March 2021
Research and Development Cost/Expenditure		
- Revenue	301.73	311.21
- Capital	1.54	2.41
Total of Research and Development Cost/Expenditure	303.26	313.62

During the financial year 2012-2013, the Company had set up an in-house Research and Development facility at A-514, TTC Industrial Area, Mahape, Navi Mumbai 400701. This facility has commenced research and development work on May 1, 2012. The facility has been recognised by the Department of Scientific and Industrial Research, Ministry of Science and Technology, Government of India vide its letter dated December 31, 2012 upto December 31, 2015 and vide its letter dated April 1, 2015 upto March 31, 2018 and vide its letter dated April 10, 2018 upto March 31, 2021 and vide its letter dated July 14, 2021 upto March 31, 2024.



#### **NOTE NO.49**

Nature of Security in respect of Short Term secured Loan

(₹ in Lakhs)

Particulars	As at 31 <sup>st</sup> March, 2022	As at 31st March, 2021
Buyers Credit (In Foreign Currency)	311.10	
Export Packing Credit (In INR)	-	1,359.77
(Secured by way of hypothecation of Inventories, Receivables, other current		

(Secured by way of hypothecation of Inventories, Receivables , other current assets and on all the present and future movable Plant and Machinery of the Company .)

#### **NOTE NO.50**

#### CORPORATE SOCIAL RESPONSIBILITY (CSR) ACTIVITY:

(₹ in Lakhs)

Particulars	Y	ear ended	Year ended
	31st	March 2022	31st March 2021
Total Expenditure towards CSR activity		55.53	90.09
Amount required to be spent u/s 135 of Compaines Act 2013		55.48	49.66
Excess/(Shortfall) at the end of the year		0.05	40.43
Total of Previous years shortfall		-	-
Reason for shortfall		NA	NA
Nature of CSR Activities :	i) Eradicating Hunger		
	ii) Ani	mal Welfare	
	· /	moting Educati	on
		oviding Medical	
Details of related party transactions :	Donation paid to SK Trust, a related party		
	in rela	tion to CSR exp	penditure.
Where a provision is made with respect to a liability incurred by entering into a		NA	NA
contractual obligation, the movements in the provision during the year should			
be shown separately.			

In terms of Amendment to Companies (Corporate Social Responsibility Policy) Amendment Rules,2021 (the CSR Rules 2021) effective from 22<sup>nd</sup> January ,2021, if a company fails to spend prescribed CSR amount during the year and such unspent amount pertains to any ongoing project, the company shall transfer the unspent amount to special bank account to be opened by the company in that behalf for the financial year in any scheduled bank to be called the Unspent Corporate Social Responsibility Account within a period of 30 days from the end of the relevant financial year. The Company have spent all unspent CSR amount of all the earlier years during the financial year 2021-22 and the Company does not have any unspent CSR amount as on 31<sup>st</sup> March, 2022

#### **NOTE NO.51**

#### **OTHER STATUTORY INFORMATION:**

- (i) The Company does not have any Benami property, where any proceeding has been initiated or pending against the Company for holding any Benami property.
- (ii) The Company does not have any charges or satisfaction which is yet to be registered with ROC beyond the statutory period.
- (iii) The Company has not traded or invested in Crypto currency or Virtual Currency during the financial year.

- (iv) The Company has not been declared wilful defaulter by any bank or financial institution or government or any government authority.
- (v) The Company has not advanced or loaned or invested funds to any other person(s) or entity(ies), including foreign entities (Intermediaries) with the understanding that the Intermediary shall:
  - (a) directly or indirectly lend or invest in other persons or entities identified in any manner whatsoever by or on behalf of the company (Ultimate Beneficiaries) or
  - (b) provide any guarantee, security or the like to or on behalf of the Ultimate Beneficiaries.
- (vi) The Company has not received any fund from any person(s) or entity(ies), including foreign entities (Funding Party) with the understanding (whether recorded in writing or otherwise) that the Company shall:
  - (a) directly or indirectly lend or invest in other persons or entities identified in any manner whatsoever by or on behalf of the Funding Party (Ultimate Beneficiaries) or
  - (b) provide any guarantee, security or the like on behalf of the Ultimate Beneficiaries.
- (vii) The Company does not have any such transaction which is not recorded in the books of accounts that has been surrendered or disclosed as income during the year in the tax assessments under the Income Tax Act, 1961 (such as, search or survey or any other relevant provisions of the Income Tax Act, 1961.
- (viii) The Company has not granted Loans or Advances in the nature of loans to promoters, directors, KMPs and the related parties.
- (ix) The title deeds of all the immovable properties, (other than immovable properties where the Company is the lessee and the lease agreements are duly executed in favour of the Company) disclosed in the financial statements included in property, plant and equipment and capital work-in progress are held in the name of the Company as at the balance sheet date.
- (x) The Company does not have any transactions with companies which are struck off.

#### **NOTE NO.52**

#### **KEY RATIOS:**

Sr No.	Particulars	Numerator	Denominator	Year ended 31 <sup>st</sup> March 2022	Year ended 31 <sup>st</sup> March 2021	Variance (%)	Remarks for variance more than 25%
1	Current Ratio (In times)	Current Assets	Current Liabilities	1.98	1.70	15.93%	
2	Debt-Equity Ratio (In times)	Total Debt	Shareholder's Equity	0.01	0.07	-79.60%	Due to repayment of debt during FY 2021-22.
3	Debt Service Coverage Ratio (In times)	Earnings available for debt service	Debt Service	2.92	1.36	113.65%	Due to repayment of debt during FY 2021- 22.
4	Return on Equity (ROE) (%)	Net Profits after taxes	Average Shareholder's Equity	15.11%	16.12%	-6.23%	

Sr No.	Particulars	Numerator	Denominator	Year ended 31 <sup>st</sup> March 2022	Year ended 31 <sup>st</sup> March 2021	Variance (%)	Remarks for variance more than 25%
5	Inventory Turnover (In times)	Cost of goods sold	Average Inventories	4.98	4.93	1.01%	
6	Trade receivables Turnover (In times)	Net Sales	Average Trade Receivables	4.00	4.55	-11.98%	
7	Trade Payables Turnover Ratio (In times)	Total Purchases	Average Trade Payables	3.43	3.58	-4.19%	
8	Net capital turnover ratio (In times)	Net Sales	Working Capital	3.80	4.35	-12.62%	
9	Net profit ratio (%)	Net Profit	Net Sales	6.29%	6.65%	-5.42%	
10	Return on capital employed (ROCE) (%)	Earning before interest and taxes	Capital Employed	18.58%	19.54%	-4.89%	
11	Return on investment (%)	Income generated from investments	Average Investments	10.08%	17.35%	-41.90%	Due to higher Rol earned during F.Y.20-21 on account of recovery in equity mutual fund investments

#### **NOTE NO.53**

#### **EVENTS AFTER THE REPORTING PERIOD**

The Board of Directors have recommended a final dividend of Rs. 1.75 (35%) per equity share of Rs..5/-each.

#### **NOTE NO.54**

Previous year's figures have been regrouped/reclassified wherever necessary to correspond with the current year's classification/disclosure.

As per our report of even date attached

For JAYANTILAL THAKKAR & CO.

Chartered Accountants

(Firm Reg. No. 104133W)

**VIRAL A. MERCHANT** 

Partner

Membership No: 116279

Mumbai: 14th May, 2022

For ANUH PHARMA LTD.

RITESH SHAH VIVEK SHAH JASVANTLAL SHAH

(DIN: 02496729) (DIN: 02878724) (DIN: 00372600)

DARSHAN RAMPARIYA BHARAT GANGANI

Chief Financial Officer Company Secretary

Mumbai: 14<sup>th</sup> May, 2022


## LIST OF API'S MANUFACTURED BY ANUH PHARMA LTD.

MACROLIDES	HIGHER MACROLIDES		CORTICOSTEROIDS	
· Erythromycin 11, 12 Carbonate	· Azithromycin  CEP APPLIED		· Beclomethasone Dipropionate	· Dexamethasone Sodium Phosphate
• Erythromycin Base  EU GMP AVAILABLE	INTERMEDIATES		· Betamethasone Acetate	· Mometasone Fuorate
CEP AVAILABLE	· Erythromycin Oxime Base	-	· Betamethasone Dipropionate	· Prednisolone Acetate
· Erythromycin Estolate COFEPRIS CERTIFIED	<ul> <li>Iminoether (Int. of Azithromycin)</li> <li>Silylester (Int. of Clarithromycin)</li> </ul>		· Betamethasone Sodium Phosphate	· Prednisolone Sodium Phosphate
· Erythromycin Propionate	·		· Betamethasone Valerate	· Triamcinolone Base
· Erythromycin Ethyl Succinate	ANTI TB		· Clobetasone Butyrate	· Triamcinolone Acetonide
EU GMP AVAILABLE  CEP AVAILABLE	· Pyrazinamide		· Clobetasol Propionate	· Methyl Prednisolone
· Erythromycin Phosphate	EU GMP AVAILABLE  CEP AVAILABLE		· Deflazacort	
· Erythromycin Stearate	WHO PREQUALIFIED		· Dexamethasone Acetate	
COFEPRIS CERTIFIED  UK MHRA REGISTERED	· Isoniazid  WHO PQ APPLIED		PRODUCTS UNDE	R DEVELOPMENT
ANTI MALARIAL	ANTI BACTERIAL		ANTI PSYCHOTIC	ANTIBIOTIC
· Sulfadoxine	· Chloramphenicol	•	· Aripiprazole	· Sulfadiazine
WHO PREQUALIFIED  EU GMP AVAILABLE	COFEPRIS CERTIFIED		ANTIHISTAMINE	ANTI DIABETIC
Pyrimethamine     WHO PREQUALIFIED	· Chloramphenicol Palmitate COFEPRIS CERTIFIED		· Fexofenadine HCl · Phenylephrine HCl	· Sitagliptin · Vildagliptin
EU GMP AVAILABLE	ANTI GOUT		RHEUMATOID ARTHRITIS	ANTIFUNGAL
• Ambroxol HCl	· Allopurinol  ANTI ASTHMATICS		· Sulfasalazine	· CLOTRIMAZOLE
CEP AVAILABLE	· Acebrophylline		ANTI INFLAMATORY	
QUINOLONES	ANTI DIABETIC		· Theophylline · Caffine	
· Moxifloxacin HCl	· Gliclazide		· Doxofylline	
		_		
NOTES:			NOTES:	
		-		


# 1. Confirmation of WHO for Pyrimethamine (Non - Micronised)



# 2. Confirmation of WHO for Pyrimethamine (Micronised)



## 3. CEP of Ambroxol Hcl



## 4. CEP of Erythromycin



## 5. CEP of Pyrazinamide




## 6. CEP of Erythromycin Ethyl Succinate



#### 7. EIR - USFDA



## 8. WHO Pre-qualification



#### 9. EU GMP Certificate



Certificado Nº / Certificate No: ES/125/19

#### CERTIFICADO DE CUMPLIMIENTO DE NCF<sup>1,2</sup> CERTIFICATE OF GMP COMPLIANCE OF A MANUFACTURER

Emitido en virtud de una inspección según articulo 111(5) de la Directiva 2001/83/CE . / Issued following an inspection in accordance with article 111(5) of Directive 2001/83/EC.

La autoridad competente de España certifica lo *The competent authority of Spain confirms the following:* siguiente:

El flabricante ANUH PHARMA LTD en su planta ubicada en E-173 & E 174 M.I.D.C. Traquer District Thane, Bolasr, 40 | 506 Mahamathra India es un fathicante de sustancias activas inspeccionado de acuerdo con: artículo 111() de la Directiva 2018/803CE morporada en la siguiente legislación nacional: artículo 48, Real Decreto Legislativo 12015, de 24 de julio.

Real Decreto Legislativo 112015, de 24 de julio.

En base a la información obtenida en las visitas de inspección a este laborizante, la última de ellas resilizada inspección a este laborizante, la última de ellas resilizada inspección el este laborizante, la última de ellas resilizada inspección el este de formas de Correcta Enbicación para sustancias activas establecidos en artículo 47 de la Directiva 2010/83/EC.

Este certificado refleja la situación de la planta de fabricación en la fecha en que se efectúa la inspección antes ciada, y no puede considerance que acredite al cumplimento si han transcurión más de tres años desde esa fecha de inspección. Sin embargo, este período de validor podrá verse reducido o ampliado mediante el evalidor podrá verse reducido o ampliado mediante el emplio de la harmanienta de antialis de riesgos y su inclusión en el correspondiente campo de Restricciones y Actaraciones.

Este certificado es válido sólo cuando se presente con todas las páginas y las Partes 1 y 2.

This certificate is valid only when presented with all pages and both Parts 1 and 2.

La autenticidad de este certificado puede ser verificada en EudraGMP. Si no aperiera, por favor contacte con autoridad emisorra.

Protes di la trans. 1990/2019
Pulse comprete la subdicidad del documento en la sede de la AESPO hipochiada samps galto as

CORREDO ELECTRONICO

Página 1 de 4

C/CAMBETTO 1

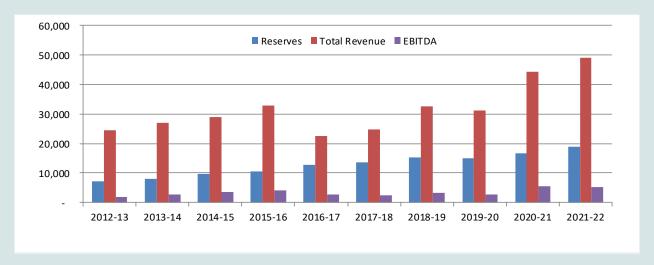
28022 MADRID Tel.: (+34) 91.822.52.01 Fax: (+34) 91.822.52.43

#### 10.GMP Certificate



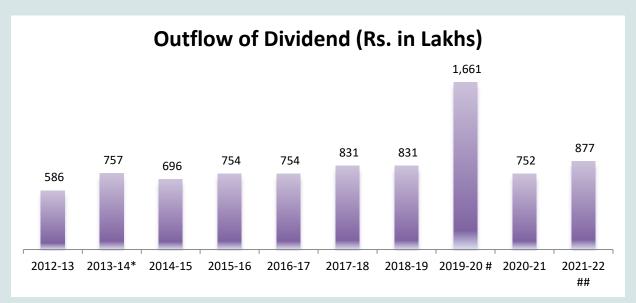
## **Financial Journey So far**

(₹ in Lakhs)



### **Outflow of Dividend**

(₹ in Lakhs)



<sup>\*</sup> Including special interim dividend of ₹ 1.25 per share declared on February 14, 2014 on the occasion of completion of 25 years of commnecement of production activities.

# This includes Final dividend of FY 2018-19 of ₹ 831 Lakhs and Interim dividend of FY 2019-20 of ₹ 831 lakhs.

## The Board of Directors recommended final Dividend of Rs. 1.75/- per share i.e. 35% for the FY 2021-22 subject to the approval of shareholders.

# Journey So Far...

Year	Achievements			
1989	Started manufacturing Erythromycin salts with capacity of 150 MTPA, followed by doubling the capacity to 300 MTPA in 1995.			
2002	Received WHO-GMP for its facilities.			
2006	Doubled the capacity by acquiring new plot of 1800 SQMT to expand the output capacity 600 MTPA.			
2010	COS, EU/GMP approval for Erythromycin, Erythromycin ethyl succinate and Pyrazinamide.			
2012	Acquired R&D assets of Invent Pharma- a Spanish Company and got DSIR approval.			
2013	COS, EU/GMP renewal for Pyrazinamide .			
2014	Received approval from COFEPRIS, Mexico for marketing its Erythromycin estolate, Erythromycin stearate and Erythromycin ethyl succinate.			
2015	COS renewal for Erythromycin, Erythromycin ethyl succinate and pyrazinamide.			
2015	DMF approval received for sulphadoxine (Anti malarial) for Europe for veterinary use.			
2015	Received approval from COFEPRIS, Mexico for marketing its Chloramphenicol and Chloramphenicol palmitate.			
2015	DMF approval received from WHO Geneva pre qualification authorities for sulphadoxine for human use.			
2017	Restoration of COS for Erythromycin, Erythromycin ethyl succinate and pyrazinamide.			
2017	Restoration of WHO Geneva pre qualification authorities for sulphadoxine and pyrazinamide.			
2017	Written confirmation for sales to EU received from CDSCO (Govt. of India).			
2017	DMF approval received from UK MHRA for Erythromycin Stearate.			
2018	Received certificate of GMP (WHO GMP) from FDA Maharashtra.			
2019	Received EDQM attestation of Inspection for Erythromycin Ethyl Succinate.			
2019	Received approval from WHO- Geneva Pre qualification for Pyrazinamide and sulphadoxine.			
2019	Enhanced the capacity by acquiring new plot of 7800 SQMT to expand the output capacity by 600 MTPA.			
2019	USFDA inspection passed successfully with zero 483 observation.			
2020	Received CEP from EDQM for Ambroxol HCL (expectorant cum mucolytic agent) during January, 2020.			
2021	Applied for European Directorate for Quality Medicine (EDQM) for application of CEP for Azithromycin (Higher macrolides)			
2021	Applied for WHO – Geneva Pre qualification for Isoniazid (Anti TB)			
2021	Applied for European Directorate for Quality Medicine (EDQM) for application of CEP for Gliclazide (Anti Diabetic)			

# For Serving Society For Better Tomorrow



**Donated to Mauli Shikshan Prasarak Mandal** for promoting Education

### **Donated to Palghar Dahanu Taluka Sport Association-Chair and Dustbin**





Avantika Das

Gender Type of Cancer

Name of the Hospital Duration of Treatmen Prognosis

Total Management of Cancer since 1969

red Office: Dr. Vithaldas Parmar Medical & Research Centre, 6, Sumer Kendra, Behind M. Shivram Seth Amrutwar Road, Worli, Mumbai - 400 018 • Tel: 2494 0091 / 2494 0011

**Donated to Cancer Patients Aid Association** 

Acute Lymphoblastic Leukemia
CTC-PHO Hospital

3 years Very Good



Donated to Jain Women **Organisation** through S K trust for **Bio Toilets** Construction at Palghar School





**Donated to Swajan Foundation for Dialysis patients** 



Donated to Vivekananda Rock Memorial & Vivekananda Kendra for Promoting Education & Cultural events

#### **REGISTERED OFFICE:**

CIN: L24230MH1960PLC011586

3-A, Shivsagar Estate, North Wing, Dr. Annie Besant Road, Worli, Mumbai 400 018

Tel: 022 6622 7575 | Fax: 022 6622 7600

Email: anuh@sk1932.com | Web: www.anuhpharma.com

#### **MANUFACTURING UNIT:**

E 17/3, 17/4, E-18. MIDC, Boisar, Tarapur, Taluka Palghar, Thane 401 506. Tel: 02525 605361

#### R&D:

A-514, TTC Industrial Area, MIDC, Mahape, Navi Mumbai 400 701 Tel: 022 4119 3333 | Fax: 022 4119 3300 | Email: research@anuhpharma.com

